

Credit Card Transaction Report

Revenue

57M

Total Interest

8M

Amount

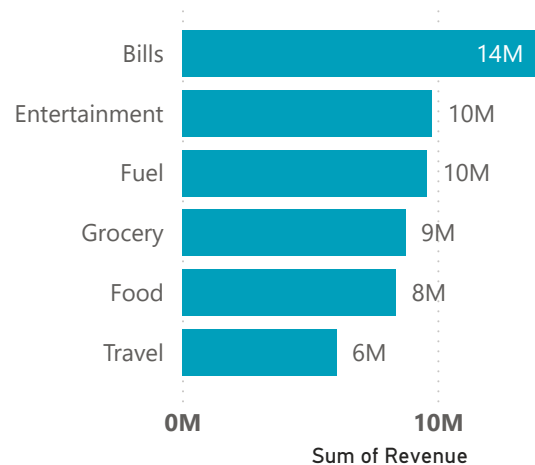
46M

Count

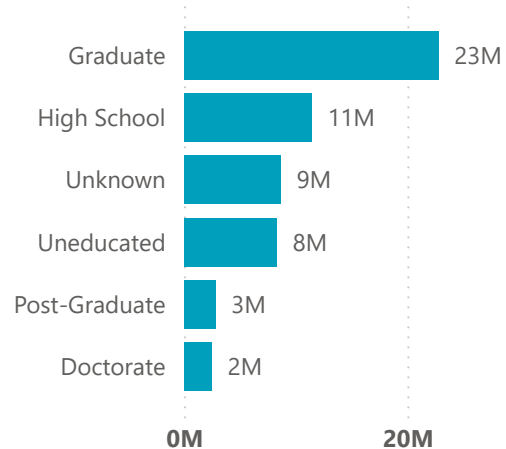
667K

card_category	Sum of Revenue	Sum of total_trans_amt	Sum of interest_earned
Blue	4,71,88,611.62	37840749	6614173
Silver	56,59,108.98	4647596	821923
Gold	25,33,682.16	2091362	384755
Platinum	11,35,608.05	953314	161629
Total	5,65,17,010.81	45533021	7982480

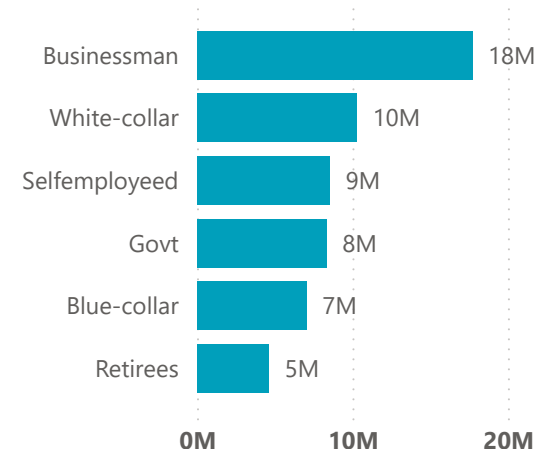
Sum of Revenue by exp_type



Sum of Revenue by education_level



Sum of Revenue by customer_job



week_start_date

All

F

M

low

medium

High

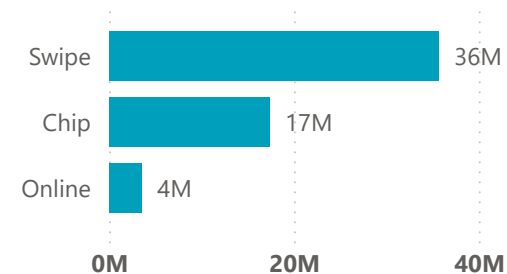
Gold

Silver

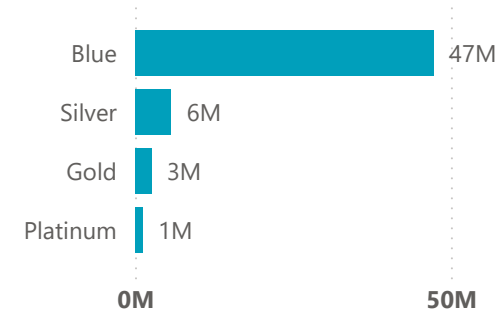
Blue

Platinum

Sum of Revenue by use_chip



Sum of Revenue by card_category



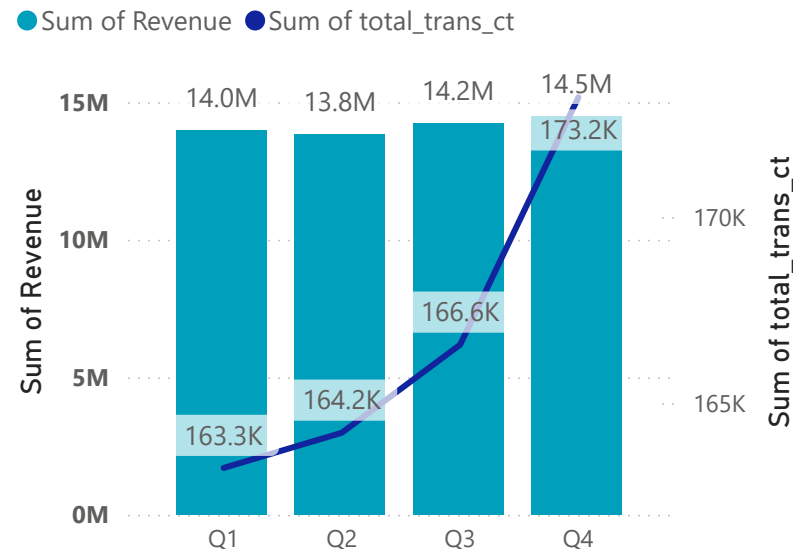
Q4

Q3

Q2

Q1

Sum of Revenue and Sum of total_trans_ct by qtr



Credit Card Customer Report

Revenue

57M

Total Interest

8M

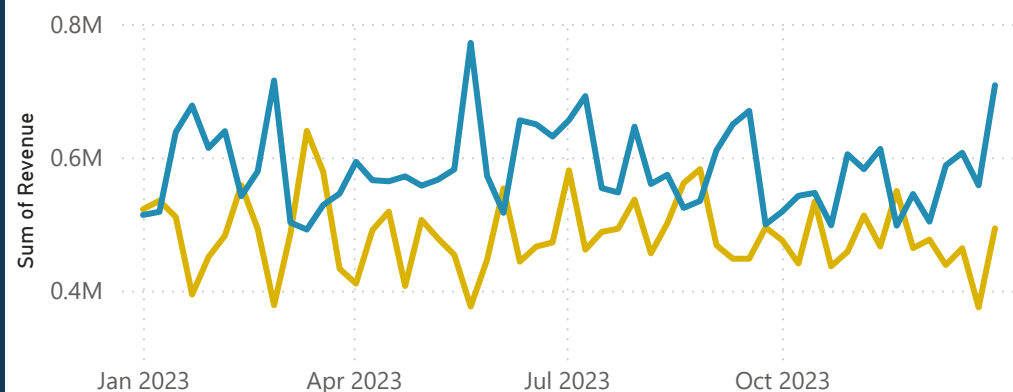
Income

588M

CSS

3.19

Sum of Revenue by week



Q4

Q3

Q2

Q1

week_start_date

All

M

30.93M

F

25.59M

low

medium

High

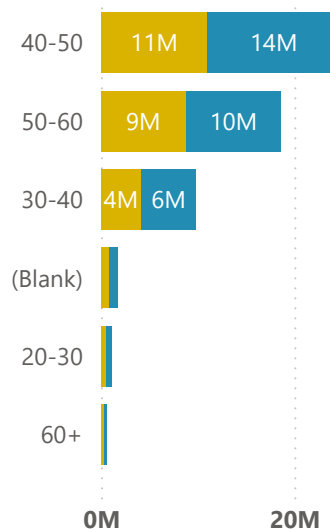
Gold

Silver

Blue

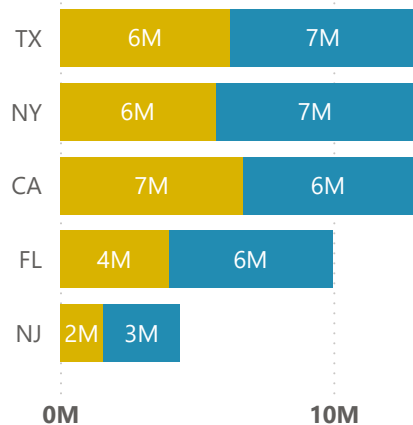
Platinum

Revenue by AgeGroup

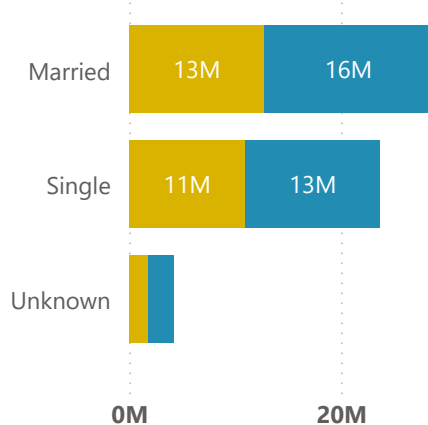


customer_job	Sum of Revenue	Sum of interest_earned	Sum of income
Blue-collar	70,40,606.42	967751	73516911
Businessman	1,76,97,472.01	2584604	190350431
Govt	83,35,533.84	1182231	90834727
Retirees	46,17,448.22	641692	49619308
Selfemployeed	85,42,826.40	1141510	77659931
White-collar	1,02,83,123.92	1464691	105618475
Total	5,65,17,010.81	7982480	587599783

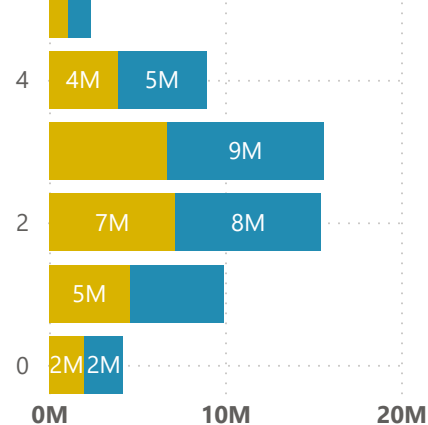
Top 5 states



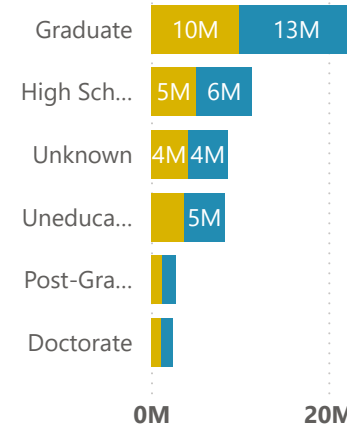
Revenue by Marital status



Revenue by Dependent



Revenue by Education



Sum of Revenue by IncomeGroup and gender

