

**Question:** Design a webpage for pizza ordering system using PHP.  
Insert, update, delete and display the order details from database.

### Project Description and Functionality:

This is a project which depicts Pizza Land, an online Pizza ordering Website.

This Website Contains 5 Pages, each of which performs the following functions:

- **Home**

- The Homepage contains the basic information and Contact details of Pizza Land.
- It explains and motivates the user to use this online Ordering Service.

- **Menu**

- The Menu contains all the details about Pizzas and Side dishes provided by Pizza Land.

- **New Order**

- The New Order page contains the steps to Order a Pizza and provides an HTML form to fill all the Information.
- This form uses the POST method to transfer the entered data to the server.
- This form performs two actions:
  - To Calculate Total Order Amount: It performs this by Refreshing the page and running the PHP code present in it.
  - To Place Order: It performs this by implementing Order Confirmation.php, i.e. when the user clicks on Place Order button (This Second Submit button is implemented with the help of formaction attribute).
- This page also provides the information about where to View, Update or Cancel the Order.

- **View Order**

- The View Order page contains the steps to View and Update an Order and provides two respective HTML forms to fill all the Information.
- This forms also use the POST method to transfer the entered data to the server.
- This page performs two actions:
  - To View Order: It performs this by implementing View.php.
  - To Update Order: It performs this by implementing Update.php.

- **Cancel Order**

- The Cancel Order page contains the steps to Cancel an Order and provides an HTML form to fill all the Information.
- This form also uses the POST method to transfer the entered data to the server.

- It performs the Cancel Order operation by implementing Delete.php.
- This Website contains a Menu to Navigate through all the different pages.
- **Note:** This Website is optimized for 4:3 Aspect Ratio.

## Project Material:

- This is a link to the Source folder for the whole Project, including HTML and PHP files, Images and SQL.
  - <https://drive.google.com/drive/folders/1DEg7yziLhtTC3MHSjN1E4knJDcDecMLb?usp=sharing>
- This is a link to a Working Video Demo of the Website.
  - <https://drive.google.com/file/d/1jdaO5NO5e-KDXLxbE96PzX4e5AGimC23/view?usp=sharing>

## Implementation (Codes):

- All the Codes here are formatted with the help of Source – Code formatting Tool.
- Kindly refer to the Source folder for inconsistent indentation present below.

## Home Page:

### Code:

```
<!doctype html>
<html>
  <head>
    <title>Pizza Land</title>
    <link rel="stylesheet" href="stylesheet.css">
    <style>
      .split {
        margin-top: 450px;
        width: 39%;
        position: fixed;
        top: 0;
        padding: 20px;
      }
      .right {
        right: 0;
        margin-right: 10px;
        position: absolute;
        border-style: none;
      }
    </style>
  </head>
  <body>
    <section class="heading">
      <h1>PIZZA LAND</h1>
    </section>
    <div class="menu">
```

```

<ul>
    <li><a href="Home.html">Home</a> </li>
    <li><a href="Menu.html">Menu</a> </li>
    <li><a href="New Order.php">New Order</a> </li>
    <li><a href="View Order.php">View Order</a> </li>
    <li><a href="Delete order.php">Cancel Order</a> </li>
</ul>
</div>
<br>
<hr style="border: outset">
<br>
 
<section style="padding: 10px">
    <p class="Contentheading" style="color: rgba(255,206,0,1.00) ; background-color:
rgba(62,62,62,1.00)" > Welcome to Pizza Land.<br>
        Your destination for all things related delicious Pizzas and much more. </p>
    <br>
    <p class="Contentheading">In the Land of Pizzas</p>
    <br>
    <p>Here at Pizza Land, we serve from, The most Authentic Italian savouries to
        Desi Indian Tadkas. With our own twists. <br>
        <br>
        All the recipies here are Meticulously crafted by a bunch of our Foodie Experts, who study
        Pizza as carefully as Scientists study a Black Hole. With Hundreds of Taste Testers (intended Tounge Twister), to
        make sure you enjoy every Bite of our heavenly Pizza. </p>
    <br>
    <p class="Contentheading">Why choose us ?</p>
    <br>
    <ul class="Contentlist" style="margin-left: 20px;">
        <li>We are Foodies just as you and live for the Love of Food.</li>
        <li>We are available 24/7 for Delivery.</li>
        <li>We prepare our own Dough daily.</li>
        <li>All the materials that we use are changed Daily to keep our Pizzas Fresh.</li>
        <li>We accept Bulk orders and Offer favourable Discounts.</li>
    </ul>
    <br>
    <p>Also, as we are starting a new Journey in Online Ordering Services. We have a <u>special
offer</u>: The First 200 customers who will Order our Pizzas online, will receive a bottle of Oregano and Pizza Sauce
each that we use here in Pizza Land on our Pizzas. </p>
    <br>
    <p class="Contentheading">Contact us</p>
    <br>
    <p>Have any feedback or queries?<br>
        We'd love to hear from you. Write to us at <u>foodiecare@pizzaland.com</u> <br>
        <br>
        <u>Our Customer Care Number</u>: 1800-208-1234 <br>
        <br>
        <u>Outlet Address</u>: <br>
        Pizza Land, Green View Heights,<br>
        Ground Floor, Kora Kendra,<br>
        Mumbai - 400103, Maharashtra.<br>
        <br>

```

View our Food Menu by Clicking <a href="Menu.html">here</a> or click on the Menu button in the Menu present above.<br>

<br>

Start Ordering by Clicking <a href="New Order.php">here</a> or click on New Order in the Menu present above. </p>

</section>

<div class="split right">

<div class="centered"> <img src= "pizza store.jpg" height="290px" width="395px" alt="Pizza Outlet"> <br>

<br>



<br>

<br>

<img src= "pizza in oven.jpg" height="250px" width="395px" alt="Pizzas in Oven"> <br>

<br>

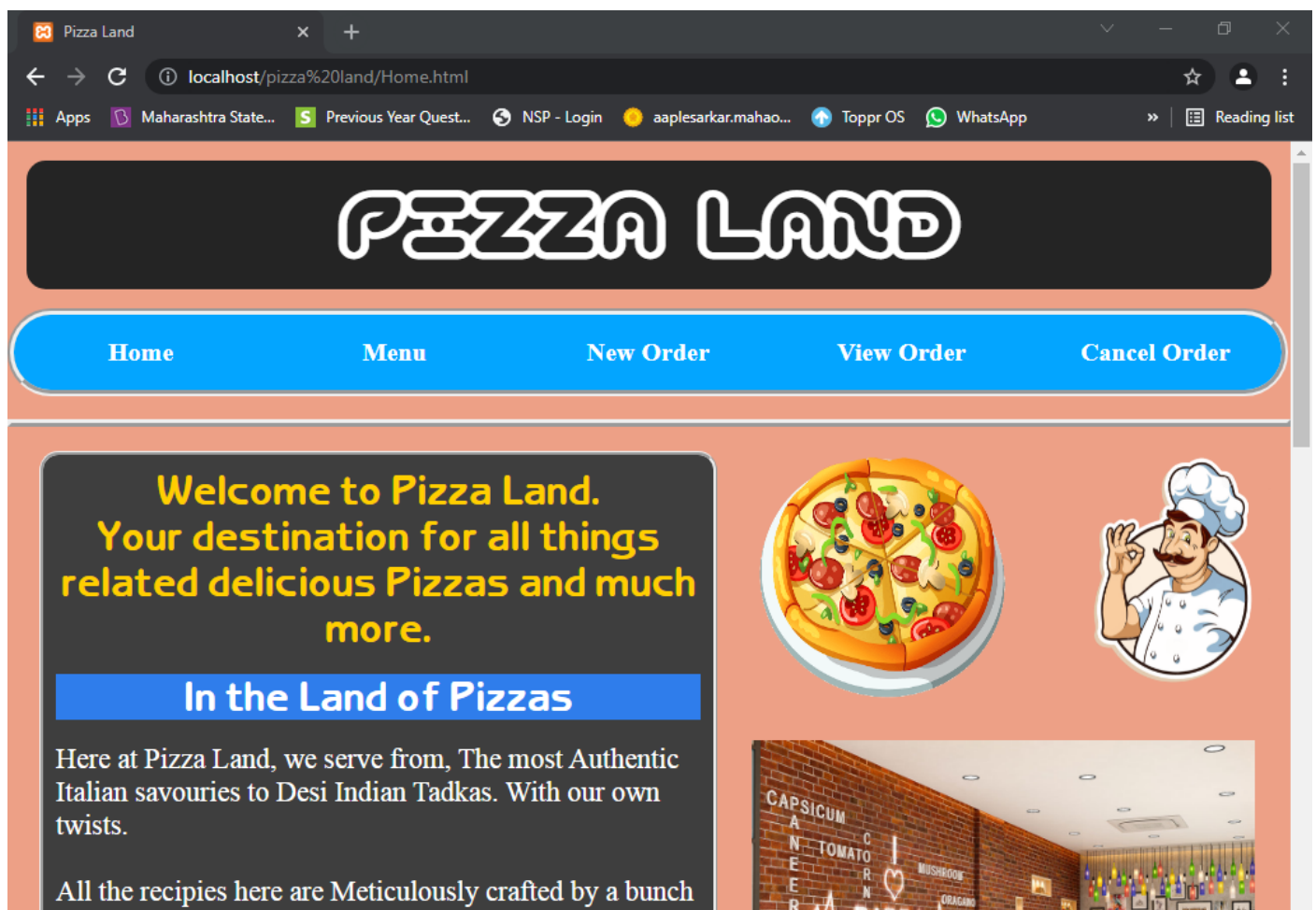
 </div>

</div>

</body>

</html>

## Output:



of our Foodie Experts, who study Pizza as carefully as Scientists study a Black Hole. With Hundreds of Taste Testers (intended Tounge Twister), to make sure you enjoy every Bite of our heavenly Pizza.

### Why choose us ?

- We are Foodies just as you and live for the Love of Food.
- We are available 24/7 for Delivery.
- We prepare our own Dough daily.
- All the materials that we use are changed Daily to keep our Pizzas Fresh.
- We accept Bulk orders and Offer favourable Discounts.

Also, as we are starting a new Journey in Online Ordering Services. We have a special offer: The First 200 customers who will Order our Pizzas online, will receive a bottle of Oregano and Pizza Sauce each that we use here in Pizza Land on our Pizzas.

### Contact us

Have any feedback or queries?  
We'd love to hear from you. Write to us at [foodiecare@pizzaland.com](mailto:foodiecare@pizzaland.com)

Our Customer Care Number: 1800-208-1234

Outlet Address:

Pizza Land, Green View Heights,  
Ground Floor, Kora Kendra,  
Mumbai - 400103, Maharashtra.

View our Food Menu by Clicking [here](#) or click on the Menu button in the Menu present above.

Start Ordering by Clicking [here](#) or click on New Order in the Menu present above.



## Menu Page:

### Code:

```
<!doctype html>
<!doctype html>
<html>
  <head>
    <title>Pizza Land</title>
    <link rel="stylesheet" href="stylesheet.css">
  </head>
  <body>
    <section class="heading">
      <h1>PIZZA LAND</h1>
```

```

</section>
<div class="menu">
  <ul>
    <li><a href="Home.html">Home</a> </li>
    <li><a href="Menu.html">Menu</a> </li>
    <li><a href="New Order.php">New Order</a> </li>
    <li><a href="View Order.php">View Order</a> </li>
    <li><a href="Delete order.php">Cancel Order</a> </li>
  </ul>
</div>
<br>
<hr style="border: outset">
<br>
<div class="main">
  <div class="centered">
    <p class = "Contentheading">Pizzas</p>
    <br>
    <table>
      <tr>
        <td> <br>
        <h3 class="Menu_Headings">Margherita</h3>
        <br>
        <p class="Menu_paragraphs">A hugely popular margherita, with a deliciously tangy
single cheese topping</p></td>
        <td> <br>
        <h3 class="Menu_Headings">Farm House</h3>
        <br>
        <p class="Menu_paragraphs">A pizza that goes ballistic on veggies! Check out this
overload of crisp capsicum and fresh tomatoes</p></td>
        <td> <br>
        <h3 class="Menu_Headings">Peppy Paneer</h3>
        <br>
        <p class="Menu_paragraphs">Chunky paneer with crisp capsicum and spicy red
pepper - quite a mouthful!</p></td>
        <td> <br>
        <h3 class="Menu_Headings">Mexican Wave</h3>
        <br>
        <p class="Menu_paragraphs">A pizza loaded with onions, capsicum, tomatoes and
jalapeno with a sprinkling of exotic Mexican herbs.</p></td>
        <td> <br>
        <h3 class="Menu_Headings">Deluxe Veggie</h3>
        <br>
        <p class="Menu_paragraphs">The onions, the capsicum, with paneer and golden
corn to top it all.</p></td>
      </tr>
      <tr>
        <td> <br>

```



```

<h3 class="Menu_Headings">Veg Extravaganza</h3>
<br>
<p class="Menu_paragraphs">A pizza that staggers an overload of corn, olives,
onions, capsicum, tomatoes and jalapeno.</p></td>
<td> <br>
<h3 class="Menu_Headings">CHEESE N CORN</h3>
<br>
<p class="Menu_paragraphs">Cheese | Golden Corn</p></td>
<td> <br>
<h3 class="Menu_Headings">Veggie Paradise</h3>
<br>
<p class="Menu_paragraphs">Goldern Corn, Black Olives, Capsicum and Red
Paprika</p></td>
<td> <br>
<h3 class="Menu_Headings">FRESH VEGGIE</h3>
<br>
<p class="Menu_paragraphs">Onion | Capsicum</p></td>
<td> <br>
<h3 class="Menu_Headings">Tandoori Paneer</h3>
<br>
<p class="Menu_paragraphs">It is spicy. It is oh-so-Indian. Tandoori paneer with
capsicum | red paprika | mint mayo</p></td>
</tr>
</table>
<br>
<p class = "Contentheading">Sides</p>
<br>
<table>
<tr>
<td> <br>
<h3 class="Menu_Headings">Garlic Bread Stix</h3>
<br>
<p class="Menu_paragraphs">Freshly Baked Buttery Garlic Bread Sticks</p></td>
<td> <br>
<h3 class="Menu_Headings">Cheesy Momos</h3>
<br>
<p class="Menu_paragraphs">Paneer and Veg momos baked in spicy Schezwan
sauce</p></td>
<td> <br>
<h3 class="Menu_Headings">Jalapeno Poppers</h3>
<br>
<p class="Menu_paragraphs">Jalapeno Poppers with Goopy white Sauce</p></td>
<td> <br>
<h3 class="Menu_Headings">Choco Lava Cake</h3>
<br>

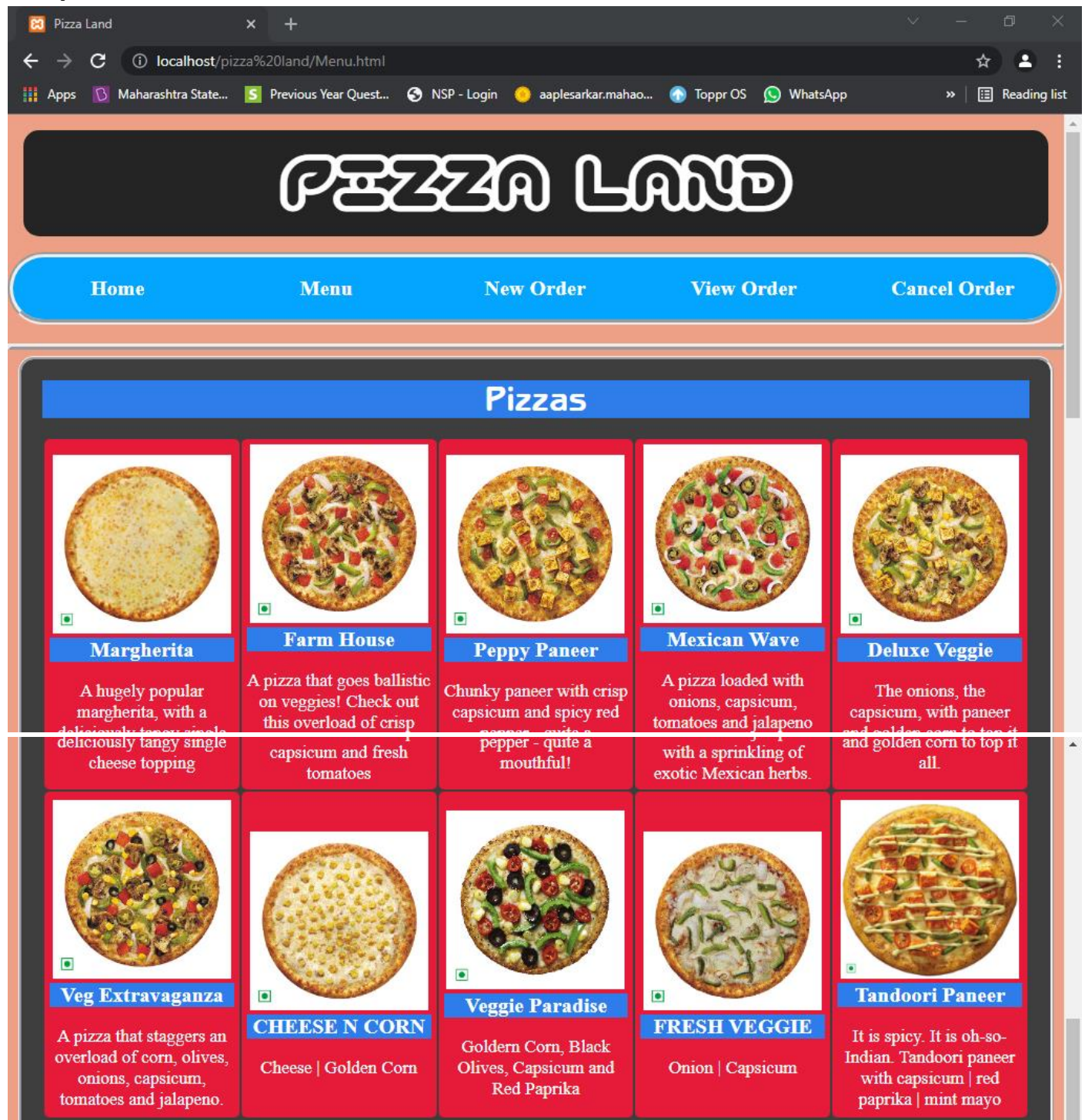
```

```

        <p class="Menu_paragraphs">Choco Delight with a Chocolate Volcano
Centre</p></td>
        <td> <br>
        <h3 class="Menu_Headings">Texas Garlic Dip</h3>
        <br>
        <p class="Menu_paragraphs">American texas fresh Garlic dip</p></td>
    </tr>
</table>
</div>
</div>
</body>
</html>

```

## Output:





## Sides



**Garlic Bread Stix**

Freshly Baked Buttery  
Garlic Bread Sticks



**Cheesy Momos**

Paneer and Veg momos  
baked in spicy  
Schezwan sauce



**Jalapeno Poppers**

Jalapeno Poppers with  
Goopy white Sauce



**Choco Lava Cake**

Choco Delight with a  
Chocolate Volcano  
Centre



**Texas Garlic Dip**

American texas fresh  
Garlic dip

## New Order:

### Code:

```
<!doctype html>
<html>
<head>
    <title>Pizza Land</title>
    <link rel="stylesheet" href="stylesheet.css">
</head>

<body>
    <section class="heading">
        <h1>PIZZA LAND</h1>
    </section>
    <div class="menu">
        <ul>
            <li><a href="Home.html">Home</a>
            </li>
            <li><a href="Menu.html">Menu</a>
            </li>
            <li><a href="New Order.php">New Order</a>
            </li>
            <li><a href="View Order.php">View Order</a>
            </li>
            <li><a href="Delete order.php">Cancel Order</a>
            </li>
        </ul>
    </div>
    <br>
    <hr style="border: outset">
    <br>
    <div class="main">
        <div class="centered">
            <p class="Contentheading">Place an Order</p>
            <br>
            <p>
```

Kindly input all the information and Click on <u>Calculate total</u>, to know the Total price of your Order.<br><br> Then return back, and Click on <u>Place Order</u> to confirm your Order.

</p>

<br>

<hr><br>

<form method="post">

<table align="center">

<tr class="form\_table">

<th>Name: </th>

<td class="form\_table"><input name="name" size="20">

</td>

</tr>

<tr class="form\_table">

<th>Phone Number: </th>

<td class="form\_table"><input name="phone" size="20">

</td>

</tr>

<tr class="form\_table">

<th style="font-size: 25px"><u>Address</u>:</th>

</tr>

<tr class="form\_table">

<th>First Line: </th>

<td class="form\_table"><input name="L1" size="30">

</td>

</tr>

<tr class="form\_table">

<th>Second Line:</th>

<td class="form\_table"><input name="L2" size="30">

</td>

</tr>

<tr class="form\_table">

<th>Landmark: </th>

<td class="form\_table"><input name="Landmark" size="20">

</td>

</tr>

<tr class="form\_table">

<th>Pin Code: </th>

<td class="form\_table"><input name="code" size="12">

</td>

</tr>

<tr class="form\_table">

<th><u>Select a Pizza:</u>

</th>

<td class="form\_table">

<select name="Pizza" id="Pizza">

```
Rs.100</option>
Rs.200</option>
Rs.200</option>
Rs.250</option>
Rs.150</option>
Extravaganza | Rs.200</option>
Rs.150</option>
Rs.300</option>
Rs.250</option>
| Rs.300</option>

</select>
</td>
</tr>

<tr class="form_table">
  <th><u>Select Size:</u>
  </th>
  <td class="form_table">
    <select name="Size" id="Size">
      <option value="">Choose a Size</option>
      <option value="Small">Small</option>
      <option value="Medium">Medium (Double
      <option value="Large">Large (Triple price)</option>
    </select>
  </td>
</tr>

<tr class="form_table">
  <th><u>Select any of the Sides:</u>
  </th>
  <td class="form_table">
    <select name="Side" id="Side">
      <option value="">Choose a Side Dish</option>
      <option value="None">None | Rs. 0</option>
      <option value="Garlic Bread Stix">Garlic Bread Stix |
      <option value="Cheesy Momos">Cheesy Momos |
      <option value="Jalapeno Poppers">Jalapeno
```

```

Rs. 50</option>
| Rs. 80</option>
<option value="Texas Garlic Dip">Texas Garlic Dip |
<option value="Choco Lava Cake">Choco Lava Cake
</select>
</td>
</tr>
<tr class="form_table">
<th>Type any of your special requirements in this box :</th>
<td class="form_table"><textarea rows="4" cols="25"
maxlength="100" name="extra"> </textarea>
</td>
</tr>
<tr class="form_table">
<th>Payment Method:</th>
<td class="form_table">
<input type="radio" value="UPI" id="UPI"
name="Payment">
<label for="UPI">UPI</label><br>
<input type="radio" value="Net Banking" id="Net Banking"
name="Payment">
<label for="Net Banking">Net Banking</label><br>
<input type="radio" value="Debit/Credit Card" id="Card"
name="Payment">
<label for="Card">Debit/Credit Card</label><br>
<input type="radio" value="Cash on Delivery" id="COD"
name="Payment">
<label for="COD">Cash on Delivery</label><br>
</td>
</tr>
<tr align="center">
<th class="form_table">
<input type="reset" value="Clear">
</th>
<td class="form_table">
<input type="Submit" value="Calculate Total"
name="Calculate Total">
<input type="Submit" value="Place Order" name="Place
order" formaction="Order confirmation.php">
</td>
</tr>
</table>
</form>
<br><br>
<p class="Contentheading">Order Summary</p>
<br>
<?php
$servername = "localhost";

```

```

$username = "root";
$password = "DHRUV_2002";
$dbname = "pizza_land";

$conn = mysqli_connect( $servername, $username, $password, $dbname );

if ( !$conn ) {
    die( "Connection failed: " . mysqli_connect_error() );
}

$pizza = $_POST[ 'Pizza' ];
$size = $_POST[ 'Size' ];
$side = $_POST[ 'Side' ];
if ( !empty( $pizza ) && !empty( $size ) && !empty( $side ) ) {
    $sql = "SELECT price from pizzas where pizza='$pizza'";
    $result = mysqli_query( $conn, $sql );

    if ( mysqli_query( $conn, $sql ) ) {} else {
        echo "Error: " . $sql . "<br>" . mysqli_error( $conn );
    }

    if ( mysqli_num_rows( $result ) > 0 ) {
        while ( $row = mysqli_fetch_assoc( $result ) ) {
            if ( $size == "Medium" ) {
                $price = 2 * $row[ "price" ];
            } elseif ( $size == "Large" ) {
                $price = 3 * $row[ "price" ];
            } else {
                $price = $row[ "price" ];
            }
        }
    } else {
        echo "0 results";
    }

    $sql = "SELECT price from sides where side='$side'";
    $result = mysqli_query( $conn, $sql );

    if ( mysqli_num_rows( $result ) > 0 ) {
        while ( $row = mysqli_fetch_assoc( $result ) ) {
            $Side_price = $row[ "price" ];
        }
    } else {
        echo "0 results";
    }

    $total_price = $price + $Side_price;
    echo( "<p> <strong>Price of Your Pizza is:</strong> <u>" . $price . "</u></p>" );
    echo( "<p> <strong>Price of Your Side is: <u></strong>" . $Side_price .

"</u></p><br>" );

    echo( "<p> <strong>Total Price of Your Order is:</strong> <u>" . $total_price .

"</u></p>" );

```



```

        mysqli_close( $conn );
    } else {
        echo( "<p>Kindly enter all the values for calculating the Total.</p>" );
    }
?>
<br>
<hr>
<br>
<p>

```

To View or Update your order, kindly Click <a href="View order.php">here</a> or Go to the View Order Page from the Above Menu. &nbsp; &nbsp; &nbsp; &nbsp; <br> To Delete your order click <a href="Delete order.php">here</a> or Go the Delete order page from the Above Menu.

```

</p>

```

```

<br>

```

```

</div>

```

```

</div>

```

```

</body>

```

```

</html>

```

## Output:

**PEZZA LAND**

Home Menu New Order View Order Cancel Order

**Place an Order**

Kindly input all the information and Click on Calculate total, to know the Total price of your Order.  
Then return back, and Click on Place Order to confirm your Order.

Name:

Phone Number:

Address:

First Line:

Second Line:

**P.T.O.**

## Before Entering Any Values:

Landmark:	<input type="text"/>
Pin Code:	<input type="text"/>
Select a Pizza:	<input type="text" value="Choose a Pizza"/>
Select Size:	<input type="text" value="Choose a Size"/>
Select any of the Sides:	<input type="text" value="Choose a Side Dish"/>
Type any of your special requirements in this box :	<input type="text"/>
Payment Method:	<ul style="list-style-type: none"><li><input type="radio"/> UPI</li><li><input type="radio"/> Net Banking</li><li><input type="radio"/> Debit/Credit Card</li><li><input type="radio"/> Cash on Delivery</li></ul>
<input type="button" value="Clear"/>	<input type="button" value="Calculate Total"/> <input type="button" value="Place Order"/>

### Order Summary

Kindly enter all the values for calculating the Total.

## After Entering the Information and clicking on the Calculate Total button:

Select a Pizza:	<input type="text" value="Veggie Paradise   Rs.300"/>
Select Size:	<input type="text" value="Large (Triple price)"/>
Select any of the Sides:	<input type="text" value="Jalapeno Poppers   Rs. 70"/>
Type any of your special requirements in this box :	<input type="text" value="NA"/>
Payment Method:	<ul style="list-style-type: none"><li><input type="radio"/> UPI</li><li><input type="radio"/> Net Banking</li><li><input type="radio"/> Debit/Credit Card</li><li><input checked="" type="radio"/> Cash on Delivery</li></ul>
<input type="button" value="Clear"/>	<input type="button" value="Calculate Total"/> <input type="button" value="Place Order"/>

### Order Summary

Price of Your Pizza is: 900  
Price of Your Side is: 70  
Total Price of Your Order is: 970

To View or Update your order, kindly Click [here](#) or Go to the View Order Page from the Above Menu.

To Delete your order click [here](#) or Go the Delete order page from the Above Menu.

P.T.O.

# Order confirmation.php:

## Code:

```
<?php
```

```
$servername = "localhost";
$username = "root";
$password = "DHRUV_2002";
$dbname = "pizza_land";
```

```
$conn = mysqli_connect( $servername, $username, $password, $dbname );
```

```
if ( !$conn ) {
    die( "Connection failed: " . mysqli_connect_error() );
}
```

```
$pizza = $_POST[ 'Pizza' ];
$size = $_POST[ 'Size' ];
$side = $_POST[ 'Side' ];
$name = $_POST[ 'name' ];
$phone = $_POST[ 'phone' ];
$L1 = $_POST[ 'L1' ];
$L2 = $_POST[ 'L2' ];
$Landmark = $_POST[ 'Landmark' ];
$code = $_POST[ 'code' ];
$extra = $_POST[ 'extra' ];
$payment = $_POST[ 'Payment' ];
```

```
if (!empty($pizza) && !empty($size) && !empty($side) && !empty($name) && !empty($phone) &&
!empty($L1) && !empty($L2) && !empty($Landmark) && !empty($code) && !empty($extra) && !empty($payment))
{
```

```
    $sql = "SELECT price from pizzas where pizza='$pizza'";
    $result = mysqli_query( $conn, $sql );
```

```
    if ( mysqli_query( $conn, $sql ) ) {} else {
        echo "Error: " . $sql . "<br>" . mysqli_error( $conn );
    }
```

```
    if ( mysqli_num_rows( $result ) > 0 ) {
        while ( $row = mysqli_fetch_assoc( $result ) ) {
            if ( $size == "Medium" ) {
                $price = 2 * $row[ "price" ];
            } elseif ( $size == "Large" ) {
                $price = 3 * $row[ "price" ];
            } else {
                $price = $row[ "price" ];
            }
        }
    }
    } else {
        echo "0 results";
    }
```

```

}

$sql = "SELECT price from sides where side='$side'";
$result = mysqli_query( $conn, $sql );

if ( mysqli_num_rows( $result ) > 0 ) {
    while ( $row = mysqli_fetch_assoc( $result ) ) {
        $Side_price = $row[ "price" ];
    }
} else {
    echo "0 results";
}

$total_price = $price + $Side_price;
$sql = "INSERT INTO new_order (customer_name, phone_number, address_l1, address_l2, landmark,
pin_code, pizza, size, side, extra, price)
VALUES ('$name', '$phone', '$L1', '$L2', '$Landmark', '$code', '$pizza', '$size', '$side', '$extra', $total_price)";
if ( mysqli_query( $conn, $sql ) ) {
    echo "<h1>Your Order is placed Successfully using, ". $payment . "</h1>";
} else {
    echo "Error: " . $sql . "<br>" . mysqli_error( $conn );
}
$sql = "SELECT order_id from new_order where customer_name='$name'";
$result = mysqli_query( $conn, $sql );

if ( mysqli_num_rows( $result ) > 0 ) {
    while ( $row = mysqli_fetch_assoc( $result ) ) {
        $Order_id = $row[ "order_id" ];
    }
}
echo "<h1>Your Order id is : " . $Order_id . "</h1><br>
<h1>Kindly note this carefully for future Reference.</h1>";

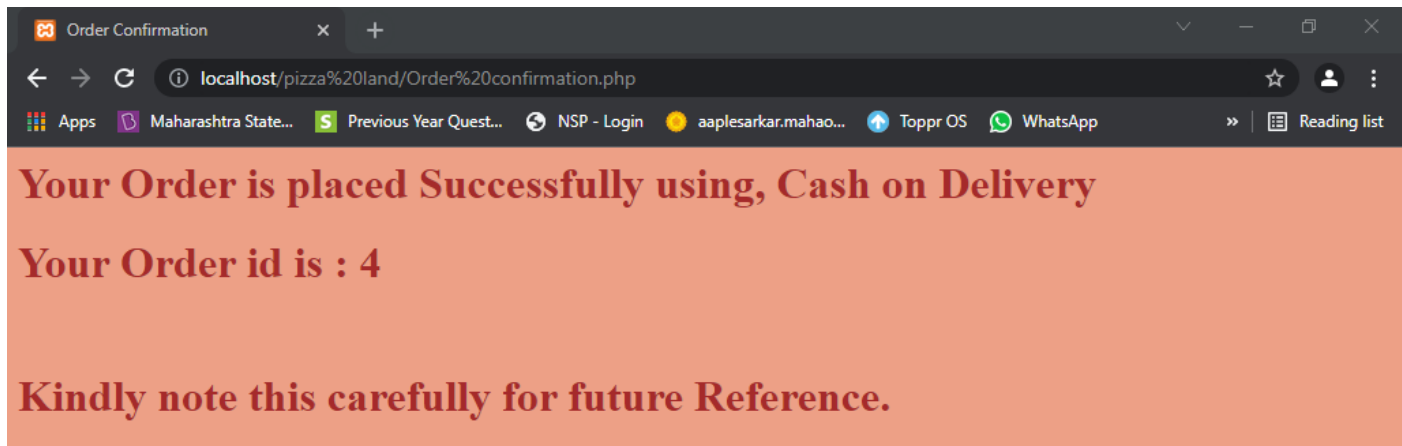
} else {
    echo "<h1>Kindly enter valid values</h1>";
}
mysqli_close( $conn );
?>
<html>
<head>
<title>Order Confirmation</title>
</head>
<body style="background-color: #EDA086; color: brown"></body>
</html>

```

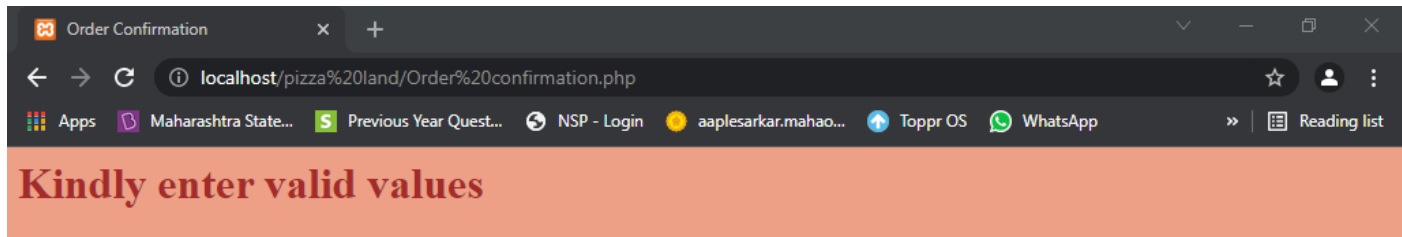
## Output:

If all the information is filled up:

**P.T.O.**



**If there is some incomplete Data:**



**View Order page:**

**Code:**

```
<!doctype html>
<html>
<head>
    <title>Pizza Land</title>
    <link rel="stylesheet" href="stylesheet.css">
</head>

<body>
    <section class="heading">
        <h1>PIZZA LAND</h1>
    </section>
    <div class="menu">
        <ul>
            <li><a href="Home.html">Home</a>
            </li>
            <li><a href="Menu.html">Menu</a>
            </li>
            <li><a href="New Order.php">New Order</a>
            </li>
            <li><a href="View Order.php">View Order</a>
            </li>
            <li><a href="Delete order.php">Cancel Order</a>
            </li>
        </ul>
    </div>
    <br>
    <hr style="border: outset">
    <br>
    <div class="main">
```



```

<div class="centered">
    <p class="Contentheading">View your Order</p>
    <br>
    <p>
        Kindly enter your Name and Order ID, that you have received after placing the
Order.

    </p>
    <br>
    <hr><br>
    <form method="post" action="View.php">
        <table align="center">

            <tr class="form_table">
                <th>Name: </th>
                <td class="form_table"><input name="name" size="20">
                </td>
            </tr>

            <tr class="form_table">
                <th>Order ID: </th>
                <td class="form_table"><input name="order_id" size="20">
                </td>
            </tr>
            <tr align="center">
                <th class="form_table">
                    <input type="reset" value="Clear">
                </th>
                <td class="form_table">
                    <input type="Submit" value="View Details" name="View
Details">
                </td>
            </tr>
        </table>
    </form>
    <br><br>
    <p class="Contentheading">Update Order</p>
    <br>

    <p>
        Kindly enter the Correct Order ID and all the information that you wish to be
Updated.<br><br> Repeat the information that you wish to stay the same.<br><br>
        <u>Note</u>: Kindly update any information, within 15 minutes of your Order time.
Any update request for changes in <u>Food items</u> will not be accepted after prescribed time.
    </p><br>
    <hr><br>
    <form method="post" action="Update.php">
        <table align="center">

            <tr class="form_table">
                <th>Name: </th>
                <td class="form_table"><input name="name" size="20">
                </td>
            </tr>

            <tr class="form_table">

```

```

        <th>Order ID: </th>
        <td class="form_table"><input name="order_id" size="20">
        </td>
    </tr>

    <tr class="form_table">
        <th>Phone Number: </th>
        <td class="form_table"><input name="phone" size="20">
        </td>
    </tr>

    <tr class="form_table">
        <th style="font-size: 25px"><u>Address</u>:</th>
    </tr>

    <tr class="form_table">
        <th>First Line: </th>
        <td class="form_table"><input name="L1" size="30">
        </td>
    </tr>

    <tr class="form_table">
        <th>Second Line:</th>
        <td class="form_table"><input name="L2" size="30">
        </td>
    </tr>

    <tr class="form_table">
        <th>Landmark: </th>
        <td class="form_table"><input name="Landmark" size="20">
        </td>
    </tr>

    <tr class="form_table">
        <th>Pin Code: </th>
        <td class="form_table"><input name="code" size="12">
        </td>
    </tr>

    <tr class="form_table">
        <th><u>Select a Pizza:</u>
        </th>
        <td class="form_table">
            <select name="Pizza" id="Pizza">
                <option value="">Choose a Pizza</option>
                <option value="Margherita">Margherita |
Rs.100</option>
                <option value="Farm House">Farm House |
Rs.200</option>
                <option value="Peppy Paneer">Peppy Paneer |
Rs.200</option>
                <option value="Mexican Wave">Mexican Wave |
Rs.250</option>
            </select>
        </td>
    </tr>

```

```

Rs.150</option>
Extravaganza | Rs.200</option>
Rs.150</option>
Rs.300</option>
Rs.250</option>
| Rs.300</option>

<option value="Deluxe Veggie">Deluxe Veggie |
<option value="Veg Extravaganza">Veg
<option value="CHEESE N CORN">CHEESE N CORN |
<option value="Veggie Paradise">Veggie Paradise |
<option value="FRESH VEGGIE">FRESH VEGGIE |
<option value="Tandoori Paneer">Tandoori Paneer

</select>
</td>
</tr>

<tr class="form_table">
<th><u>Select Size:</u></th>
<td class="form_table">
<select name="Size" id="Size">
<option value="">Choose a Size</option>
<option value="Small">Small</option>
<option value="Medium">Medium (Double
price)</option>
<option value="Large">Large (Triple price)</option>
</select>
</td>
</tr>

<tr class="form_table">
<th><u>Select any of the Sides:</u></th>
<td class="form_table">
<select name="Side" id="Side">
<option value="">Choose a Side Dish</option>
<option value="None">None | Rs. 0</option>
<option value="Garlic Bread Stix">Garlic Bread Stix |
Rs. 50</option>
<option value="Cheesy Momos">Cheesy Momos |
Rs. 80</option>
<option value="Jalapeno Poppers">Jalapeno
Poppers | Rs. 70</option>
<option value="Texas Garlic Dip">Texas Garlic Dip |
Rs. 50</option>
<option value="Choco Lava Cake">Choco Lava Cake
| Rs. 80</option>

</select>
</td>
</tr>

<tr class="form_table">
<th>Type any of your special requirements in this box :</th>

```



# PEZZA LAND

[Home](#)[Menu](#)[New Order](#)[View Order](#)[Cancel Order](#)

## View your Order

Kindly enter your Name and Order ID, that you have received after placing the Order.

Name:

Order ID:

[Clear](#)[View Details](#)

## Update Order

Kindly enter the Correct Order ID and all the information that you wish to be Updated.

Repeat the information that you wish to stay the same.

Note: Kindly update any information, within 15 minutes of your Order time. Any update request for changes in Food items will not be accepted after prescribed time.

Name:

Order ID:

Phone Number:

Address:

First Line:

Second Line:

Landmark:

Pin Code:

Select a Pizza:Select Size:Select any of the Sides:

Type any of your special requirements in this box :

[Clear](#)[Update Order](#)

To Place a New order, kindly Click [here](#) or Go to the New Order Page from the Above Menu.



To Cancel your order click [here](#) or Go to the Cancel order page from the Above Menu.

## View.php:

### Code:

```
<?php
```

```
$servername = "localhost";
$username = "root";
$password = "DHRUV_2002";
$dbname = "pizza_land";

$name = $_POST[ 'name' ];
$order_id = $_POST[ 'order_id' ];
$conn = mysqli_connect( $servername, $username, $password, $dbname );

if ( !$conn ) {
    die( "Connection failed: " . mysqli_connect_error() );
}
if (!empty($name) && !empty($order_id)) {
    $name = $_POST[ 'name' ];
    $order_id = $_POST[ 'order_id' ];
    $sql = "SELECT customer_name, phone_number, address_l1, address_l2, landmark, pin_code, pizza, size,
side, extra, price from new_order where order_id=$order_id AND customer_name='$name'";
    $result = mysqli_query( $conn, $sql );

    if ( mysqli_query( $conn, $sql ) ) {} else {
        echo "Error: " . $sql . "<br>" . mysqli_error( $conn );
    }

    if ( mysqli_num_rows( $result ) > 0 ) {
        while ( $row = mysqli_fetch_assoc( $result ) ) {
            echo "<h1>This is your order.</h1>";

            echo "<table border='1' cellpadding='5'>";
            echo "<tr>";
                echo "<th>Customer Name</th>";
                echo "<th>Phone Number</th>";
                echo "<th>Address Line 1</th>";
                echo "<th>Address Line 2</th>";
                echo "<th>Landmark</th>";
                echo "<th>Pin Code</th>";
                echo "<th>Pizza</th>";
                echo "<th>Size</th>";
                echo "<th>Side</th>";
                echo "<th>Instructions</th>";
                echo "<th>Price Amount</th>";
            echo "</tr>";
            echo "<tr>";
```

```

        echo "<td>" . $row[ "customer_name" ] . "</td>";
        echo "<td>" . $row[ "phone_number" ] . "</td>";
        echo "<td>" . $row[ "address_l1" ] . "</td>";
        echo "<td>" . $row[ "address_l2" ] . "</td>";
        echo "<td>" . $row[ "landmark" ] . "</td>";
        echo "<td>" . $row[ "pin_code" ] . "</td>";
        echo "<td>" . $row[ "pizza" ] . "</td>";
        echo "<td>" . $row[ "size" ] . "</td>";
        echo "<td>" . $row[ "side" ] . "</td>";
        echo "<td>" . $row[ "extra" ] . "</td>";
        echo "<td>" . $row[ "price" ] . "</td>";

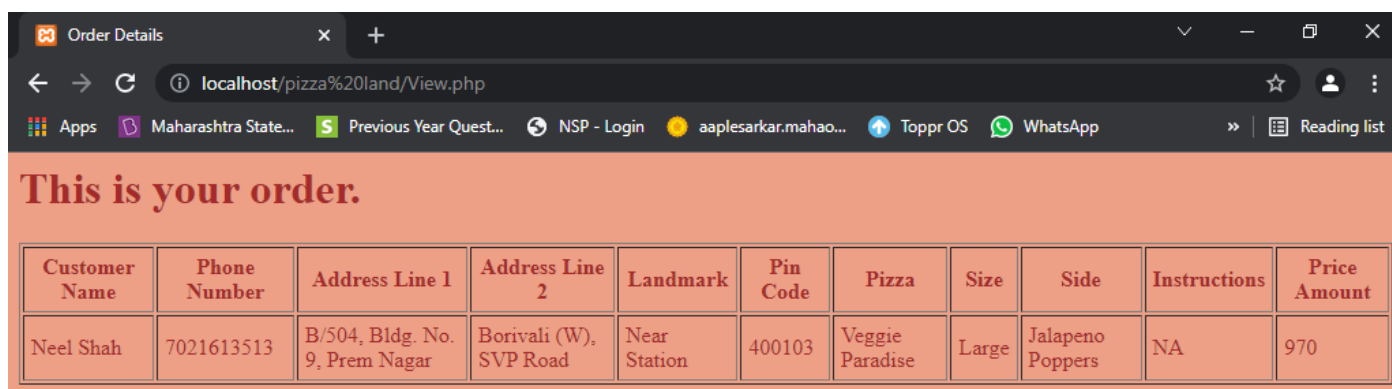
        echo "</tr>";
    echo "</table>";
    }
} else {
    echo "<h1>No order found</h1>";
}

} else {
    echo "<h1>Kindly enter valid values</h1>";
}
mysqli_close( $conn );
?>
<html>
    <head>
        <title>Order Details</title>
    </head>
    <body style="background-color: #EDA086; color: brown"></body>
</html>

```

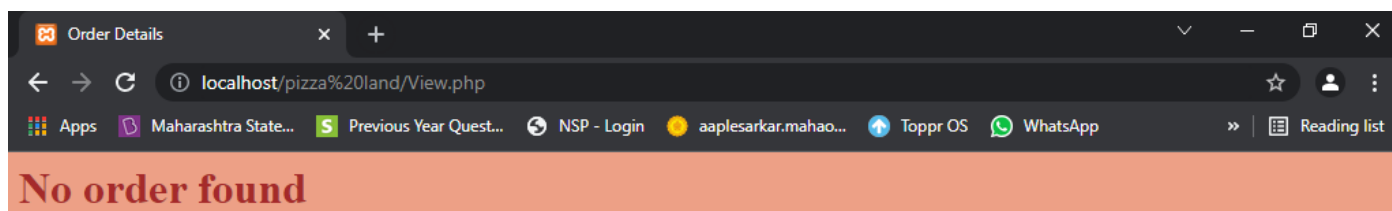
## Output:

If all the information is filled up:



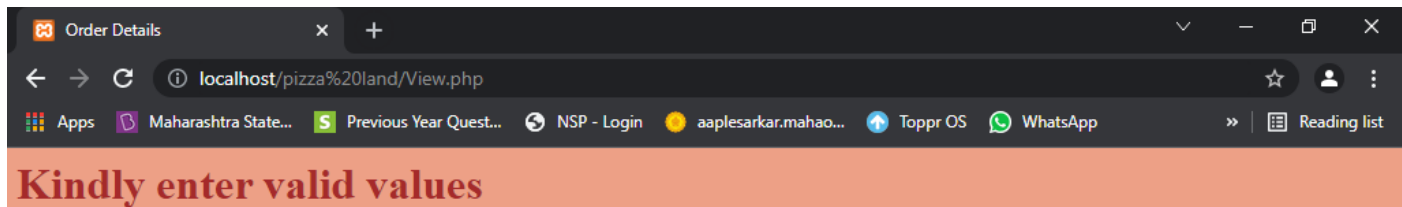
Customer Name	Phone Number	Address Line 1	Address Line 2	Landmark	Pin Code	Pizza	Size	Side	Instructions	Price Amount
Neel Shah	7021613513	B/504, Bldg. No. 9, Prem Nagar	Borivali (W), SVP Road	Near Station	400103	Veggie Paradise	Large	Jalapeno Poppers	NA	970

If the information is wrong:



No order found										
----------------	--	--	--	--	--	--	--	--	--	--

If the information is incomplete:



## Update.php:

### Code:

```
<?php
$servername = "localhost";
$username = "root";
$password = "DHRUV_2002";
$dbname = "pizza_land";

$conn = mysqli_connect( $servername, $username, $password, $dbname );

if ( !$conn ) {
    die( "Connection failed: " . mysqli_connect_error() );
}

$pizza = $_POST[ 'Pizza' ];
$size = $_POST[ 'Size' ];
$side = $_POST[ 'Side' ];
$name = $_POST[ 'name' ];
$phone = $_POST[ 'phone' ];
$L1 = $_POST[ 'L1' ];
$L2 = $_POST[ 'L2' ];
$Landmark = $_POST[ 'Landmark' ];
$code = $_POST[ 'code' ];
$extra = $_POST[ 'extra' ];
$order_id = $_POST[ 'order_id' ];

if ( !empty( $pizza ) && !empty( $size ) && !empty( $side ) && !empty( $name ) && !empty( $phone ) && !empty(
$L1 ) && !empty( $L2 ) && !empty( $Landmark ) && !empty( $code ) && !empty( $extra ) ) {
    $sql = "SELECT price from pizzas where pizza='$pizza'";
    $result = mysqli_query( $conn, $sql );
```

```
if ( mysqli_query( $conn, $sql ) ) {} else {  
    echo "Error: " . $sql . "<br>" . mysqli_error( $conn );  
}
```

```
if ( mysqli_num_rows( $result ) > 0 ) {  
    while ( $row = mysqli_fetch_assoc( $result ) ) {  
        if ( $size == "Medium" ) {  
            $price = 2 * $row[ "price" ];  
        } elseif ( $size == "Large" ) {  
            $price = 3 * $row[ "price" ];  
        } else {  
            $price = $row[ "price" ];  
        }  
    }  
} else {  
    echo "0 results";  
}
```

```
$sql = "SELECT price from sides where side='$side';"  
$result = mysqli_query( $conn, $sql );
```

```
if ( mysqli_num_rows( $result ) > 0 ) {  
    while ( $row = mysqli_fetch_assoc( $result ) ) {  
        $Side_price = $row[ "price" ];  
    }  
} else {  
    echo "0 results";  
}
```

```
$total_price = $price + $Side_price;
```

```
$sql = "SELECT * from new_order where order_id=$order_id AND customer_name='$name';"  
$result = mysqli_query( $conn, $sql );
```

```
if ( mysqli_num_rows( $result ) > 0 ) {
```

```

        $sql = "UPDATE new_order SET customer_name = '$name', phone_number = '$phone', address_l1 =
'$L1', address_l2 = '$L2', landmark = '$Landmark', pin_code = '$code', pizza = '$pizza', size = '$size', side = '$side',
extra = '$extra', price = $total_price WHERE order_id = $order_id AND customer_name='$name'";

        if ( mysqli_query( $conn, $sql ) ) {

            echo "<h1>Your Order is updated</h1>";

        } else {

            echo "Error: " . $sql . "<br>" . mysqli_error( $conn );

        }

    } else {

        echo "<h1>No Such Order found</h1>";

    }

} else {

    echo "<h1>Kindly enter valid values</h1>";

}

mysqli_close( $conn );

?>

<html>

<head>

    <title>Order Updation</title>

</head>

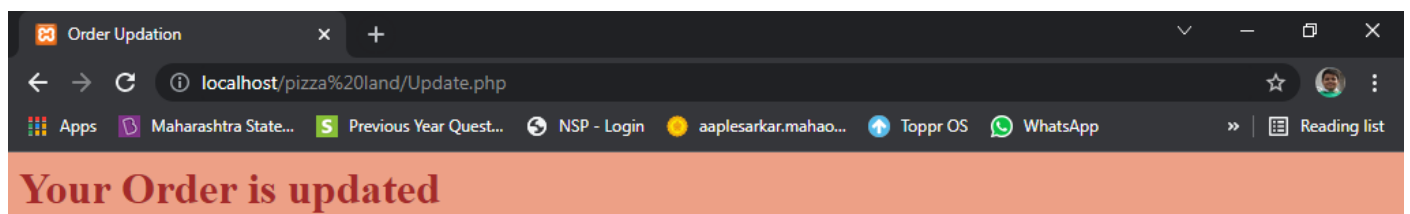
<body style="background-color: #EDA086; color: brown"></body>

</html>

```

## Output:

If all the information is filled up:



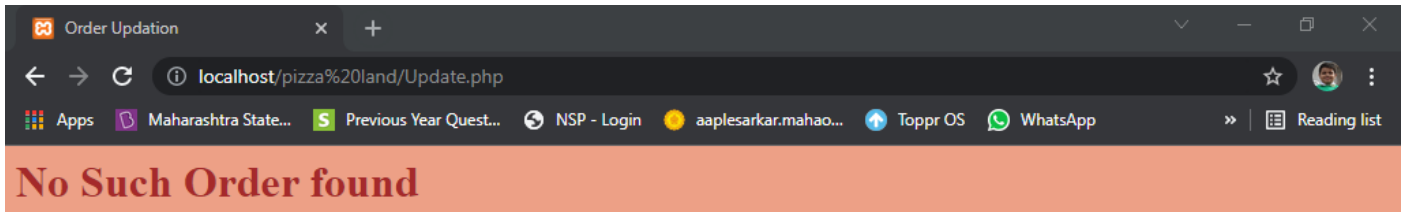
## Order after Updating:

A screenshot of a web browser window. The title bar says 'Order Details'. The address bar shows 'localhost/pizza%20land/View.php'. The browser's toolbar includes various extensions like 'Apps', 'Maharashtra State...', 'Previous Year Quest...', 'NSP - Login', 'aaplesarkar.mahao...', 'Toppr OS', and 'WhatsApp'. The main content area displays a large orange banner with the text 'This is your order.' in a dark red, serif font. Below the banner is a table with 11 columns and 2 rows.

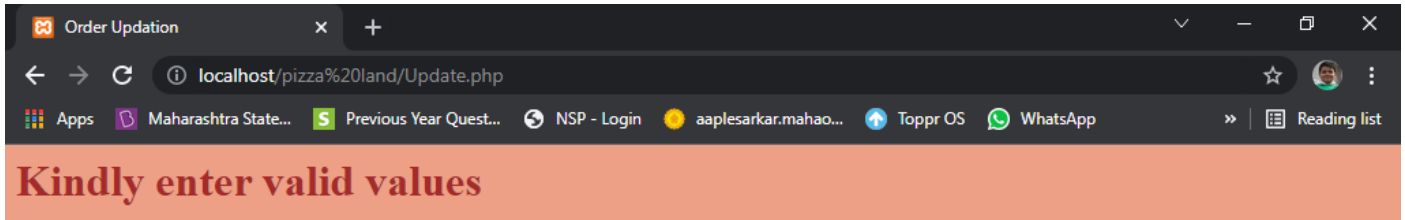
Customer Name	Phone Number	Address Line 1	Address Line 2	Landmark	Pin Code	Pizza	Size	Side	Instructions	Price Amount
Neel Shah	7977434248	B/504, Bldg. No. 9, Prem Nagar	Borivali (W), SVP Road	Near Naturals	400092	Mexican Wave	Small	None	Kindly try and deliver it a little faster.	250



## If the information is wrong:



## If the information is incomplete:



## Cancel Order:

### Code:

```
<!doctype html>
<html>
<head>
    <title>Pizza Land</title>
    <link rel="stylesheet" href="stylesheet.css">
</head>

<body>
    <section class="heading">
        <h1>PIZZA LAND</h1>
    </section>
    <div class="menu">
        <ul>
            <li><a href="Home.html">Home</a>
            </li>
            <li><a href="Menu.html">Menu</a>
            </li>
            <li><a href="New Order.php">New Order</a>
            </li>
            <li><a href="View Order.php">View Order</a>
            </li>
            <li><a href="Delete order.php">Cancel Order</a>
            </li>
        </ul>
    </div>
    <br>
    <hr style="border: outset">
    <br>
    <div class="main">
        <div class="centered">
            <p class="Contentheading">Cancel your Order</p>
            <br>
```



**PEZZA LAND**

Home Menu New Order View Order Cancel Order

### Cancel your Order

Kindly enter your Name and Order ID, that you have received after placing the Order.

A 10% cancellation fee will be deducted from the paid Amount.  
Rest of the Amount will be Refunded.

Name:

Order ID:

To Place a New order, kindly Click [here](#) or Go to the New Order Page from the Above Menu.

To View or Update your order Click [here](#) or Go the View order page from the Above Menu.

## Delete.php:

### Code:

```
<?php
```

```
$servername = "localhost";
```

```
$username = "root";
```

```
$password = "DHRUV_2002";
```

```
$dbname = "pizza_land";
```

```
$name = $_POST[ 'name' ];
```

```
$order_id = $_POST[ 'order_id' ];
```

```
$conn = mysqli_connect( $servername, $username, $password, $dbname );
```

```
if ( !$conn ) {
```

```

        die( "Connection failed: " . mysqli_connect_error() );
    }
    if ( !empty( $name ) && !empty( $order_id ) ) {
        $name = $_POST[ 'name' ];
        $order_id = $_POST[ 'order_id' ];

        $sql = "SELECT * from new_order where order_id=$order_id AND customer_name='$name'";
        $result = mysqli_query( $conn, $sql );

        if ( mysqli_num_rows( $result ) > 0 ) {
            $sql = "DELETE from new_order where order_id=$order_id AND customer_name='$name'";

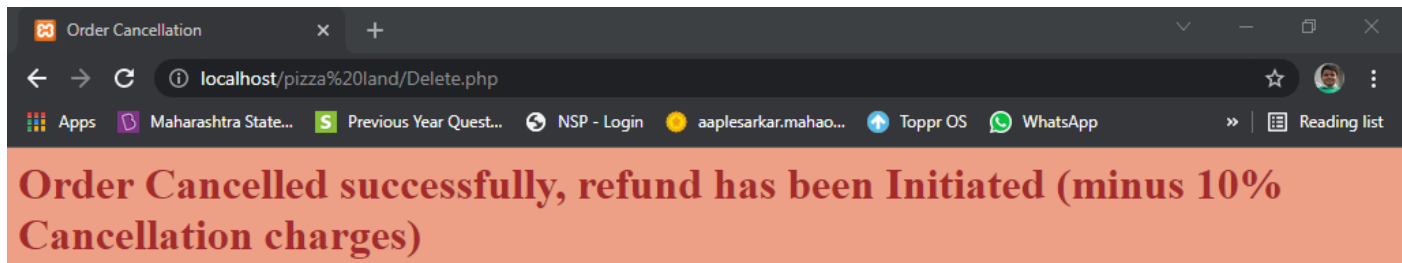
            if ( mysqli_query( $conn, $sql ) ) {
                echo "<h1>Order Cancelled successfully, refund has been Initiated (minus 10% Cancellation
charges)</h1>";
            } else {
                echo "Error: " . $sql . "<br>" . mysqli_error( $conn );
            }
        } else {
            echo "<h1>No Such Order found</h1>";
        }
    } else {
        echo "<h1>Kindly enter valid values</h1>";
    }
    mysqli_close( $conn );
?>
<html>
<head>
    <title>Order Cancellation</title>
</head>

<body style="background-color: #EDA086; color: brown"></body>
</html>

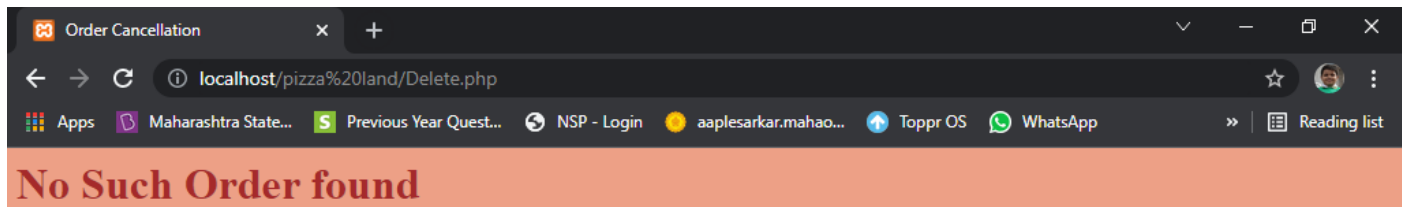
```

## Output:

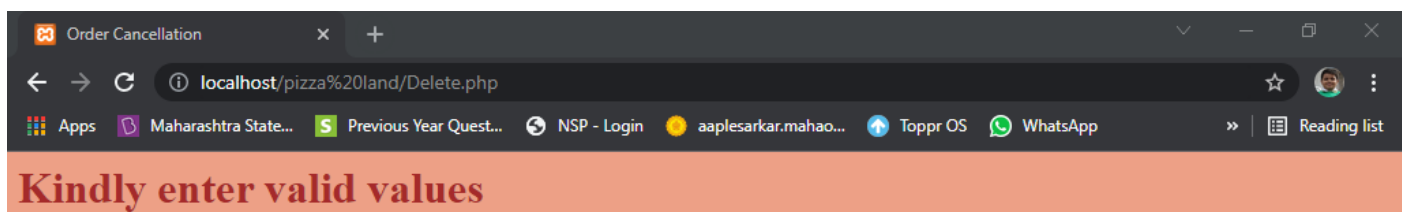
**If all the information is filled up:**



If the information is wrong:



If the information is incomplete:



CSS code (stylesheet.css):

```
* {  
    margin: 0;  
    padding: 0;  
}  
body {  
    box-sizing: border-box;  
    background-color: #EDA086;  
}  
.heading {  
    margin: 15px;  
    padding: 15px;  
    text-align: center;  
    border: none;  
    background-color: rgba(36, 36, 36, 1.00);  
    font-family: "Technique OL BRK";  
    font-size: 40px;  
    color: white;  
}  
.menu ul {
```

```
display: inline-flex;
list-style: none;
background-color: #03A5FF;
align-self: center;
border-radius: 100px;
border: groove;
border-width: 5px;
font-size: 20px;
}
.menu ul li {
width: 163px;
margin: 10px;
padding: 8px;
text-align: center;
font-weight: bold;
}
.menu ul li a {
text-decoration: none;
color: white;
}
.active, .menu ul li:hover {
background: hsla(0, 0%, 74%, 0.62);
border-radius: 50px;
}
section {
margin: 1px 450px 5px 25px;
background-color: rgba(62, 62, 62, 1.00);
border-radius: 15px;
border: ridge;
}
p {
color: white;
font-size: 22px;
}
a {
text-decoration: underline;
color: white;
```

```
}  
.Contentlist {  
    color: white;  
    font-size: 22px;  
}  
.Contentheading {  
    font-size: 30px;  
    text-align: center;  
    font-family: "Benjamin Gothic";  
    color: white;  
    background-color: rgba(47, 125, 235, 1.00);  
}  
.Contentsubheading {  
    font-size: 24.5px;  
    text-align: center;  
    color: saddlebrown;  
    background-color: rgba(40, 233, 92, 1.00);  
    font-family: "Benjamin Gothic";  
}  
.main {  
    left: 0;  
    position: absolute;  
    background-color: rgba(62,62,62,1.00);  
    border-radius: 15px;  
    border-style: ridge;  
    margin-left: 10px;  
    margin-right: 10px;  
    margin-top: 230px;  
    top: 0;  
    padding: 20px;  
}  
  
td {  
    height: 300px;  
    width: 180px;  
    background-color: #E61B39;  
    text-align: center;
```

```
padding: 5px;
border-radius: 5px;
}
.form_table {
height: inherit;
width: 300px;
background-color: none;
color: white;
font-size: 22px;
text-align: left;
}
.Menu_images {
height: 170px;
width: 170px;
}
.Menu_Headings {
background-color: rgba(47, 125, 235, 1.00);
color: white;
font-size: 20px;
}
.Menu_paragraphs {
color: white;
font-size: 17px;
}
input[type=submit], input[type=reset] {
background-color: rgba(47, 125, 235, 1.00);
border-radius: 5px;
border: none;
color: white;
padding: 16px 32px;
text-decoration: none;
margin: 4px 2px;
cursor: pointer;
}
form {
display: inline-block;
```



```
}
```

```
.hp {
```

```
    float: right;
```

```
    margin: 0 15px 0 15px;
```

```
}
```

## MySQL Codes (Pizza\_Land\_Database):

```
CREATE TABLE pizzas (
```

```
    pizza varchar(20) NOT NULL,
```

```
    price int NOT NULL
```

```
);
```

```
INSERT INTO pizzas VALUES ('Margherita', 100);
```

```
INSERT INTO pizzas VALUES ('Farm House', 200);
```

```
INSERT INTO pizzas VALUES ('Peppy Paneer', 200);
```

```
INSERT INTO pizzas VALUES ('Mexican Wave', 250);
```

```
INSERT INTO pizzas VALUES ('Deluxe Veggie', 150);
```

```
INSERT INTO pizzas VALUES ('Veg Extravaganza', 200);
```

```
INSERT INTO pizzas VALUES ('CHEESE N CORN', 150);
```

```
INSERT INTO pizzas VALUES ('Veggie Paradise', 300);
```

```
INSERT INTO pizzas VALUES ('FRESH VEGGIE', 250);
```

```
INSERT INTO pizzas VALUES ('Tandoori Paneer', 300);
```

```
CREATE TABLE sides (
```

```
    side varchar(20) NOT NULL,
```

```
    price int NOT NULL
```

```
);
```

```
INSERT INTO sides VALUES ('Garlic Bread Stix', 50);
```

```
INSERT INTO sides VALUES ('Cheesy Momos', 80);
```

```
INSERT INTO sides VALUES ('Jalapeno Poppers', 70);
```

```
INSERT INTO sides VALUES ('Texas Garlic Dip', 50);
```

```
INSERT INTO sides VALUES ('Choco Lava Cake', 80);
```

```
CREATE TABLE new_order (

    order_id int PRIMARY KEY NOT NULL AUTO_INCREMENT,

    customer_name varchar(30),

    phone_number varchar(10),

    address_l1 varchar(50),

    address_l2 varchar(50),

    landmark varchar(20),

    pin_code varchar(6),

    pizza varchar(20),

    size varchar(20),

    side varchar(20),

    extra varchar(100),

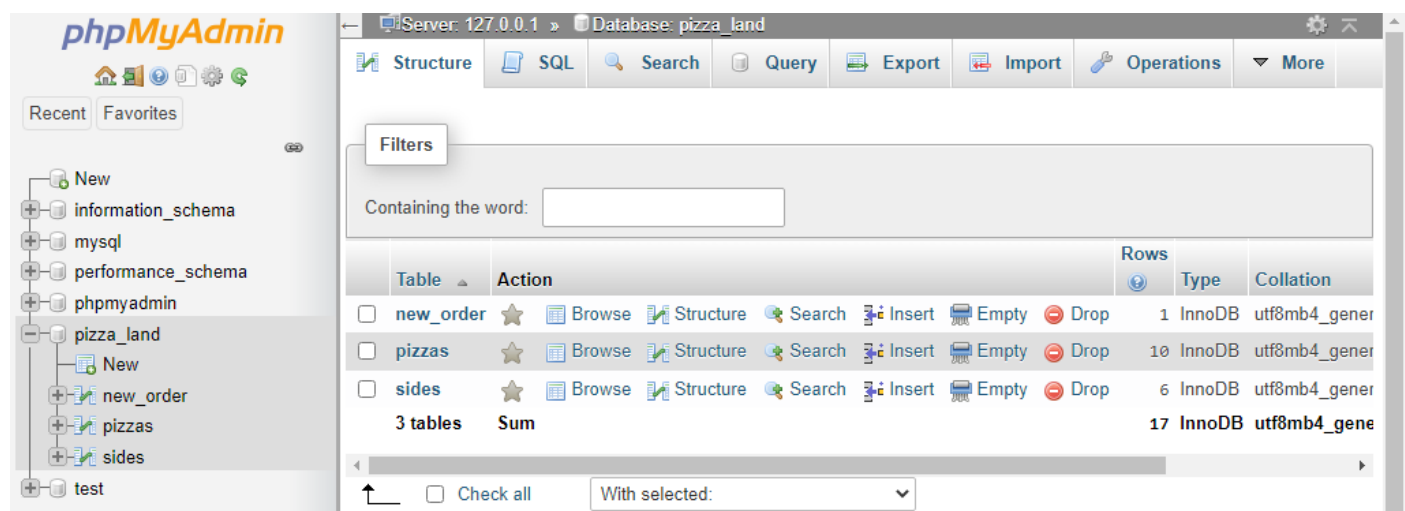
    price int

);
```

```
COMMIT;
```

## Database and Tables:

### pizza\_land Database:



The screenshot shows the phpMyAdmin interface for the 'pizza\_land' database. The left sidebar displays the database structure, including 'information\_schema', 'mysql', 'performance\_schema', 'phpmyadmin', and 'pizza\_land'. The 'pizza\_land' database is expanded, showing three tables: 'new\_order', 'pizzas', and 'sides'. The main panel shows the 'Structure' tab for the 'pizzas' table. The table structure is as follows:

Table	Action	Rows	Type	Collation
<input type="checkbox"/> new_order	★ Browse Structure Search Insert Empty Drop	1	InnoDB	utf8mb4_gener
<input type="checkbox"/> pizzas	★ Browse Structure Search Insert Empty Drop	10	InnoDB	utf8mb4_gener
<input type="checkbox"/> sides	★ Browse Structure Search Insert Empty Drop	6	InnoDB	utf8mb4_gener
3 tables	Sum	17	InnoDB	utf8mb4_gene

At the bottom of the table list, there is a 'Check all' checkbox and a 'With selected:' dropdown menu.

### pizzas Table:

New

information\_schema

mysql

performance\_schema

phpmyadmin

-

pizza\_land

New

new\_order

pizzas

sides

test

SELECT \* FROM `pizzas`

☐ Show all
 | Number

+ Options

pizza	price
Margherita	100
Farm House	200
Peppy Paneer	200
Mexican Wave	250
Deluxe Veggie	150
Veg Extravaganza	200
CHEESE N CORN	150
Veggie Paradise	300
FRESH VEGGIE	250
Tandoori Paneer	300

## sides Table:

performance\_schema

phpmyadmin

-

pizza\_land

New

new\_order

pizzas

sides

test

SELECT \* FROM `sides`

☐ Show all
 | Numb

+ Options

side	price
Garlic Bread Stix	50
Cheesy Momos	80
Jalapeno Poppers	70
Texas Garlic Dip	50
Choco Lava Cake	80
None	0

## new\_order Table:

-

pizza\_land

New

new\_order

pizzas

sides

test

customer_name	phone_number	address_l1	address_l2	landmark	pin_code	pizza	size	side	extra	g
Neel Shah	7977434248	B/504, Bldg. No. 9, Prem Nagar	Borivali (W), SVP Road	Near Naturals	400092	Mexican Wave	Small	None	Kindly try and deliver it a little faster.	2

\*\*\*\*\*