

AtliQ Hospitality Dashboard

Filter by City

All

Filter by Room Class

All

May 23

Jun 23

Jul 23

W 19

W 20

W 21

W 22

W 23

W 24

W 25

W 26

W 27

W 28



Revenue

1.7bn

RevPAR

7.3K

DSRN

2.5K

Occupancy %

57.9%

ADR

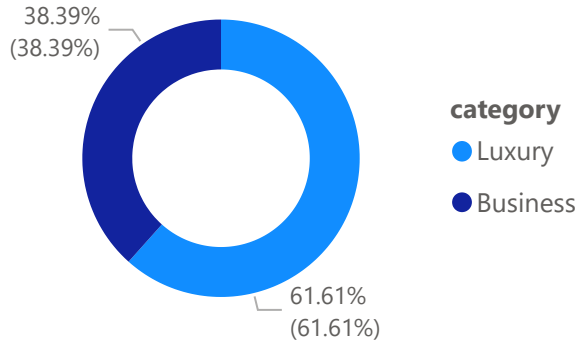
12.7K

Realisation %

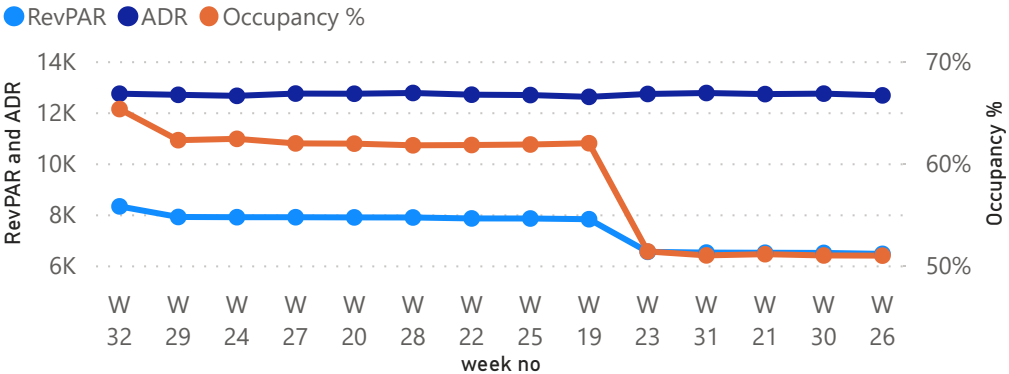
70.1%

day_type	RevPAR	Occupancy %	ADR	Realisation %
Weekday	7,101.15	56.0%	12,683.18	70.0%
Weekend	7,971.63	62.6%	12,725.49	70.6%
Total	7,347.15	57.9%	12,696.12	70.1%

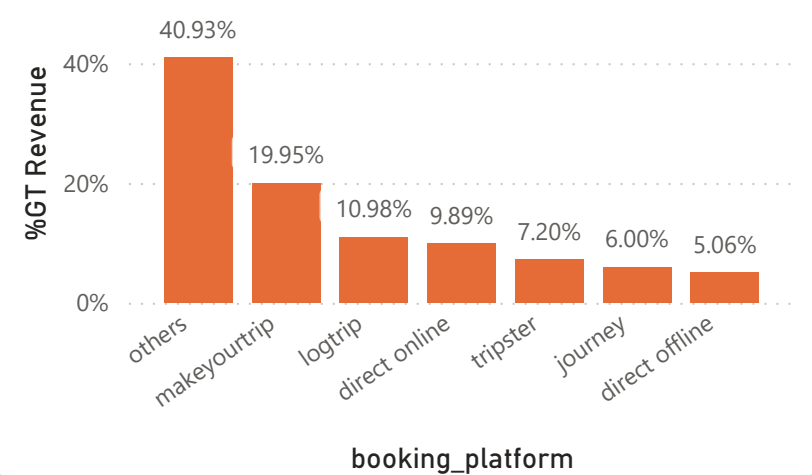
% Revenue by category



Trend by key metrics



% Revenue by Booking Platform

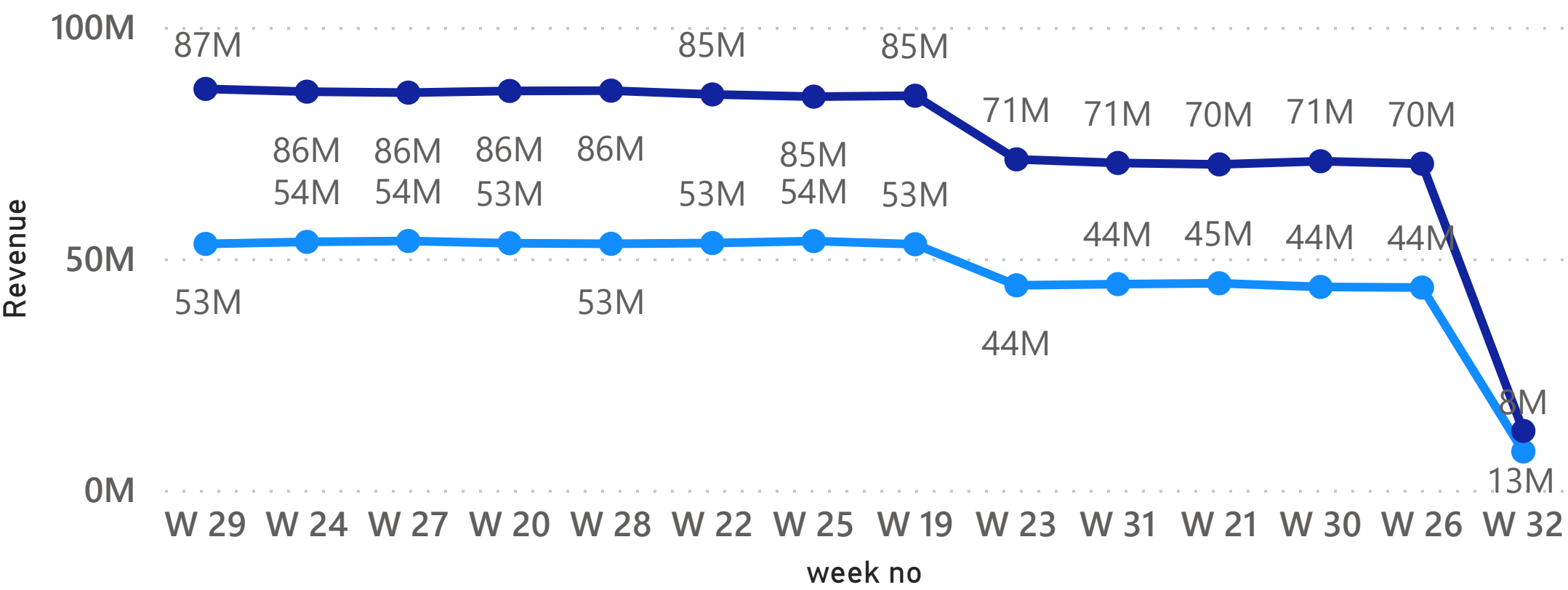


Property by key metrics

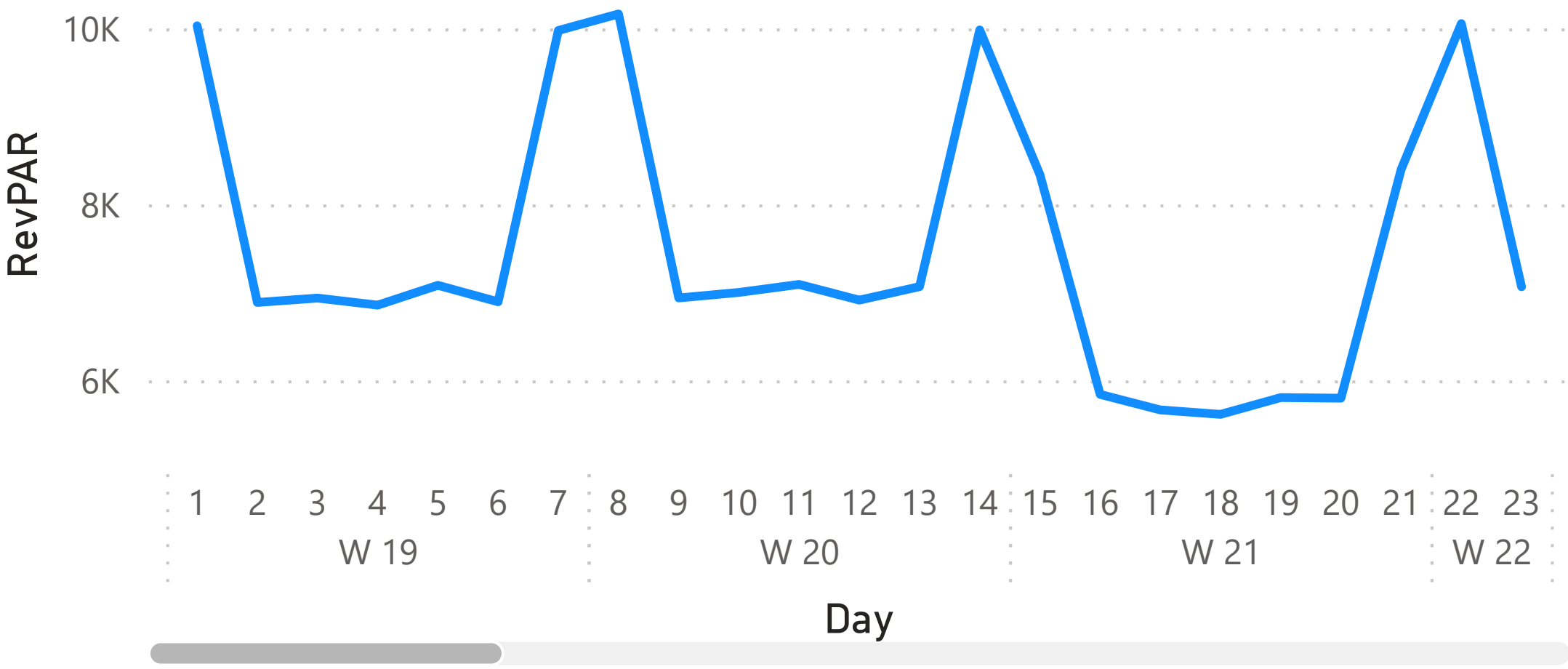
property_id	property_name	city	Revenue	RevPAR	Occupancy %	ADR	DSRN	DBRN	DURN	Realisation %	Cancellation %	Average Rating
16558	Atliq Grands	Delhi	36M	7,525	65.8%	11,436	52	34	24	70.0%	25.1%	4.25
16559	Atliq Exotica	Mumbai	117M	10,629	65.9%	16,141	121	80	56	70.4%	24.6%	4.32
16560	Atliq City	Delhi	54M	6,281	53.6%	11,714	95	51	36	71.2%	24.0%	3.01
16561	Atliq Blu	Delhi	57M	8,612	65.7%	13,115	73	48	33	69.9%	25.6%	4.28
16562	Atliq Bay	Delhi	56M	6,254	53.4%	11,712	98	52	36	69.3%	25.2%	3.07
16563	Atliq Palace	Delhi	88M	8,269	66.3%	12,480	117	78	54	70.0%	25.2%	4.27
17558	Atliq Grands	Mumbai	74M	7,953	53.6%	14,839	102	55	38	69.9%	25.7%	3.05
17559	Atliq Exotica	Mumbai	93M	10,107	66.1%	15,293	101	67	47	70.8%	24.0%	4.32
17560	Atliq City	Mumbai	87M	7,763	53.1%	14,629	123	65	45	69.5%	25.1%	3.04
17561	Atliq Blu	Mumbai	73M	9,447	66.2%	14,271	85	56	39	70.1%	24.4%	4.30
17562	Atliq Bay	Mumbai	51M	6,803	44.9%	15,167	83	37	26	69.6%	25.4%	2.37
17563	Atliq Palace	Mumbai	100M	10,592	66.1%	16,016	104	69	49	70.7%	24.4%	4.29
17564	Atliq Seasons	Mumbai	65M	7,397	44.6%	16,597	97	43	31	70.6%	24.8%	2.30
18558	Atliq Grands	Hyderabad	46M	5,514	53.4%	10,331	91	49	34	69.7%	25.1%	3.06
Total			1688M	7,337	57.8%	12,696	2,528	1,461	1,025	70.1%	24.8%	3.62

Revenue by week no and category

category ● Business ● Luxury



RevPAR by week no and Day



DSRN by week no and Day

DSRN

3K

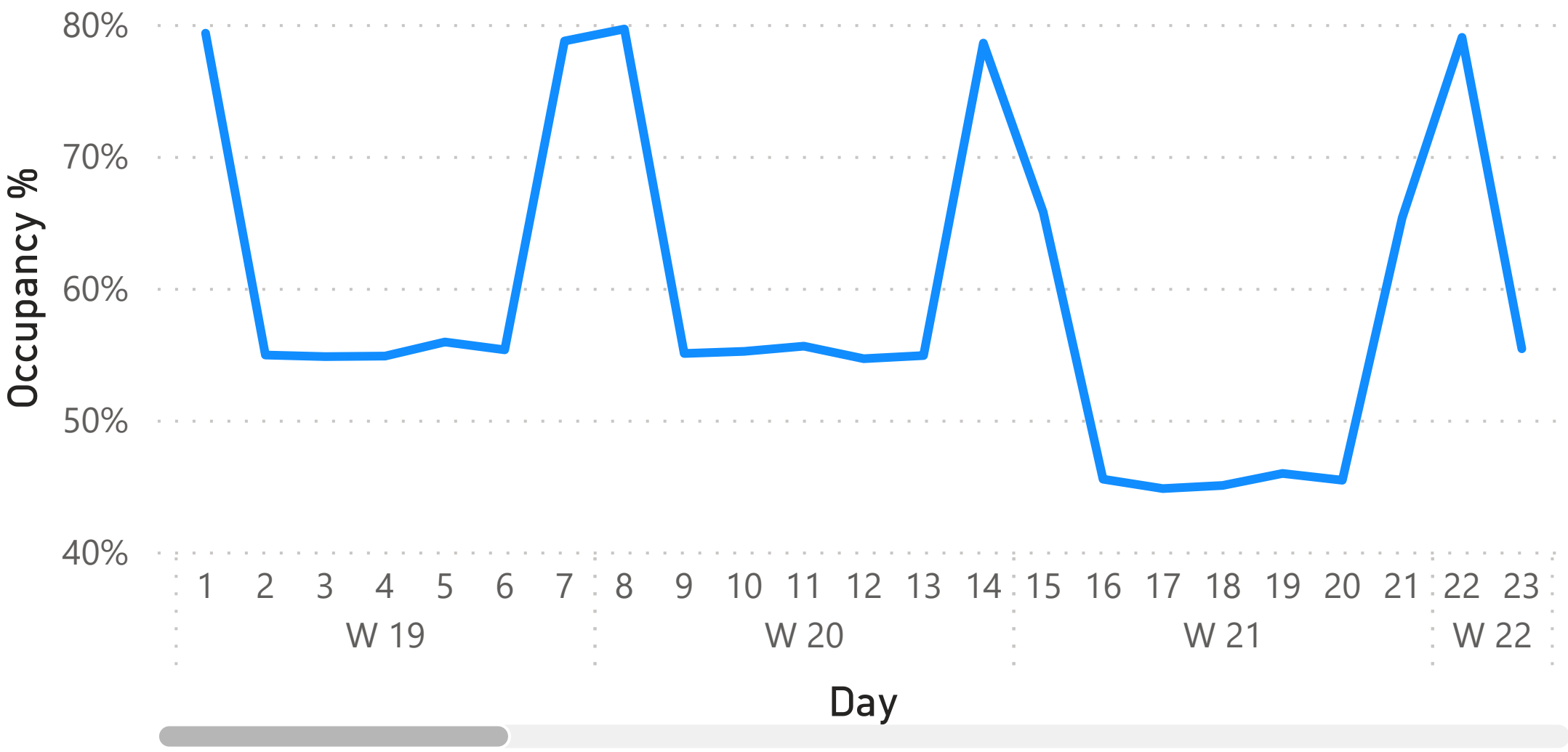


2K

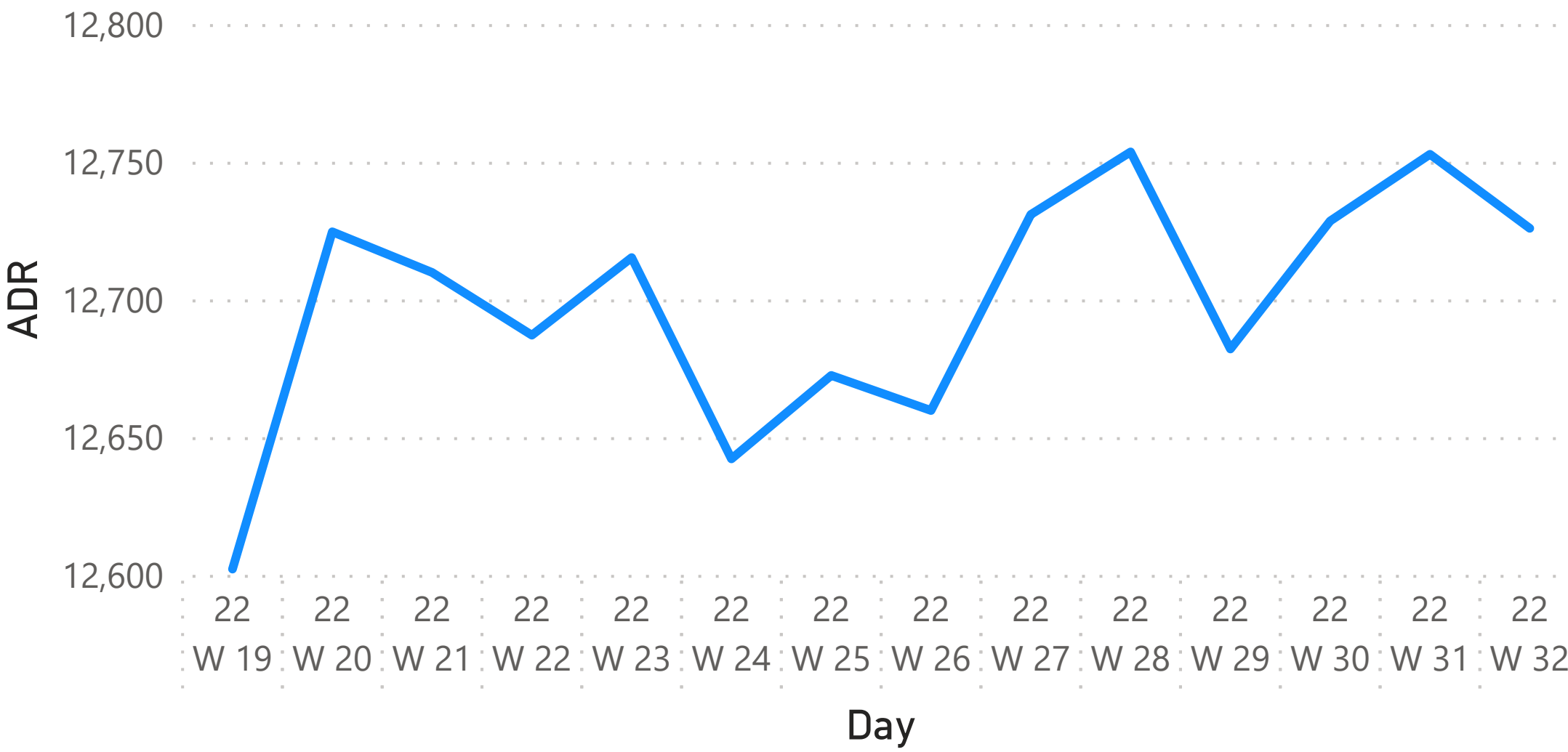
22	22	22	22	22	22	22	22	22	22	22	22	22	22
W 19	W 20	W 21	W 22	W 23	W 24	W 25	W 26	W 27	W 28	W 29	W 30	W 31	W 32

Day

Occupancy % by week no and Day



ADR by week no and Day



Realisation % by week no

