

Prof.V.B.Shah Institute of Management & R.V.Patel College of Commerce (Eng.Med.) &
V.L.Shah College of Commerce (Guj.Med.) &

Sutex Bank College of Computer Applications & Science, Amroli

(Accredited 'B' (CGPA 2.55) by NAAC Dec.-2009)

VEER NARMAD SOUTH GUJARAT UNIVERSITY, SURAT



PROJECT REPORT

ON

Wedding Planner Management System

SUBMITTED BY:

Dhruv Bhikadiya

GUIDED BY:

Sanskriti Ramani

Roll No: 258

Exam No: 5444



**PROF. V. B. SHAH INSTITUTE OF MANAGEMENT,
R. V. PATEL COLLEGE OF COMMERCE (ENG. MED.),
V. L. SHAH COLLEGE OF COMMERCE (GUJ. MED.) &
SUTEX BANK COLLEGE OF COMPUTER APPLICATIONS & SCIENCE**



Managed by Jivan Jyot Trust, Amroli.

All Colleges are Affiliated to Veer Narmad South Gujarat University, Surat.
Self Financed B.B.A. - B.Com. (Eng. & Guj. Med.) - B.C.A & Winter-BCA Degree Programme

Accredited by National Assessment and Accreditation Council with "B" Grade

Prin. Dr. Mukesh R. Goyani
M.Com., M.Ed., M.Phil., GSET, Ph.D.
Senate Member, VNSGU, Surat

At & Po. : Amroli, Surat,
Pin. 394107, Gujarat (India)

www.amrolicollege.org

(0261) 2494073, 2495643, 2496478
9427113947, 6354626492
principal.siamrolicollege@gmail.com
Principal_230@vnsu.ac.in

MINOR PROJECT CERTIFICATE

This is to certify that Mr./Ms: Dhruv Bhikadiya

Exam No: 5444 Roll No: 258

has successfully completed his/her Minor Project work on the

Title: Wedding - Planner - Site for the subject: 501-01

Advanced Web Designing of 5th semester during the academic year

2023-24.

Internal Guide: Ass. prof. Sanskruti

Signature: [Signature] Remo

Date: 04/10/2023



[Signature]

Principal
(Dr. Mukesh R. Goyani)

External Examiner: _____

INDEX

Chapter	Page No.
1. Introduction	3 - 5
1.1 Project description	
1.2 Project Profile	
2. Objectives	7
3. System Flow Diagram	8 – 9
4. DFD / UML Diagram	10 – 11
5. ER Diagram	12
6. Database Design	13 – 14
7. System Design	14 - 21
8. References	22

1. Introduction

Project Description

- Create unforgettable memories for couples by meticulously planning and executing their dream weddings.
- As a wedding planner, you'll coordinate every detail, from venue selection and decor to catering and entertainment, ensuring a seamless and magical celebration.
- Wedding Planner management system have contained three panels:
 - ✓ Admin panel
 - ✓ User panel

❖ Admin Panel:

- ✓ It is mandatory to login with an Admin account.
- ✓ Admin can update his / her profile.
- ✓ Admin can add, update or delete Venue , Place and Book.
- ✓ Add new admin also.
- ✓ The login admin can see all users of the system including admins, Users.
- ✓ Admin can add Venue for all users only.
- ✓ Admin can add Event Places for all users only.
- ✓ Admin can update Event Places for all users only.
- ✓ Admin Can Delete Event Places for all users only.
- ✓ Admin Can Delete Booking Orders for all users only.

❖ Users Panel:

- ✓ It is mandatory to login with a Users account.
- ✓ Users can book Venue.
- ✓ Users can Add Enquiry.
- ✓ Users can see Blog.
- ✓ For new Users registration must be contact admin

Project Profile

Wedding Planner Management System	
Project title:	Wedding Planner Management System
Frontend:	HTML5, CSS3, JavaScript (ECMA 6)
Backend:	PHP and MySQL
Browser:	Chrome
Platform:	vs code, xampp
Documentation tool:	MS Word
Internal Guide:	Sanskruti Ramani
Submitted to:	Sanskruti Ramani

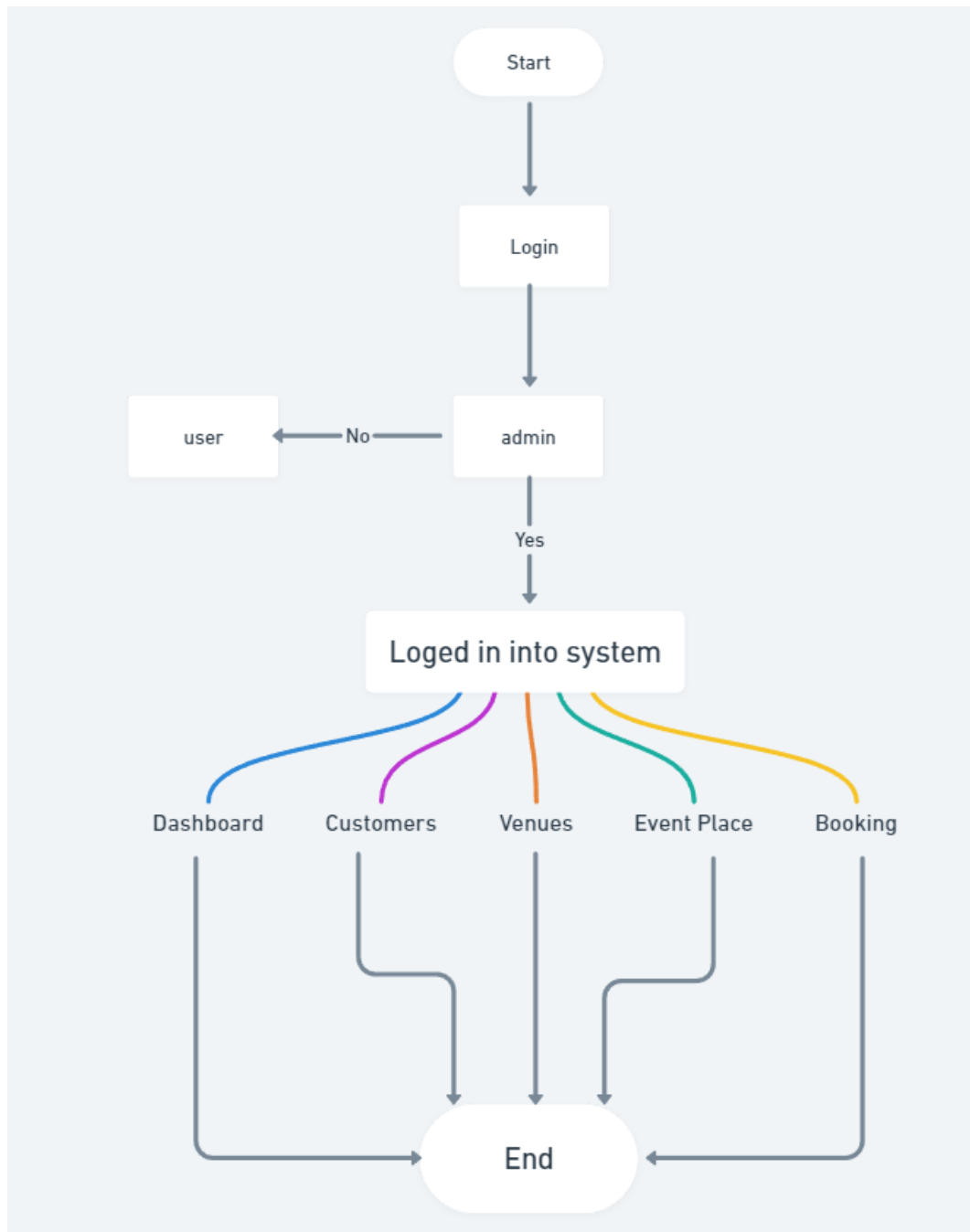
2. Objectives

Start to End Process:

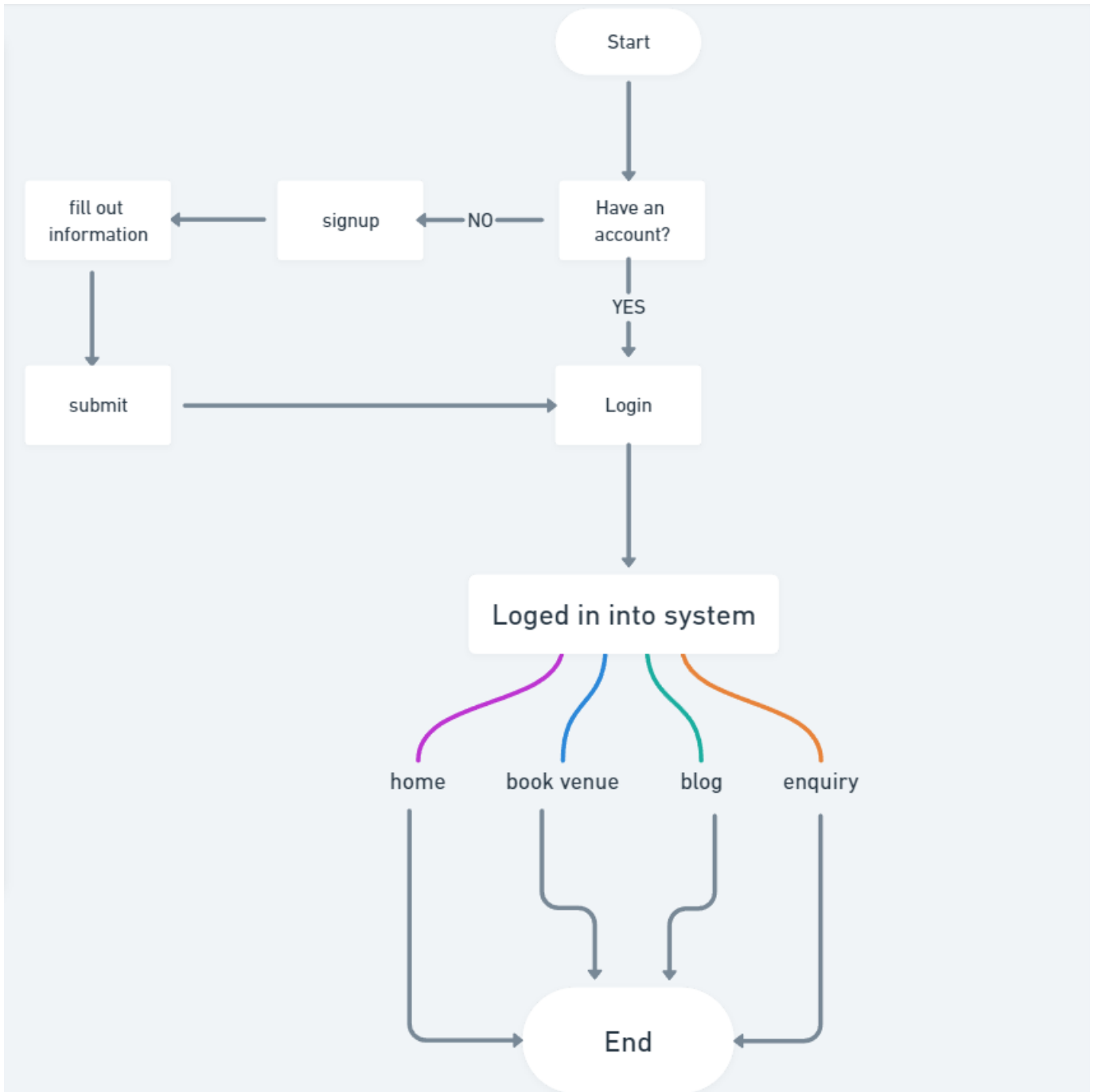
1. Collecting information for system (Requirement Gathering and Analysis).
2. Preparing the design of the system through information.
3. Creating table definition and implementation.
4. Integration of Front-end and Back-end.
5. Custom Functions & Validations.
6. Testing.
7. Debugging and code optimization.

3. System Flow Diagram

❖ **Admin Process Flow Diagram:**

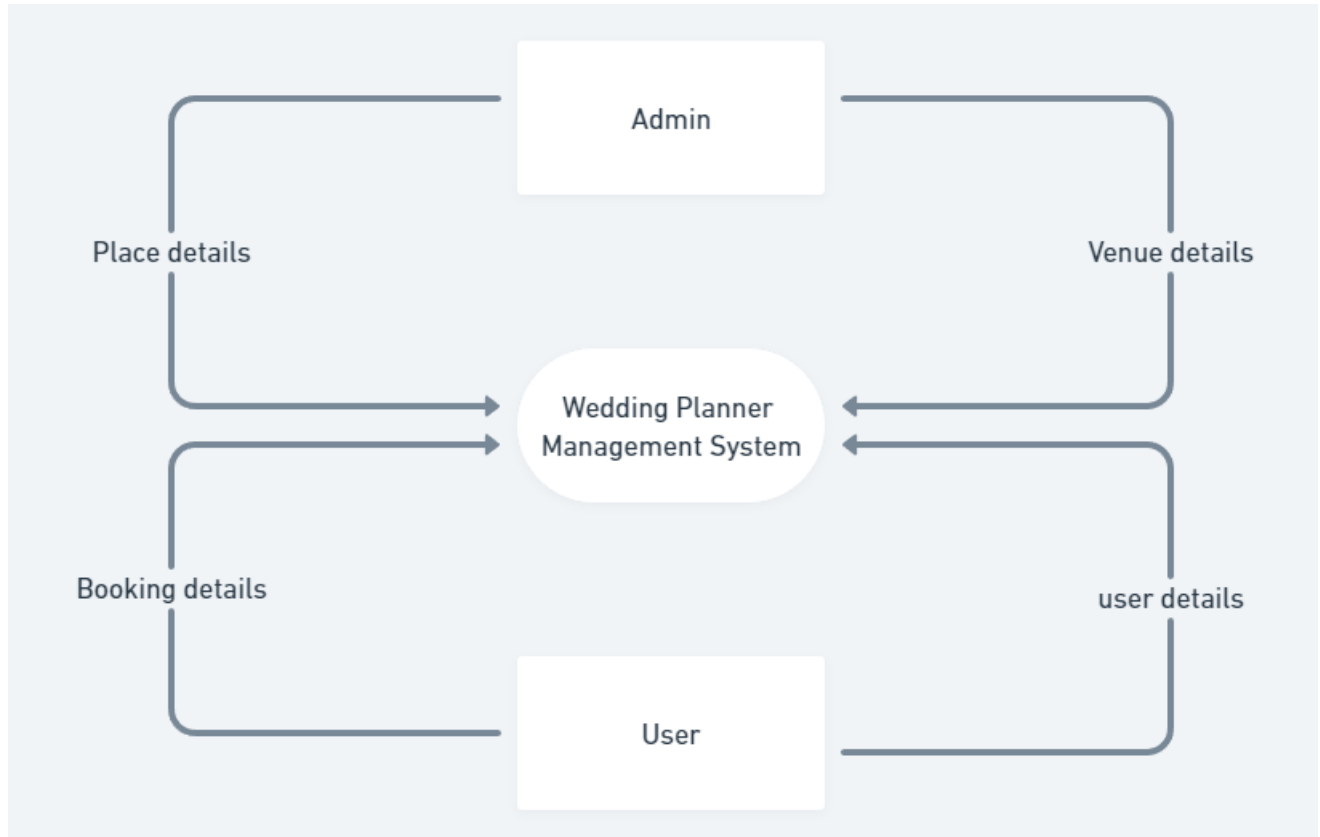


❖ **User Process Flow Diagram:**

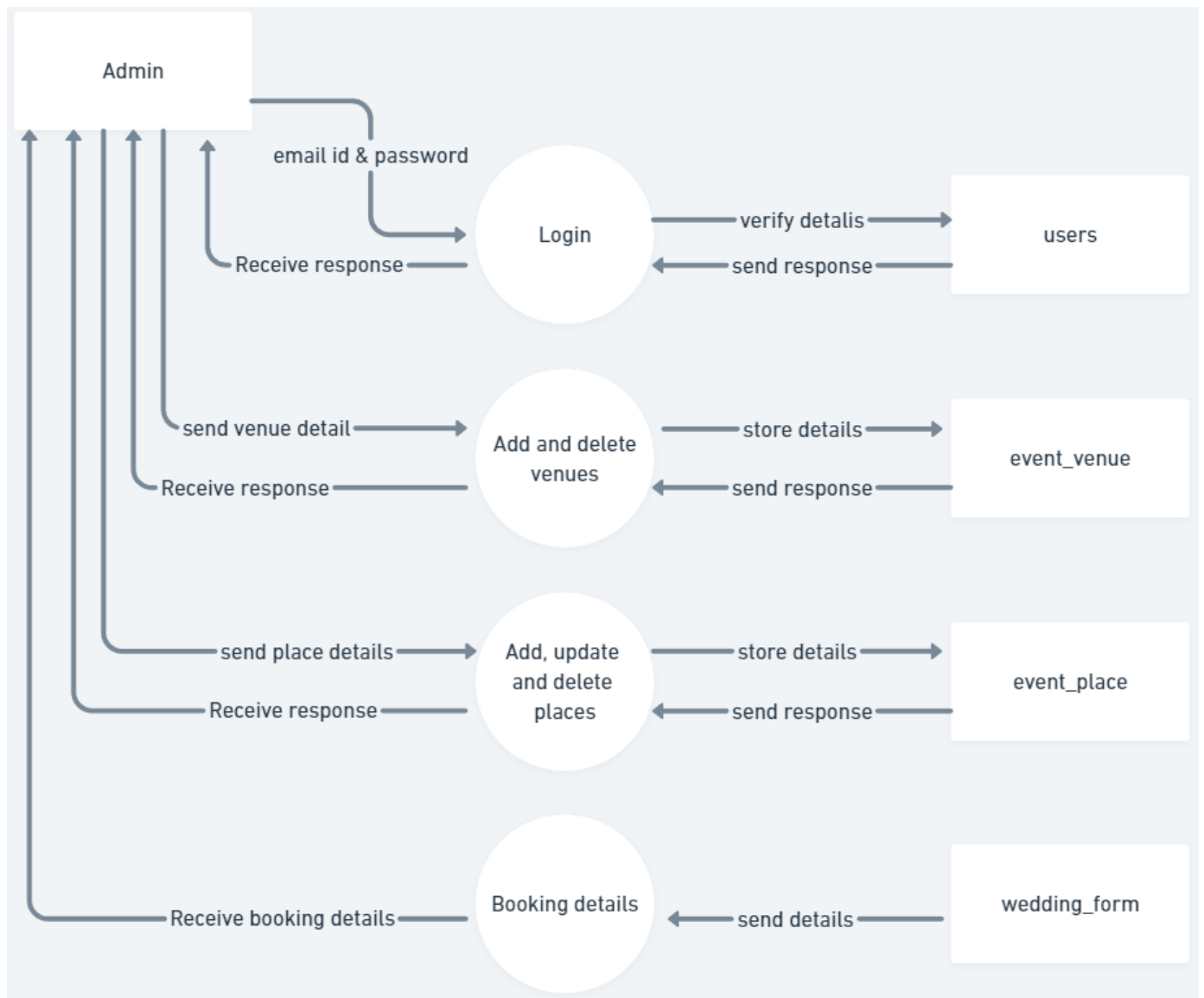


4. DFD / UML Diagram

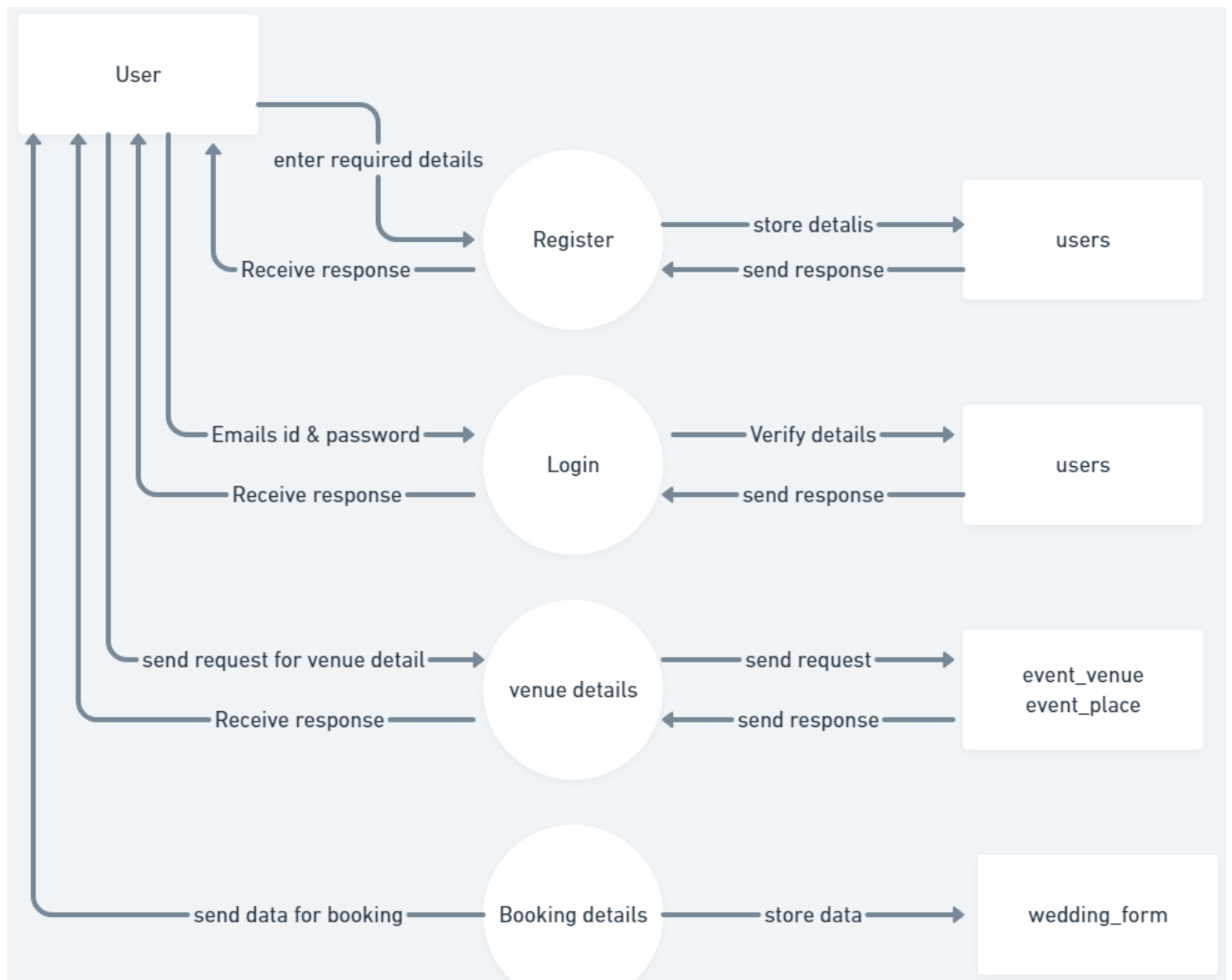
❖ 0 Level Diagram (Context Diagram):



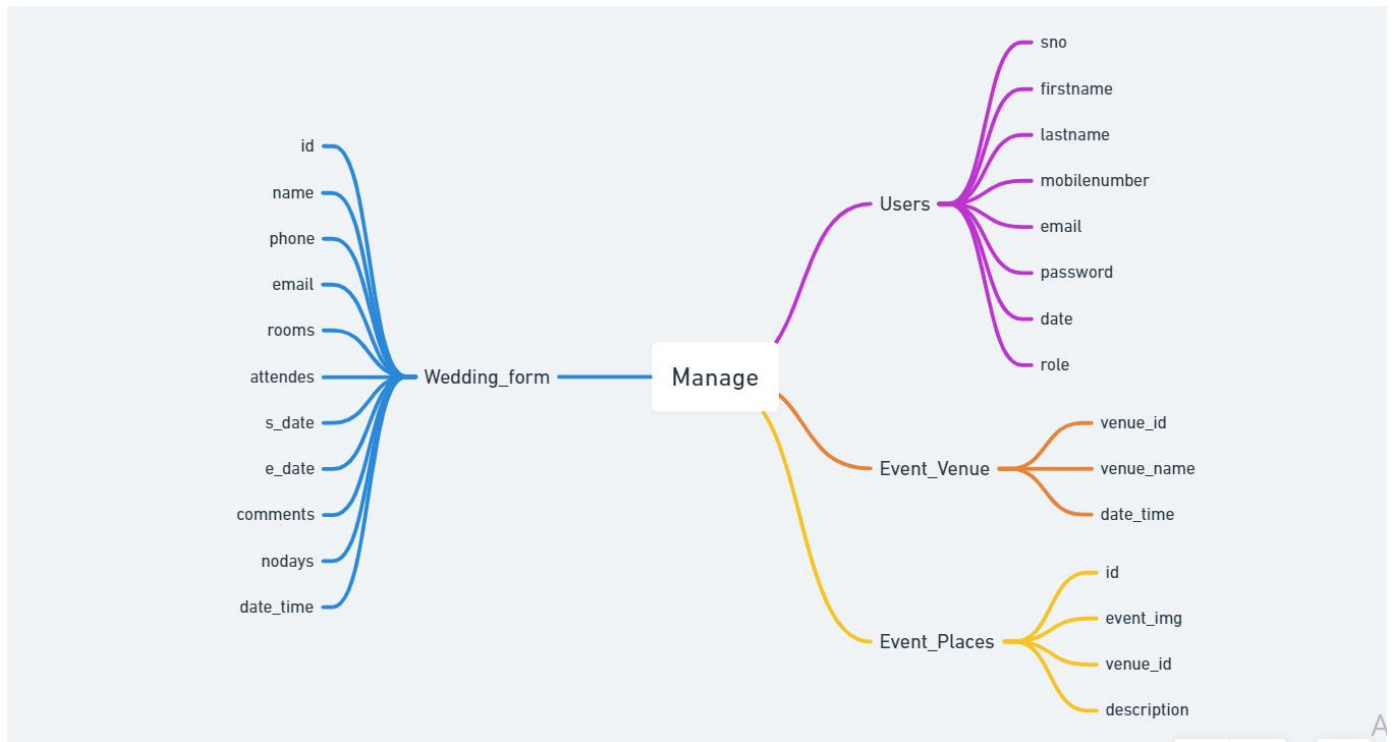
❖ 1st Level Admin Diagram:



❖ 1st Level User Diagram:



❖ ER Diagram:



❖ Users Table:

	sno	firstname	lastname	mobilenno	email	password	date	role
e	1	het	patel	789456123	het@gmail.com	123	2023-09-15 17:40:55	0
e	2	milan	patel	8451285412	milan@gmail.com	1	2023-09-15 17:50:00	0
e	3	mehul	buha	0987654321	mehulbuha27@gmail.com	1	2023-09-16 09:01:55	1

❖ Event_Place Table:

id	event_img	venue_id	description
2	./uploads/v3.webp	2	Lorem ipsum dolor sit amet, consectetur adipiscing...
3	./uploads/v4.jpg	3	Lorem ipsum dolor sit amet, consectetur adipiscing...
4	./uploads/v5.jpg	4	Lorem ipsum dolor sit amet, consectetur adipiscing...
5	./uploads/event-2.webp	3	loremkdj

❖ Event_Venue Table:

	venue_id	venue_name	date_time
	1	Indoore venue	2023-09-15 17:41:37
	2	garden venue	2023-09-15 17:41:43
	3	outdoore venue	2023-09-15 17:41:49
	4	beach side venue	2023-09-15 17:41:55

❖ Wedding_Form Table:

id	name	phone	email	rooms	attendees	start_date	end_date	comments	nodays	date_time
2	mehul	9876543212	mehul@gmail.com	5	45	2023-09-17	2023-09-19	clean room required	2	2023-09-16
3	dhruv	9924572470	dhruv@gmail.com	12	12	2023-09-21	2023-09-21	duydgiscs[sod	0	2023-09-19

7. System Design

❖ Admin side:

Login Flow

Welcome to D2M wedding planner

Email

Password


[create account](#)

Welcome Back!


to keep connected with us
please login with your
personal info


Activate Windows
Go to Settings to activate Windows.

Dashboard




➔







Total Users
3



Total Venue
5




Event Places
4





Total Booking
2


Customers





Hello, Admin

 Dashboard

 Customers

 Venues


 Event Places

 Bookings

All Customers

S.N.	First Name	Last Name	Email	Contact Number	Joining D
1	het	patel	het@gmail.com	789456123	2023-09-15 17
2	milan	patel	milan@gmail.com	8451285412	2023-09-15 17
3	mehul	buha	mehulbuha27@gmail.com	0987654321	2023-09-16 0

Venues



Hello, Admin

- Dashboard
- Customers
- Venues
- Event Places
- Bookings

Venue Items

S.N.	Venue Name	Action
1	Indoore venue	Delete
2	garden venue	Delete
3	outdoore venue	Delete
4	beach side venue	Delete
5	ds	Delete

Add Venue

Activate Windows
Go to Settings to activate Windows.

Venue Items

S.N.		Action
1		Delete
2		Delete
3	outdoore venue	Delete
4	beach side venue	Delete
5	ds	Delete


New Venue Item

Venue Name:

Add Venue





Close

Event Places




Hello, Admin

- Dashboard
- Customers
- Venues
- Event Places
- Bookings

S.N.	Event Image	Name	Place Description	Action
1		garden venue	Lorem ipsum dolor sit amet, consectetur adipiscing elit, sed do eiusmod tempor incididunt ut labore et dolore magna aliqua. Ut enim ad minim veniam, quis nostrud exercitation ullamco laboris nisi ut aliquip ex ea commodo consequat. Duis aute irure dolor i	Edit Delete
2		outdoore venue	Lorem ipsum dolor sit amet, consectetur adipiscing elit, sed do eiusmod tempor incididunt ut labore et dolore magna aliqua. Ut enim ad minim veniam, quis nostrud exercitation ullamco laboris nisi ut aliquip ex ea commodo consequat. Duis aute irure dolor i	Edit Delete
3		beach side venue	Lorem ipsum dolor sit amet, consectetur adipiscing elit, sed do eiusmod tempor incididunt ut labore et dolore magna aliqua. Ut enim ad	Edit Delete
4		outdoore venue	loremkdj	Edit Delete

Activate Windows
Go to Settings to activate Windows.

Add Place




Hello, Admin

- Dashboard
- Customers
- Venues
- Event Places
- Bookings

Edit Place Detail

Product Description:

Event Venue: garden venue



Choose Image: Choose file No file chosen

[Update Place](#)

Activate Windows
Go to Settings to activate Windows.

Booking



Hello, Admin

- Dashboard
- Customers
- Venues
- Event Places
- Bookings

Booking Details

O.N.	Name	Contact	Email	Rooms	Attendees	Start Date	End Date	Comments	No of days	Date & Time
2	mehul	9876543212	mehul@gmail.com	5	45	2023-09-17	2023-09-19	clean room required	2	2023-09-16 09:07:26
3	dhruv	9924572470	dhruv@gmail.com	12	12	2023-09-21	2023-09-21	duydgiscs[sod	0	2023-09-19 11:38:57

❖ User Side:

Login Flow

Welcome to D2M wedding planner



A login form with a light brown background. It contains two input fields: 'Email' with placeholder text 'enter your email' and 'Password' with placeholder text 'enter your password'. Below the password field is a 'Login' button. At the bottom, there is a link that says 'create account'.

Welcome Back!

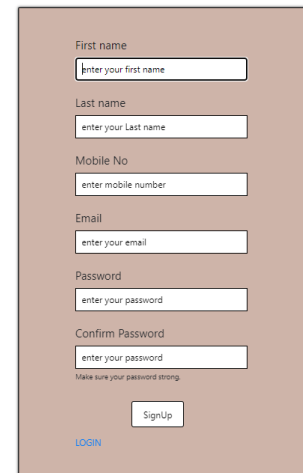
to keep connected with us please login with your personal info

Registration Account

Hello, Friend!

Enter your personal details and start journey with us

Welcome to D2M wedding planner



A registration form with a light brown background. It contains several input fields: 'First name' (placeholder: 'enter your first name'), 'Last name' (placeholder: 'enter your Last name'), 'Mobile No' (placeholder: 'enter mobile number'), 'Email' (placeholder: 'enter your email'), 'Password' (placeholder: 'enter your password'), and 'Confirm Password' (placeholder: 'enter your password'). Below the 'Confirm Password' field is a small text note: 'Make sure your password strong'. At the bottom right is a 'SignUp' button. At the bottom left is a link that says 'LOGIN'.

Dashboard

[Logout](#)[HOME](#) [VENUES](#) [BLOG](#) [ENQUIRY](#)

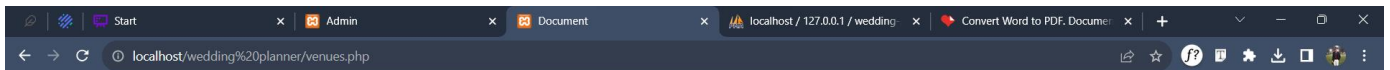
Grand Ballroom

Our spectacular Art Deco style Grand Ballroom effortlessly weaves historic glamour with modern style. Once home to candle lit evenings and grand orchestras, this opulent, boutique style ballroom is the perfect venue for your next function. Natural light floods the space, illuminating polished wooden floors, tailored fittings, and extravagant chandeliers.

Activate Windows

Go to Settings to activate Windows.

Venues

[Logout](#)[HOME](#) [VENUES](#) [BLOG](#) [ENQUIRY](#)

Indoore venue

Lorem ipsum dolor sit amet, consectetur adipiscing elit, sed do eiusmod tempor incididunt ut labore et dolore magna aliqua. Ut enim ad minim veniam, quis nostrud exercitation ullamco laboris nisi ut aliquip ex ea commodo consequat. Duis aute irure dolor i

[Book Now](#)

garden venue

Lorem ipsum dolor sit amet, consectetur adipiscing elit, sed do eiusmod tempor incididunt ut labore et dolore magna aliqua. Ut enim ad minim veniam, quis nostrud exercitation ullamco laboris nisi ut aliquip ex ea commodo consequat. Duis aute irure dolor i

[Book Now](#)

outdoore venue

Lorem ipsum dolor sit amet, consectetur adipiscing elit, sed do eiusmod tempor incididunt ut labore et dolore magna aliqua. Ut enim ad minim veniam, quis nostrud exercitation ullamco laboris nisi ut aliquip ex ea commodo consequat. Duis aute irure dolor i

[Book Now](#)

beach side venue

Lorem ipsum dolor sit amet, consectetur adipiscing elit, sed do eiusmod tempor incididunt ut labore et dolore magna aliqua. Ut enim ad

[Book Now](#)

Booking Form

Wedding Package Form X

Name:

Phone Number:

Email:

Number of Rooms Needed:

Number of Attendees:

Function Start Date: **Function End Date:**

Comments:

Activate Windows
Go to Settings to activate Windows.

Enquiry Page



HOME VENUES BLOG ENQUIRY

Last Name:

Phone Number:

Email:

Number of Attendees:

Comapny Name:

Activate Windows
Go to Settings to activate Wind

❖ References :-

- ⇒ https://sorrento.intercontinental.com/events-and-wedding?gclid=CjwKCAjwтуOIbhBREiwA7agf1m3NM9ewl0XQPMuFw6mgKO_kFvTirAoXX37YktUtjihG-Z6hUibCLRoCfLAQAvD_BwE
- ⇒ <https://www.w3schools.com/php/default.asp>
- ⇒ <https://www.yahoobaba.net/courses/php>
- ⇒ <https://getbootstrap.com/docs/5.3/getting-started/introduction>