



# SALES DASHBOARD

2019



CITY

All



34,492.04K  
REVENUE



209.08K  
SALES QTY



58.83%  
PROFIT MARGIN

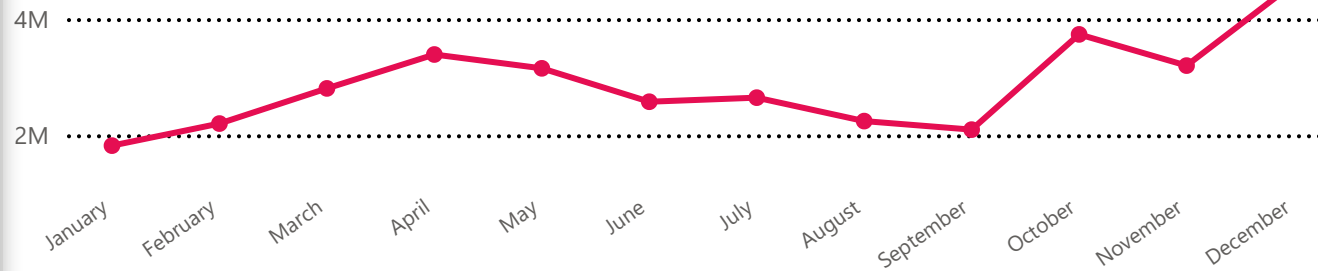
PRODUCT

All

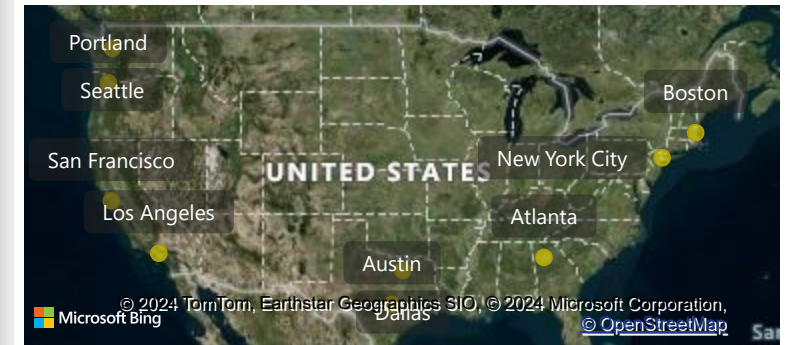
MONTHS

- ☐ January
- ☐ February
- ☐ March
- ☐ April
- ☐ May
- ☐ June

Sales by Month



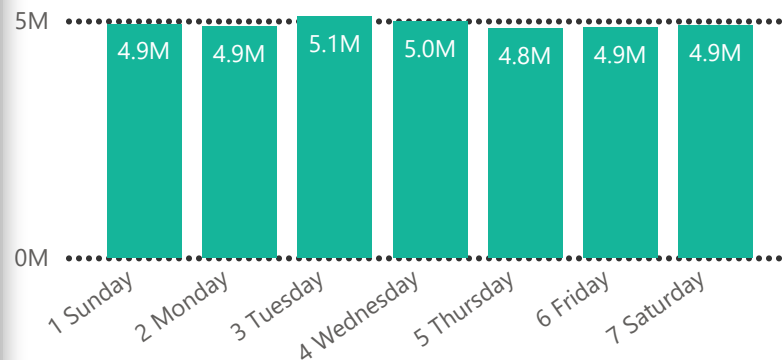
Top 5 Cities by Sales




DAY

- ☐ 1 Sunday
- ☐ 2 Monday
- ☐ 3 Tuesday
- ☐ 4 Wednesday
- ☐ 5 Thursday
- ☐ 6 Friday
- ☐ 7 Saturday

Weekly Sales Distribution by Weekday



Top 5 Products By Sales Count



Top 5 Best Selling Products

