

Cucumber Report

Jul 26, 2023, 1:40:08 PM

Start : Jul 26, 1:40:01.526 PM

End : Jul 26, 1:40:01.642 PM

Duration : 0.116 s

Features

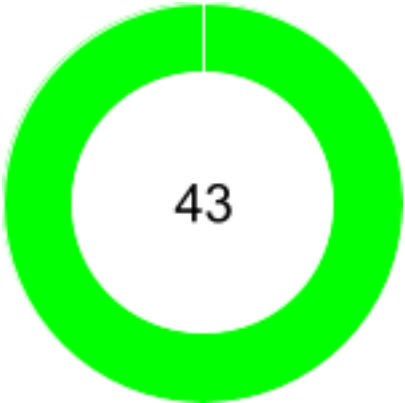
Scenarios

Steps

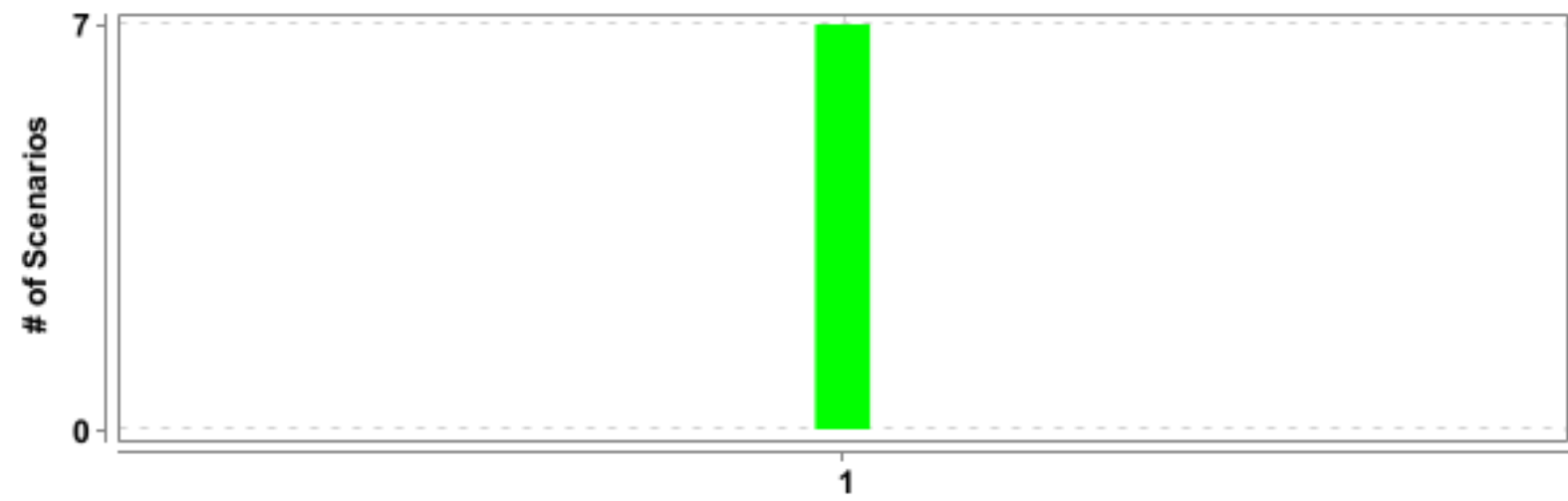
PASSED - 1
FAILED - 0
SKIPPED - 0

PASSED - 7
FAILED - 0
SKIPPED - 0

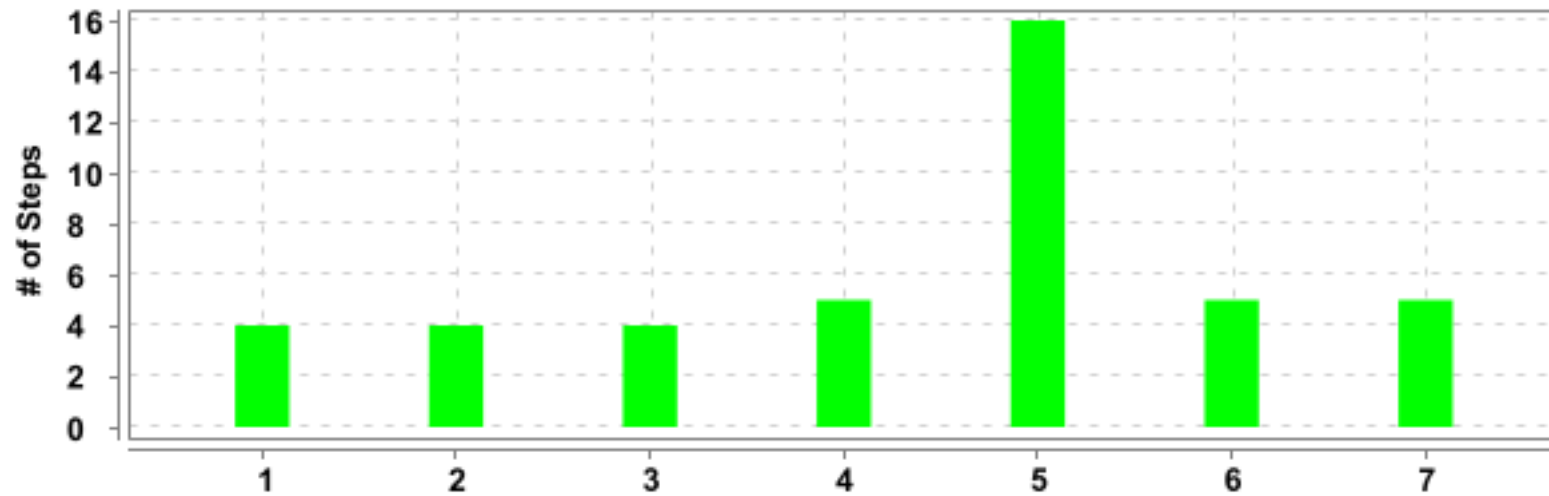
PASSED - 43
FAILED - 0
SKIPPED - 0



Feature		Scenario				Step			
Name	Duration	T	P	F	S	T	P	F	S
<u>Account Information of Cyclos Web Application</u>	0.116 s	7	7	0	0	43	43	0	0


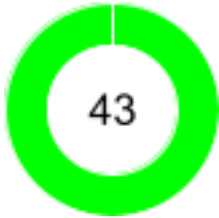


#	Feature Name	T	P	F	S	Duration
1	<u>Account Information of Cyclos Web Application</u>	7	7	0	0	0.116 s

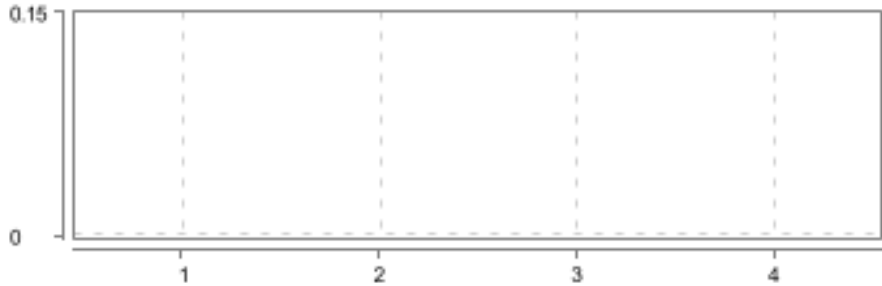



#	Feature Name	Scenario Name	T	P	F	S	Duration
1	<u>Account Information of Cyclos Web Application</u>	<u>User check the account summary</u>	4	4	0	0	0.018 s
2		<u>user check the current balance</u>	4	4	0	0	0.003 s
3		<u>user should check the payment history</u>	4	4	0	0	0.003 s
4		<u>print and export payments</u>	5	5	0	0	0.003 s
5		<u>Search history</u>	16	16	0	0	0.006 s
6		<u>View Payment Details</u>	5	5	0	0	0.004 s
7		<u>Print Payment Details</u>	5	5	0	0	0.002 s

Account Information of Cyclos Web Application

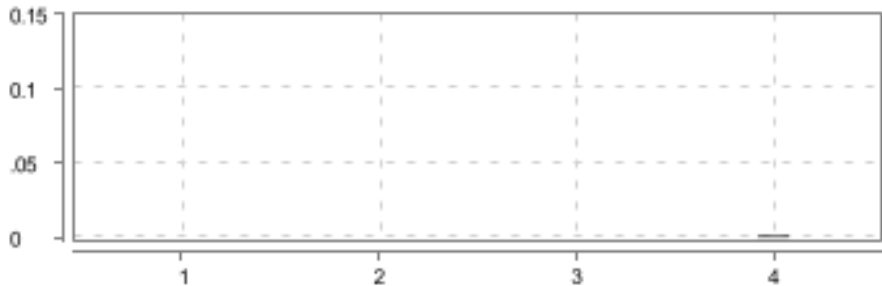

PASSED	DURATION - 0.116 s	Scenarios		Steps	
/ 1:40:01.526 PM // 1:40:01.642 PM /		Total - 7		Total - 43	
		Pass - 7		Pass - 43	
		Fail - 0		Fail - 0	
		Skip - 0		Skip - 0	

User check the account summary

PASSED	DURATION - 0.018 s		Steps	
/ 1:40:01.531 PM // 1:40:01.549 PM /			Total - 4	
Account Information of Cyclos Web Application			Pass - 4	
			Fail - 0	
			Skip - 0	

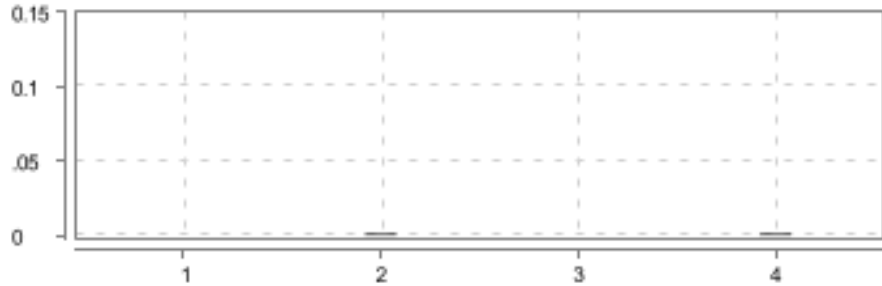

#	Step / Hook Details	Status	Duration
1	And user should give valid username and password	PASSED	0.000 s
2	And user should click submit	PASSED	0.000 s
3	Then user click the banking menu	PASSED	0.000 s
4	Then click the Member Account	PASSED	0.000 s

user check the current balance

PASSED	DURATION - 0.003 s		Steps	
/ 1:40:01.566 PM // 1:40:01.569 PM /			Total - 4	
Account Information of Cyclos Web Application			Pass - 4	
			Fail - 0	
			Skip - 0	

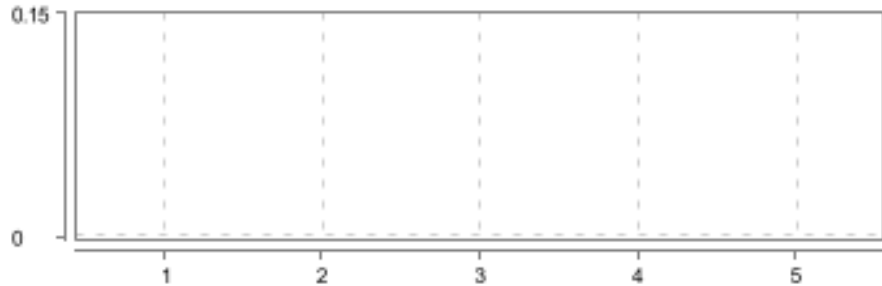

#	Step / Hook Details	Status	Duration
1	And user should give valid username and password	PASSED	0.000 s
2	And user should click submit	PASSED	0.000 s
3	Then user click the banking menu	PASSED	0.000 s
4	Then check member account balance	PASSED	0.001 s

user should check the payment history

PASSED	DURATION - 0.003 s		Steps Total - 4 Pass - 4 Fail - 0 Skip - 0	
/ 1:40:01.580 PM // 1:40:01.583 PM /				
Account Information of Cyclos Web Application				

#	Step / Hook Details	Status	Duration
1	And user should give valid username and password	PASSED	0.000 s
2	And user should click submit	PASSED	0.001 s
3	Then user click the banking menu	PASSED	0.000 s
4	Then click on notifications	PASSED	0.001 s

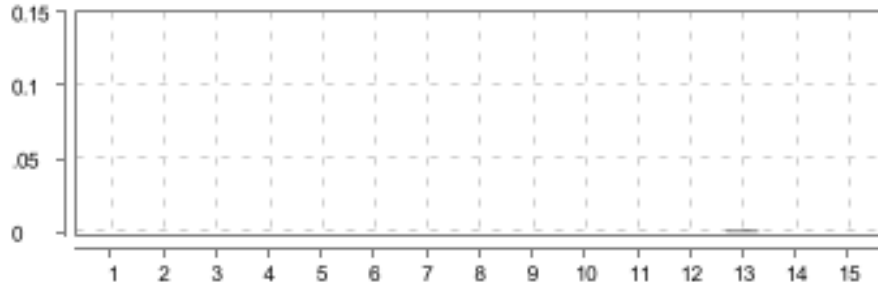
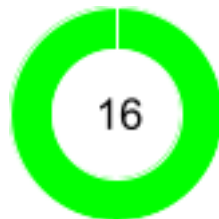
print and export payments

PASSED		DURATION - 0.003 s			Steps Total - 5 Pass - 5 Fail - 0 Skip - 0	
/ 1:40:01.593 PM // 1:40:01.596 PM /						
Account Information of Cyclos Web Application						

#	Step / Hook Details	Status	Duration
1	And user should give valid username and password	PASSED	0.000 s
2	And user should click submit	PASSED	0.000 s

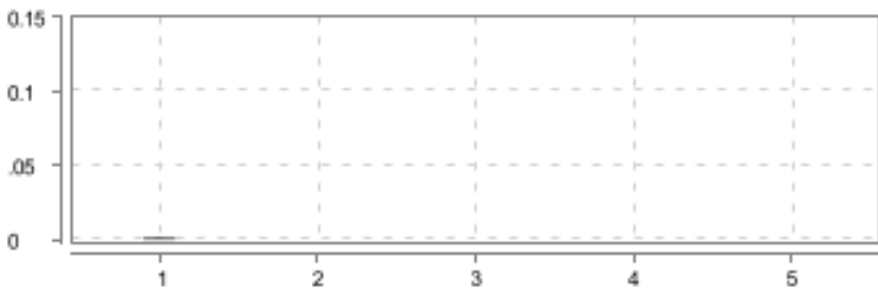

#	Step / Hook Details	Status	Duration
3	Then user click the banking menu	PASSED	0.000 s
4	And click anyone account summary	PASSED	0.000 s
5	Then user should click print button	PASSED	0.000 s

Search history

PASSED	DURATION - 0.006 s		Steps Total - 16 Pass - 16 Fail - 0 Skip - 0	
/ 1:40:01.610 PM // 1:40:01.616 PM /				
Account Information of Cyclos Web Application				

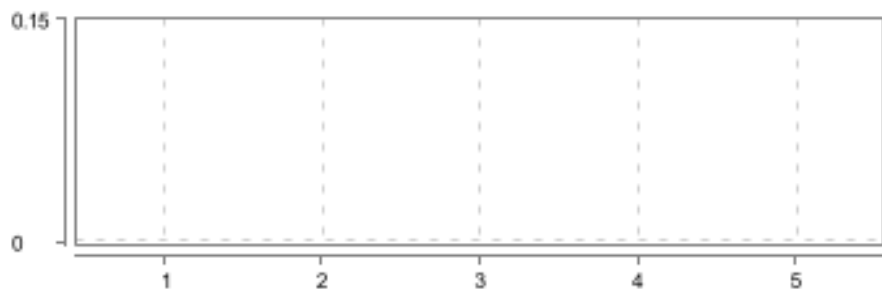

#	Step / Hook Details	Status	Duration
1	And user should give valid username and password	PASSED	0.000 s
2	And user should click submit	PASSED	0.000 s
3	Then user click the banking menu	PASSED	0.000 s
4	And click on the Showfilter button	PASSED	0.000 s
5	And Select the pickfromyourcontactlist on book icon	PASSED	0.000 s
6	And user click anyone from the select a contact	PASSED	0.000 s
7	Then click on the period menu	PASSED	0.000 s
8	And Select any oneoption	PASSED	0.000 s
9	Then select the description enter the content	PASSED	0.000 s
10	And click on the From amount Enter the amount	PASSED	0.000 s
11	Then click the filter option	PASSED	0.000 s
12	And Select anyone Option	PASSED	0.000 s
13	Then click the Direction option	PASSED	0.001 s
14	And Select anyone Option in direction	PASSED	0.000 s
15	And click the orderBy option	PASSED	0.000 s
16	Then Select anyone from orderby	PASSED	0.000 s

View Payment Details

<div>PASSED</div>	<div>DURATION - 0.004 s</div>	<div></div>	<div>Steps</div> <div>Total - 5</div> <div>Pass - 5</div> <div>Fail - 0</div> <div>Skip - 0</div>	<div></div>
<div>/ 1:40:01.627 PM // 1:40:01.631 PM /</div>				
<div>Account Information of Cyclos Web Application</div>				

#	Step / Hook Details	Status	Duration
1	And user should give valid username and password	PASSED	0.001 s
2	And user should click submit	PASSED	0.000 s
3	Then user click the banking menu	PASSED	0.000 s
4	When click anyone from the Account Summary	PASSED	0.000 s
5	Then payment Details will be Appear to User	PASSED	0.000 s

Print Payment Details

<div>PASSED</div>	<div>DURATION - 0.002 s</div>		<div>Steps</div> <div>Total - 5</div> <div>Pass - 5</div> <div>Fail - 0</div> <div>Skip - 0</div>	
/ 1:40:01.640 PM // 1:40:01.642 PM /				
Account Information of Cyclos Web Application				

#	Step / Hook Details	Status	Duration
1	And user should give valid username and password	PASSED	0.000 s
2	And user should click submit	PASSED	0.000 s
3	Then user click the banking menu	PASSED	0.000 s
4	When click anyone from Account Summary	PASSED	0.000 s
5	Then click on the print button in the transferDetails	PASSED	0.000 s