

# Credit Card Transaction Report

Low

Medium

High

Week\_Start\_Date

All

Silver

Blue

Gold

Platinum

Total Revenue

55M

Total Interest

7.84M

Total Amount

45M

Total Count

656K

F

M

Q4

Q3

Q2

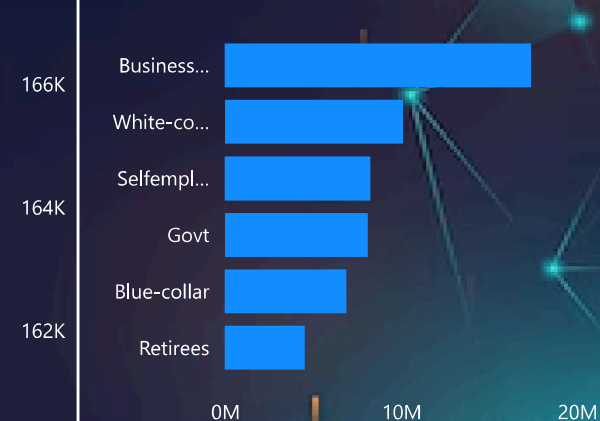
Q1

Card Type	Total Revenue	Total tran. count	Total Interest_Earned
Blue	46139398	581338	64,95,887.74
Silver	5586332	48599	8,12,081.28
Gold	2454072	18224	3,73,784.16
Platinum	1135608	7490	1,61,629.05
<b>Total</b>	<b>55315410</b>	<b>655651</b>	<b>78,43,382.23</b>

Total Revenue and Total Transaction Count by Qtr




Revenue by Customer Job



Revenue by Expenditure type



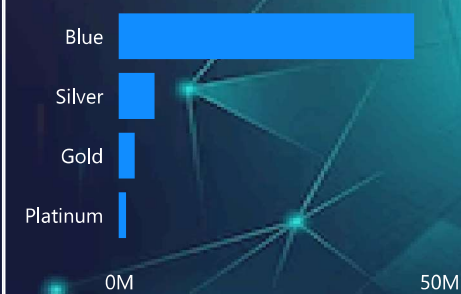
Revenue by Education level



Revenue by User chip



Revenue by Card Type



# Credit Card Customer Report

Total Revenue

55M

Total Interest

7.84M

Income

576M

CSS

3.19

Low

Medium

High

Silver

Blue

Gold

Platinum

Q4

Q3

Q2

Q1

Week\_Start\_Date

All

M

F

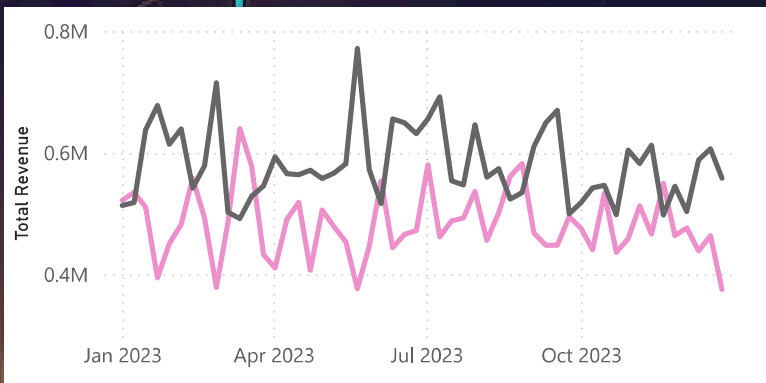
30M

25M

Chip

Online

Swipe




Customer_Job	Total Revenue	Sum of Income	Total Interest_Earned
Businessman	17387832	186959919	25,39,390.31
White-collar	10114656	103930055	14,41,073.93
Govt	8111701	88773989	11,60,016.37
Selfemployeed	8261758	75313288	11,19,741.81
Blue-collar	6904279	72262158	9,52,800.57
Retirees	4535184	48675030	6,30,359.24
Total	55315410	575914439	78,43,382.23

## Revenue by Age Group



## Revenue by State




## Revenue by status



## Revenue by Dependent



## Revenue by Education level



## Revenue by Income Group

