

[QATC-829977] Search: Find an uploaded recipe: There is no result for searching with an ingredient name Created: 10/Jan/24 Updated: 12/Jan/24 Resolved: 12/Jan/24	
Status:	Resolved
Project:	Training Center
Component/s:	Forkify
Affects Version/s:	1.0
Fix Version/s:	None
Security Level:	Leads and Reporter only (Security level Leads and Reporter)

Type:	Bug	Priority:	Major
Reporter:	Dipa Ghosh	Assignee:	Unassigned
Resolution:	Fixed	Votes:	0
Labels:	None		
Remaining Estimate:	Not Specified		
Time Spent:	Not Specified		
Original Estimate:	Not Specified		
Environment:	OS: Windows 11 Home 22H2 (64 bit) Browser: Google Chrome - Version -119.0.6045.200 (Official Build) (64-bit)		

Attachments:	Expected_Record_Bug_6.mp4 Screen_Record_Bug_6.mp4 Windows11_Google Chrome_1.0_Bug_6.png
Severity/Importance:	3-Average
Error Type:	Functional

Description

Steps to reproduce:
<div><div>1. Open https://forkify.qa-academy.eu/</div><div>2. Type 'Tomato' that used in any uploaded recipe(Soya Mutton)</div><div>3. Pay attention to the result</div></div>
Actual result: There is no result for searching with an ingredient name. Please see Windows11_Google Chrome_1.0_Bug_6.png
Expected result: 'Soya Mutton' recipe should be displayed as 'Tomato' ingredient used in it. Please see Expected_Record_Bug_6.mp4



[QATC-830125] Add recipe: A recipe is uploaded after creating thirty recipes Created: 11/Jan/24 Updated: 12/Jan/24 Resolved: 12/Jan/24	
Status:	Resolved
Project:	Training Center
Component/s:	Forkify
Affects Version/s:	1.0
Fix Version/s:	None
Security Level:	Leads and Reporter only (Security level Leads and Reporter)

Type:	Bug	Priority:	Major
Reporter:	Dipa Ghosh	Assignee:	Unassigned
Resolution:	Fixed	Votes:	0
Labels:	None		
Remaining Estimate:	Not Specified		
Time Spent:	Not Specified		
Original Estimate:	Not Specified		
Environment:	OS: Windows 11 Home 22H2 (64 bit) Browser: Google Chrome - Version -119.0.6045.200 (Official Build) (64-bit)		

Attachments:	Windows11_Google Chrome_1.0_Bug_29.mp4 Windows11_Google Chrome_1.0_Bug_29.png
Severity/Importance:	3-Average
Error Type:	Functional

Description

Steps to reproduce:

1. Open <https://forkify.qa-academy.eu/>

2. Click on "ADD RECIPE".

3. Fill in the mandatory fields.


4. Click on "UPLOAD"

5. Pay attention to the result.

Actual result: A recipe is uploaded after creating thirty recipes. Please see [Windows11_Google Chrome_1.0_Bug_29.png](#)

Expected result: After created thirty recipes, new recipes should not be able to be uploaded as per the limitations.

❖❖❖

[QATC-830117] Add recipe: Prep time: There is no option for displays and take input in hours Created: 11/Jan/24 Updated: 12/Jan/24 Resolved: 12/Jan/24			
Status:	Resolved		
Project:	Training Center		
Component/s:	Forkify		
Affects Version/s:	1.0		
Fix Version/s:	None		
Security Level:	Leads and Reporter only (Security level Leads and Reporter)		
Type:	Bug	Priority:	Major
Reporter:	Dipa Ghosh	Assignee:	Unassigned
Resolution:	Fixed	Votes:	0
Labels:	None		
Remaining Estimate:	Not Specified		
Time Spent:	Not Specified		
Original Estimate:	Not Specified		
Environment:	OS: Windows 11 Home 22H2 (64 bit) Browser: Google Chrome - Version -119.0.6045.200 (Official Build) (64-bit)		
Attachments:	 Windows11_Google Chrome_1.0_Bug_27.mp4		
Severity/Importance:	3-Average		
Error Type:	Functional		

Description

Steps to reproduce:

1. Open <https://forkify.qa-academy.eu/>

2. Click on "ADD RECIPE".

3. Type "70" in prep time along with other mandatory fields.

4. Click on "UPLOAD"

5. Pay attention to the result.

Actual result: There is no option for displays and take input in hours. Please see [Windows11_Google Chrome_1.0_Bug_27.mp4](#)

Expected result: There should be options for taking and displays time in hours. The prep time only shows and takes time for minutes.

❖❖❖

[QATC-830105] Add recipe: URL: There is no error message for inputting numbers Created: 11/Jan/24 Updated: 12/Jan/24 Resolved: 12/Jan/24	
Status:	Resolved
Project:	Training Center
Component/s:	Forkify
Affects Version/s:	1.0
Fix Version/s:	None
Security Level:	Leads and Reporter only (Security level Leads and Reporter)

Actual result: After uploading 500 characters, modules are not displayed and blocked. Please see [Windows11_Google Chrome_1.0_Bug_21.mp4](#)

Expected result: Modules should be displayed, and application should not be blocked after uploading a recipe.

Additional information: The same thing also happens for title, URL, Image URL and for publisher name.



[QATC-830049] [Add recipe: Recipe data and ingredients: There is no red asterisk for filling out mandatory fields](#) Created: 10/Jan/24 Updated: 12/Jan/24 Resolved: 12/Jan/24

Status:	Resolved
Project:	Training Center
Component/s:	Forkify
Affects Version/s:	1.0
Fix Version/s:	None
Security Level:	Leads and Reporter only (Security level Leads and Reporter)

Type:	Bug	Priority:	Major
Reporter:	Dipa Ghosh	Assignee:	Unassigned
Resolution:	Fixed	Votes:	0
Labels:	None		
Remaining Estimate:	Not Specified		
Time Spent:	Not Specified		
Original Estimate:	Not Specified		
Environment:	OS: Windows 11 Home 22H2 (64 bit) Browser: Google Chrome - Version -119.0.6045.200 (Official Build) (64-bit)		

Attachments:	Screen_Record_Bug_13.mp4 Windows11_Google Chrome_1.0_Bug_13.png
Severity/Importance:	3-Average
Error Type:	Functional

Description

Steps to reproduce:

- 1. Open <https://forkify.qa-academy.eu/>
- 2. Click on "ADD RECIPE"
- 3. Pay attention to the result

Actual result: There is no red asterisk for filling out mandatory fields. Please see [Screen_Record_Bug_13.mp4](#)



Expected result: There should be a red asterisk for filling out mandatory fields.



[QATC-830045] [Add recipe: Prep time: Editing servings, the order of the alphabets of "MINUTES" spelling changes](#) Created: 10/Jan/24 Updated: 12/Jan/24 Resolved: 12/Jan/24

Status:	Resolved
Project:	Training Center
Component/s:	Forkify
Affects Version/s:	1.0
Fix Version/s:	None
Security Level:	Leads and Reporter only (Security level Leads and Reporter)





Type:	Bug	Priority:	Major
Reporter:	Dipa Ghosh	Assignee:	Unassigned
Resolution:	Fixed	Votes:	0
Labels:	None		
Remaining Estimate:	Not Specified		
Time Spent:	Not Specified		

Original Estimate:	Not Specified
Environment:	OS: Windows 11 Home 22H2 (64 bit) Browser: Google Chrome - Version -119.0.6045.200 (Official Build) (64-bit)
Attachments:	 Screen_Record_Bug_12.mp4  Screen_Record_Bug_12(2).mp4
Severity/Importance:	4-Minor
Error Type:	Functional

Description
<p>Steps to reproduce:</p> <ol style="list-style-type: none">1. Open https://forkify.qa-academy.eu/2. Type H in search module to find an already uploaded recipe named "HONKONG NOODLES"3. Click on "HONGKONG NOODLES"4. Pay attention to the "Prep time" option <p>Actual result: Editing servings, the order of the alphabets of "MINUTES" spelling changes. Please see Screen_Record_Bug_12.mp4</p> <p>Expected result: The order of the alphabets of "MINUTES" spelling should not be changed.</p> <p>Additional Information: The same thing happens to bookmarking and unbookmarking a recipe. Please see Screen_Record_Bug_12(2).mp4</p>

[QATC-830001] Add Recipe: delete ingredients: There is no option after uploading recipes once Created: 10/Jan/24 Updated: 12/Jan/24 Resolved: 12/Jan/24	
Status:	Resolved
Project:	Training Center
Component/s:	Forkify
Affects Version/s:	1.0
Fix Version/s:	None
Security Level:	Leads and Reporter only (Security level Leads and Reporter)

Type:	Bug	Priority:	Major
Reporter:	Dipa Ghosh	Assignee:	Unassigned
Resolution:	Fixed	Votes:	0
Labels:	None		
Remaining Estimate:	Not Specified		
Time Spent:	Not Specified		
Original Estimate:	Not Specified		
Environment:	OS: Windows 11 Home 22H2 (64 bit) Browser: Google Chrome - Version -119.0.6045.200 (Official Build) (64-bit)		

Attachments:	 as_per_requirement_bug11(1).png  as_per_requirement_bug11(2).png  Screen_Record_Bug_11(1).mp4  Screen_Record_Bug_11(2).mp4
Severity/Importance:	2-Major
Error Type:	Functional

Description
<p>Steps to reproduce:</p> <ol style="list-style-type: none">1. Open https://forkify.qa-academy.eu/2. Type H in search module to find an already uploaded recipe named "HONKONG NOODLES"3. Click on "HONGKONG NOODLES"4. Pay attention to the "RECIPE INGREDIENTS" option <p>Actual result: There is no option after uploading recipes once. Please see Screen_Record_Bug_11(1).mp4</p> <p>Expected result: There should be an option to remove more ingredients after uploading recipes once as per requirements. Please see as_per_requirement_bug11(1).png</p> <p>Additional Information: The same thing also happened to add decrease preparation time as per requirements. Please see Screen_Record_Bug_11(2).mp4 and as_per_requirement_bug11(2).png</p>

[QATC-829999] Add Recipe: new ingredients: There is no option to add after uploading recipes once Created: 10/Jan/24 Updated: 12/Jan/24 Resolved: 12/Jan/24	
Status:	Resolved
Project:	Training Center
Component/s:	Forkify
Affects Version/s:	1.0
Fix Version/s:	None
Security Level:	Leads and Reporter only (Security level Leads and Reporter)

Type:	Bug	Priority:	Major
Reporter:	Dipa Ghosh	Assignee:	Unassigned
Resolution:	Fixed	Votes:	0
Labels:	None		
Remaining Estimate:	Not Specified		
Time Spent:	Not Specified		
Original Estimate:	Not Specified		
Environment:	OS: Windows 11 Home 22H2 (64 bit) Browser: Google Chrome - Version -119.0.6045.200 (Official Build) (64-bit)		

Attachments:	As_Per_Requirement_Bug10(1).png As_Per_Requirement_Bug10(2).png Screen_Record_Bug_10(1).mp4 Screen_Record_Bug_10(2).mp4
Severity/Importance:	2-Major
Error Type:	Functional

Description

Steps to reproduce:

1. Open <https://forkify.qa-academy.eu/>
2. Type H in search module to find an already uploaded recipe named "HONKONG NOODLES"
3. Click on "HONGKONG NOODLES"
4. Pay attention to the "RECIPE INGEDIENTS" option

Actual result: There is no option to add after uploading recipes once. Please see [Screen_Record_Bug_10\(1\).mp4](#)

Expected result: There should be an option to add more ingredients after uploading recipes once as per requirements. Please see [As_Per_Requirement_Bug10\(1\).png](#)



Additional Information: The same thing also happened to add more preparation time as per requirements. Please see [Screen_Record_Bug_10\(2\).mp4](#) and [As_Per_Requirement_Bug10\(2\).png](#)




[QATC-829978] Add recipe: Bookmarks: After uploading a recipe, it automatically bookmarked it Created: 10/Jan/24 Updated: 12/Jan/24 Resolved: 12/Jan/24	
Status:	Resolved
Project:	Training Center
Component/s:	Forkify
Affects Version/s:	1.0
Fix Version/s:	None
Security Level:	Leads and Reporter only (Security level Leads and Reporter)

Type:	Bug	Priority:	Major
Reporter:	Dipa Ghosh	Assignee:	Unassigned
Resolution:	Fixed	Votes:	0
Labels:	None		
Remaining Estimate:	Not Specified		
Time Spent:	Not Specified		


Original Estimate:	Not Specified
Environment:	OS: Windows 11 Home 22H2 (64 bit) Browser: Google Chrome - Version -119.0.6045.200 (Official Build) (64-bit)


Attachments:	 Screen_Record_Bug_7.mp4  Windows11_Google Chrome_1.0_Bug_7.png
Severity/Importance:	3-Average
Error Type:	Functional

Description
<p>Steps to reproduce:</p> <ol style="list-style-type: none">1. Open https://forkify.qa-academy.eu/2. Click "ADD RECIPE".3. Fill the fields of "RECIPE DATA"4. Click "UPLOAD".5. Pay attention to the "BOOKMARKS". <p>Actual result: After uploading a recipe, it automatically bookmarked it. Please see Screen_Record_Bug_7.mp4</p> <p>Expected result: Recipes should not be automatically added to bookmarks after uploading. Only the user should be able to do it.</p>

[QATC-829954] User authentication: There are no options for user login, logout and registration Created: 09/Jan/24 Updated: 12/Jan/24 Resolved: 12/Jan/24	
Status:	Resolved
Project:	Training Center
Component/s:	Forkify
Affects Version/s:	1.0
Fix Version/s:	None
Security Level:	Leads and Reporter only (Security level Leads and Reporter)

Type:	Bug	Priority:	Major
Reporter:	Dipa Ghosh	Assignee:	Unassigned
Resolution:	Fixed	Votes:	0
Labels:	None		
Remaining Estimate:	Not Specified		
Time Spent:	Not Specified		
Original Estimate:	Not Specified		
Environment:	OS: Windows 11 Home 22H2 (64 bit) Browser: Google Chrome - Version -119.0.6045.200 (Official Build) (64-bit)		


Attachments:	 Windows11_Google Chrome_1.0_Bug_5.png
Severity/Importance:	3-Average
Error Type:	GUI

Description
<p>Steps to reproduce:</p> <ol style="list-style-type: none">1. Open https://forkify.qa-academy.eu/2. Pay attention to the application <p>Actual result: There is no options for user login, logout and registration. Please see Windows11_Google Chrome_1.0_Bug_5.png</p> <p>Expected result: There should be options for user login, logout and registration.</p>

[QATC-829952] Recipe: There is no list for uploaded recipes Created: 09/Jan/24 Updated: 12/Jan/24 Resolved: 12/Jan/24
--

Status:	Resolved
Project:	Training Center
Component/s:	Forkify
Affects Version/s:	1.0
Fix Version/s:	None
Security Level:	Leads and Reporter only (Security level Leads and Reporter)

Type:	Bug	Priority:	Major
Reporter:	Dipa Ghosh	Assignee:	Unassigned
Resolution:	Fixed	Votes:	0
Labels:	None		
Remaining Estimate:	Not Specified		
Time Spent:	Not Specified		
Original Estimate:	Not Specified		
Environment:	OS: Windows 11 Home 22H2 (64 bit) Browser: Google Chrome - Version -119.0.6045.200 (Official Build) (64-bit)		


Attachments:	 Windows11_Google Chrome_1.0_Bug_4.png
Severity/Importance:	3-Average
Error Type:	GUI

Description
Steps to reproduce: <ul style="list-style-type: none">1. Open https://forkify.qa-academy.eu/2. Pay attention to the application
Actual result: There is no list for uploaded recipes. Please see Windows11_Google Chrome_1.0_Bug_4.png
Expected result: There should be a list of all uploaded recipes.

--

[QATC-830129] Add recipe: There is no error message for uploading recipes after created thirty recipes Created: 11/Jan/24 Updated: 12/Jan/24 Resolved: 12/Jan/24	
Status:	Resolved
Project:	Training Center
Component/s:	Forkify
Affects Version/s:	1.0
Fix Version/s:	None
Security Level:	Leads and Reporter only (Security level Leads and Reporter)

Type:	Bug	Priority:	Major
Reporter:	Dipa Ghosh	Assignee:	Unassigned
Resolution:	Duplicate	Votes:	0
Labels:	None		
Remaining Estimate:	Not Specified		
Time Spent:	Not Specified		
Original Estimate:	Not Specified		
Environment:	OS: Windows 11 Home 22H2 (64 bit) Browser: Google Chrome - Version -119.0.6045.200 (Official Build) (64-bit)		

Attachments:	 Windows11_Google Chrome_1.0_Bug_30.mp4
Severity/Importance:	3-Average
Error Type:	Functional

Description
Steps to reproduce: <ul style="list-style-type: none">1. Open https://forkify.qa-academy.eu/

2. Click on "ADD RECIPE".
3. Fill in the mandatory fields.
4. Click on "UPLOAD"
5. Pay attention to the result.

Actual result: There is no error message for uploading recipes after thirty recipes. Please see [Windows11_Google Chrome_1.0_Bug_30.mp4](#)

Expected result: After created thirty recipes, there should be an error message to upload new recipes as per the limitations.



[QATC-830094] [Add recipe: URL: 123\(number\) is accepted](#) Created: 11/Jan/24 Updated: 12/Jan/24 Resolved: 12/Jan/24

Status:	Resolved
Project:	Training Center
Component/s:	Forkify
Affects Version/s:	1.0
Fix Version/s:	None
Security Level:	Leads and Reporter only (Security level Leads and Reporter)

Type:	Bug	Priority:	Major
Reporter:	Dipa Ghosh	Assignee:	Unassigned
Resolution:	Duplicate	Votes:	0
Labels:	None		
Remaining Estimate:	Not Specified		
Time Spent:	Not Specified		
Original Estimate:	Not Specified		
Environment:	OS: Windows 11 Home 22H2 (64 bit) Browser: Google Chrome - Version -119.0.6045.200 (Official Build) (64-bit)		

Attachments:	Windows11_Google Chrome_1.0_Bug_22.mp4 Windows11_Google Chrome_1.0_limitation_Bug_22.png
Severity/Importance:	3-Average
Error Type:	Functional

Description

Steps to reproduce:

1. Open <https://forkify.qa-academy.eu/>
2. Click on "ADD RECIPE"
3. Type "123" in URL along with other mandatory fields
4. Pay attention to the result

Actual result: 123(number) is accepted. Please see [Windows11_Google Chrome_1.0_Bug_22.mp4](#)

Expected result: Numbers should not be accepted for URL as per provided limitations. Please see [Windows11_Google Chrome_1.0_limitation_Bug_22.png](#)

Additional information: The same thing also happens for Image URL.



[QATC-830089] [ADD RECIPE: Title:473 characters are accepted](#) Created: 11/Jan/24 Updated: 12/Jan/24 Resolved: 12/Jan/24

Status:	Resolved
Project:	Training Center
Component/s:	Forkify
Affects Version/s:	1.0
Fix Version/s:	None
Security Level:	Leads and Reporter only (Security level Leads and Reporter)

Type:	Bug	Priority:	Major
-------	-----	-----------	-------

5. Pay attention to the result

Actual result: 900 minutes are accepted. Please see [Windows11_Google Chrome_1.0_Bug_17.mp4](#)[📎] and [Windows11_Google Chrome_1.0_Bug_17.png](#)[📎]

Expected result: More than 10 hours(600 minutes) should not be accepted as per provided limitations. Please see [Windows11_Google Chrome_1.0_limitation_Bug_17.png](#)[📎]



[QATC-829929] [Search: By double clicked, continuous laoding appeared](#) Created: 09/Jan/24 Updated: 12/Jan/24 Resolved: 12/Jan/24

Status:	Resolved
Project:	Training Center
Component/s:	Forkify
Affects Version/s:	1.0
Fix Version/s:	None
Security Level:	Leads and Reporter only (Security level Leads and Reporter)

Type:	Bug	Priority:	Major
Reporter:	Dipa Ghosh	Assignee:	Unassigned
Resolution:	FAD	Votes:	0
Labels:	None		
Remaining Estimate:	Not Specified		
Time Spent:	Not Specified		
Original Estimate:	Not Specified		
Environment:	OS: Windows 11 Home 22H2 (64 bit) Browser: Google Chrome - Version -119.0.6045.200 (Official Build) (64-bit)		

Attachments:	Screen_Record_Bug_3.mp4 Windows11_Google Chrome_1.0_Bug_3.png
Severity/Importance:	3-Average
Error Type:	Functional

Description

Steps to reproduce:

1. Open <https://forkify.qa-academy.eu/>
2. Double-click on the "Search" module.
3. Pay attention to its result.

Actual result: By double clicked, continuous laoding appeared. Please see [Windows11_Google Chrome_1.0_Bug_3.png](#)[📎]

Expected result: Continuous loading should not be happened after double clicked on it.

Additional information: The same thing happened for an empty search. Please see [Screen_Record_Bug_3.mp4](#)[📎]







[QATC-830070] [Search: There is no recipe found by inputting recipe titles](#) Created: 10/Jan/24 Updated: 12/Jan/24 Resolved: 12/Jan/24

Status:	Resolved
Project:	Training Center
Component/s:	Forkify
Affects Version/s:	1.0
Fix Version/s:	None
Security Level:	Leads and Reporter only (Security level Leads and Reporter)

Type:	Bug	Priority:	Major
Reporter:	Dipa Ghosh	Assignee:	Unassigned
Resolution:	FAD	Votes:	0
Labels:	None		

Remaining Estimate:	Not Specified
Time Spent:	Not Specified
Original Estimate:	Not Specified
Environment:	OS: Windows 11 Home 22H2 (64 bit) Browser: Google Chrome - Version -119.0.6045.200 (Official Build) (64-bit)


Attachments:	 as_per_requirement_Bug_14.png  Windows11_Google Chrome_1.0_Bug_14.mp4
Severity/Importance:	3-Average
Error Type:	Functional


Description
Steps to reproduce: <ol style="list-style-type: none">1. Open https://forkify.qa-academy.eu/2. TYPE full title of RECIPE "HONGKON NOODLES" and also separately type "HONKONG" and "NOODLES"3. Pay attention to the results. Actual result: There is no recipe found by inputting recipe titles. Please see Windows11_Google Chrome_1.0_Bug_14.mp4  Expected result: There should be displayed uploaded recipes by searching their titles as per requirement. Please see as_per_requirement_Bug_14.png 

[QATC-830122] Application: Scrolling: There is no option for horizontal scrolling Created: 11/Jan/24 Updated: 12/Jan/24 Resolved: 12/Jan/24	
Status:	Resolved
Project:	Training Center
Component/s:	Forkify
Affects Version/s:	1.0
Fix Version/s:	None
Security Level:	Leads and Reporter only (Security level Leads and Reporter)

Type:	Bug	Priority:	Major
Reporter:	Dipa Ghosh	Assignee:	Unassigned
Resolution:	FAD	Votes:	0
Labels:	None		
Remaining Estimate:	Not Specified		
Time Spent:	Not Specified		
Original Estimate:	Not Specified		
Environment:	OS: Windows 11 Home 22H2 (64 bit) Browser: Google Chrome - Version -119.0.6045.200 (Official Build) (64-bit)		



Attachments:	 Windows11_Google Chrome_1.0_Bug_28.png
Severity/Importance:	3-Average
Error Type:	GUI



Description
Steps to reproduce: <ol style="list-style-type: none">1. Open https://forkify.qa-academy.eu/2. Pay attention to the application Actual result: There is no option for horizontal scrolling. Please see Windows11_Google Chrome_1.0_Bug_28.png  Expected result: There should be an option for horizontal scrolling. As when inputting maximum length of title, publisher or any other field in add recipe, the full data is not displayed.

[QATC-830088] Search: Empty search is accepted Created: 11/Jan/24 Updated: 12/Jan/24 Resolved: 12/Jan/24	
Status:	Resolved
Project:	Training Center
Component/s:	Forkify
Affects Version/s:	1.0
Fix Version/s:	None
Security Level:	Leads and Reporter only (Security level Leads and Reporter)


Type:	Bug	Priority:	Major
Reporter:	Dipa Ghosh	Assignee:	Unassigned
Resolution:	FAD	Votes:	0
Labels:	None		
Remaining Estimate:	Not Specified		
Time Spent:	Not Specified		
Original Estimate:	Not Specified		
Environment:	OS: Windows 11 Home 22H2 (64 bit) Browser: Google Chrome - Version -119.0.6045.200 (Official Build) (64-bit)		

Attachments:	 Windows11_Google Chrome_1.0_Bug_19.mp4  Windows11_Google Chrome_1.0_limitation_Bug_19.png
Severity/Importance:	3-Average
Error Type:	Functional

Description
Steps to reproduce: <ol style="list-style-type: none"> 1. Open https://forkify.qa-academy.eu/ 2. Click on "SEARCH" without typing anything 3. Pay attention to the result Actual result: Empty search is accepted. Please see Windows11_Google Chrome_1.0_Bug_19.mp4  Expected result: Empty search should not be accepted as per provided limitations. Please see Windows11_Google Chrome_1.0_limitation_Bug_19.png 
❖ ❖ ❖

[QATC-829981] Home/Redirect module: There is no option to start again or go back to the homepage Created: 10/Jan/24 Updated: 12/Jan/24 Resolved: 12/Jan/24	
Status:	Resolved
Project:	Training Center
Component/s:	Forkify
Affects Version/s:	1.0
Fix Version/s:	None
Security Level:	Leads and Reporter only (Security level Leads and Reporter)

Type:	Bug	Priority:	Major
Reporter:	Dipa Ghosh	Assignee:	Unassigned
Resolution:	FAD	Votes:	0
Labels:	None		
Remaining Estimate:	Not Specified		
Time Spent:	Not Specified		
Original Estimate:	Not Specified		
Environment:	OS: Windows 11 Home 22H2 (64 bit) Browser: Google Chrome - Version -119.0.6045.200 (Official Build) (64-bit)		

Attachments:	 Windows11_Google Chrome_1.0_Bug_8.png
Severity/Importance:	3-Average
Error Type:	GUI

Description

Steps to reproduce:

- 1. Open <https://forkify.qa-academy.eu/>
- 2. Pay attention to the application

Actual result: There is no option to start again or go back to the homepage. Please see [Windows11_Google Chrome_1.0_Bug_8.png](#)


Expected result: There should be options for start again or go back to the homepage.



[QATC-829924] [Applications headline: // is displayed between the first two words](#) Created: 09/Jan/24 Updated: 12/Jan/24 Resolved: 12/Jan/24

Status:	Resolved		
Project:	Training Center		
Component/s:	Forkify		
Affects Version/s:	1.0		
Fix Version/s:	None		
Security Level:	Leads and Reporter only (Security level Leads and Reporter)		

Type:	Bug	Priority:	Major
Reporter:	Dipa Ghosh	Assignee:	Unassigned
Resolution:	FAD	Votes:	0
Labels:	None		
Remaining Estimate:	Not Specified		
Time Spent:	Not Specified		
Original Estimate:	Not Specified		
Environment:	OS: Windows 11 Home 22H2 (64 bit) Browser: Google Chrome - Version -119.0.6045.200 (Official Build) (64-bit)		

Attachments:	 Windows11_Google Chrome_1.0_Bug_2.png
Severity/Importance:	4-Minor
Error Type:	GUI

Description

Steps to reproduce:

- 1. Open <https://forkify.qa-academy.eu/>
- 2. Pay attention to the applications headline

Actual result: // is displayed between the first two words. Please see [Windows11_Google Chrome_1.0_Bug_2.png](#)

Expected result: No special character should be displayed in between the words of the applications headline.




[QATC-829917] [Search: 3dots\(...\) are displayed after the completed text](#) Created: 09/Jan/24 Updated: 12/Jan/24 Resolved: 12/Jan/24

Status:	Resolved		
Project:	Training Center		
Component/s:	Forkify		
Affects Version/s:	1.0		
Fix Version/s:	None		
Security Level:	Leads and Reporter only (Security level Leads and Reporter)		

Type:	Bug	Priority:	Major
Reporter:	Dipa Ghosh	Assignee:	Unassigned
Resolution:	FAD	Votes:	0
Labels:	None		

Remaining Estimate:	Not Specified
Time Spent:	Not Specified
Original Estimate:	Not Specified
Environment:	OS: Windows 11 Home 22H2 (64 bit) Browser: Google Chrome - Version -119.0.6045.200 (Official Build) (64-bit)

Attachments:	 Windows11_Google Chrome_1.0_Bug_1.png
Severity/Importance:	4-Minor
Error Type:	GUI


Description

Steps to reproduce:

1. Open <https://forkify.qa-academy.eu/>
2. Pay attention to the text of the "Search" module.






Actual result: 3dots(...) are displayed after the completed text. Please see [Windows11_Google Chrome_1.0_Bug_1.png](#)

Expected result: A dot or full stop should be put after the completed text. (Search over 1,000,000 recipes.)



[QATC-830085] ADD RECIPE: Prep time: 0 minute is accepted Created: 11/Jan/24 Updated: 12/Jan/24	
Status:	Open
Project:	Training Center
Component/s:	Forkify
Affects Version/s:	1.0
Fix Version/s:	None
Security Level:	Leads and Reporter only (Security level Leads and Reporter)

Type:	Bug	Priority:	Major
Reporter:	Dipa Ghosh	Assignee:	Unassigned
Resolution:	Unresolved	Votes:	0
Labels:	None		
Remaining Estimate:	Not Specified		
Time Spent:	Not Specified		
Original Estimate:	Not Specified		
Environment:	OS: Windows 11 Home 22H2 (64 bit) Browser: Google Chrome - Version -119.0.6045.200 (Official Build) (64-bit)		

Attachments:	 Windows11_Google Chrome_1.0_Bug_16.mp4  Windows11_Google Chrome_1.0_Bug_16(1).png  Windows11_Google Chrome_1.0_Bug_16(2).png  Windows11_Google Chrome_1.0_limitation_Bug_16(1).png  Windows11_Google Chrome_1.0_limitation_Bug_16(2).png
Severity/Importance:	3-Average
Error Type:	Functional

Description

Steps to reproduce:

1. Open <https://forkify.qa-academy.eu/>
2. Click on "ADD RECIPE"
3. Type "0" in prep time along with other mandatory fields
4. Click on "UPLOAD"
5. Pay attention to the result

Actual result: 0 minute is accepted. Please see [Windows11_Google Chrome_1.0_Bug_16.mp4](#) and [Windows11_Google Chrome_1.0_Bug_16\(1\).png](#)

Expected result: Less than 1 minute should not be accepted as per provided limitations. [Windows11_Google Chrome_1.0_limitation_Bug_16\(1\).png](#)

Additional information: The same thing also happens for servings, as 0 servings is not allowed as per the provided limitations. Please see [Windows11_Google Chrome_1.0_Bug_16\(2\).png](#) and [Windows11_Google Chrome_1.0_limitation_Bug_16\(2\).png](#)

Comments

Comment by [Dipa Ghosh](#) [12/Jan/24]

Summary:

add recipe: prep time: No validation message is displayed when entering less than one

Description :

Steps to reproduce:

- 1. Open <https://forkify.qa-academy.eu/>
- 2. Click on "ADD RECIPE"
- 3. Type "0" in prep time along with other mandatory fields
- 4. Click on "UPLOAD"
- 5. Pay attention to the result

Actual result: No validation message is displayed when entering less than one. Please see [Windows11_Google Chrome_1.0_Bug_16.mp4](#)

Expected result: There should be a validation message when entering less than one.

Additional Information: The same thing also happens for more than ten minutes.



[QATC-830097] [Add recipe: Publisher: Z\(Single character\) is accepted](#) Created: 11/Jan/24 Updated: 12/Jan/24

Status:	Open
Project:	Training Center
Component/s:	Forkify
Affects Version/s:	1.0
Fix Version/s:	None
Security Level:	Leads and Reporter only (Security level Leads and Reporter)

Type:	Bug	Priority:	Major
Reporter:	Dipa Ghosh	Assignee:	Unassigned
Resolution:	Unresolved	Votes:	0
Labels:	None		
Remaining Estimate:	Not Specified		
Time Spent:	Not Specified		
Original Estimate:	Not Specified		
Environment:	OS: Windows 11 Home 22H2 (64 bit) Browser: Google Chrome - Version -119.0.6045.200 (Official Build) (64-bit)		

Attachments:	Windows11_Google Chrome_1.0_Bug_23.mp4 Windows11_Google Chrome_1.0_Bug_23.png Windows11_Google Chrome_1.0_limitation_Bug_23.png
Severity/Importance:	3-Average
Error Type:	Functional

Description

Steps to reproduce:

- 1. Open <https://forkify.qa-academy.eu/>
- 2. Click on "ADD RECIPE"
- 3. Type "Z" in publisher along with other mandatory fields
- 4. Pay attention to the result

Actual result: Z(Single character) is accepted. Please see [Windows11_Google Chrome_1.0_Bug_23.mp4](#)

Expected result: Single characters should not be accepted. Minimum two characters should be accepted as per provided limitations. Please see [Windows11_Google Chrome_1.0_limitation_Bug_23.png](#)

Additional information: The same thing also happens for each sections of a ingredient.

Comments

Comment by [Dipa Ghosh](#) [12/Jan/24]

Summary: No validation message is displayed when entering less than two characters

Steps to reproduce:

- 1. Open <https://forkify.qa-academy.eu/>
- 2. Click on "ADD RECIPE"
- 3. Type "Z" in publisher along with other mandatory fields
- 4. Pay attention to the result

Actual result: No validation message is displayed when entering less than two characters. Please see [Windows11_Google Chrome_1.0_Bug_23.mp4](#)

Expected result: There should be a validation message when entering less than two characters.



[QATC-830099] [Add recipe: Image URL: hiukti \(Six characters\) is accepted](#) Created: 11/Jan/24 Updated: 12/Jan/24

Status:	Open
Project:	Training Center
Component/s:	Forkify
Affects Version/s:	1.0
Fix Version/s:	None
Security Level:	Leads and Reporter only (Security level Leads and Reporter)

Type:	Bug	Priority:	Major
Reporter:	Dipa Ghosh	Assignee:	Unassigned
Resolution:	Unresolved	Votes:	0
Labels:	None		
Remaining Estimate:	Not Specified		
Time Spent:	Not Specified		
Original Estimate:	Not Specified		
Environment:	OS: Windows 11 Home 22H2 (64 bit) Browser: Google Chrome - Version -119.0.6045.200 (Official Build) (64-bit)		

Attachments:	Windows11_Google Chrome_1.0_Bug_24.mp4 Windows11_Google Chrome_1.0_limitation_Bug_24.png
Severity/Importance:	3-Average
Error Type:	Functional

Description

Steps to reproduce:

- 1. Open <https://forkify.qa-academy.eu/>
- 2. Click on "ADD RECIPE"
- 3. Type hiukti in Image URL along with other mandatory fields
- 4. Pay attention to the result

Actual result: hiukti (Six characters) is accepted. Please see [Windows11_Google Chrome_1.0_Bug_24.mp4](#)

Expected result: Less than eight characters should not be accepted as per provided limitations. Please see [Windows11_Google Chrome_1.0_limitation_Bug_24.png](#)

Additional information: The same thing also happens for URL.

Comments

Comment by [Dipa Ghosh](#) [12/Jan/24]

Summary: No validation message is displayed when entering less than six characters

Discerption:

Steps to reproduce:

- 1. Open <https://forkify.qa-academy.eu/>
- 2. Click on "ADD RECIPE"
- 3. Type hiukti in Image URL along with other mandatory fields
- 4. Pay attention to the result

Actual result: No validation message is displayed when entering less than six characters. Please see [Windows11_Google Chrome_1.0_Bug_24.mp4](#)

Expected result: There should be a validation message when entering less than eight characters.

Comment by [Dipa Ghosh](#) [12/Jan/24]

Summary: No validation message is displayed when entering less than six characters

Discerption:

Steps to reproduce:

- 1. Open <https://forkify.qa-academy.eu/>
- 2. Click on "ADD RECIPE"
- 3. Type hiukti in Image URL along with other mandatory fields
- 4. Pay attention to the result

Actual result: hiukti (Six characters) is accepted. Please see [Windows11_Google Chrome_1.0_Bug_24.mp4](#)

Expected result: There should be a validation message when entering less than eight characters.



[QATC-830081] [ADD RECIPE: Title: Special characters and symbols are accepted](#) Created: 10/Jan/24 Updated: 12/Jan/24

Status:	Open
Project:	Training Center
Component/s:	Forkify
Affects Version/s:	1.0
Fix Version/s:	None
Security Level:	Leads and Reporter only (Security level Leads and Reporter)

Type:	Bug	Priority:	Major
Reporter:	Dipa Ghosh	Assignee:	Unassigned
Resolution:	Unresolved	Votes:	0
Labels:	None		
Remaining Estimate:	Not Specified		
Time Spent:	Not Specified		
Original Estimate:	Not Specified		
Environment:	OS: Windows 11 Home 22H2 (64 bit) Browser: Google Chrome - Version -119.0.6045.200 (Official Build) (64-bit)		

Attachments:	Windows11_Google Chrome_1.0_Bug_15_(2).mp4 Windows11_Google Chrome_1.0_Bug_15.mp4 Windows11_Google Chrome_1.0_Bug_15.png Windows11_Google Chrome_1.0_Bug15.png
Severity/Importance:	3-Average
Error Type:	Functional

Description

Steps to reproduce:

- 1. Open <https://forkify.qa-academy.eu/>
- 2. Click on "ADD RECIPE"
- 3. Type "@\$%" in title along with other mandatory fields
- 4. Click on "UPLOAD"
- 5. Pay attention to the result

Actual result: Special characters and symbols are accepted. Please see [Windows11_Google Chrome_1.0_Bug_15.mp4](#) and [Windows11_Google Chrome_1.0_Bug_15.png](#)

Expected result: No special characters and symbols should be accepted for title as per provided limitations. Please see [Windows11_Google Chrome_1.0_Bug15.png](#)

Additional information: The same thing also happens for search field, publisher name and ingredients. Please see [Windows11_Google Chrome_1.0_Bug_15_\(2\).mp4](#)

Comments

Comment by [Dipa Ghosh](#) [12/Jan/24]

Summary: No validation message is displayed when entering special characters

Description:{}

Steps to reproduce:

- 1. Open <https://forkify.qa-academy.eu/>
- 2. Click on "ADD RECIPE"
- 3. Type "@\$%" in title along with other mandatory fields
- 4. Click on "UPLOAD"
- 5. Pay attention to the result

Actual result: No validation message is displayed when entering special characters. Please see [Windows11_Google Chrome_1.0_Bug_15.mp4](#) and [Windows11_Google Chrome_1.0_Bug_15.png](#)

Expected result: There should be a validation message when entering special characters.

Additional information: The same thing also happens for search field, publisher name and ingredients. Please see [Windows11_Google Chrome_1.0_Bug_15_\(2\).mp4](#)



[QATC-830133] Bookmarks: Choco chip recipe is not displayed as first 12 recipes are displayed <small>Created: 11/Jan/24 Updated: 12/Jan/24</small>	
Status:	Open
Project:	Training Center
Component/s:	Forkify
Affects Version/s:	1.0
Fix Version/s:	None
Security Level:	Leads and Reporter only (Security level Leads and Reporter)

Type:	Bug	Priority:	Major
Reporter:	Dipa Ghosh	Assignee:	Unassigned
Resolution:	Unresolved	Votes:	0
Labels:	None		
Remaining Estimate:	Not Specified		
Time Spent:	Not Specified		
Original Estimate:	Not Specified		
Environment:	OS: Windows 11 Home 22H2 (64 bit) Browser: Google Chrome - Version -119.0.6045.200 (Official Build) (64-bit)		

Attachments:	Windows11_Google Chrome_1.0_Bug_31.mp4 Windows11_Google Chrome_1.0_limitation_Bug_31.png
Severity/Importance:	3-Average
Error Type:	Functional

Description

Steps to reproduce:

- 1. Open <https://forkify.qa-academy.eu/>
- 2. Type "C" in search module.
- 3. Click "SEARCH" module.
- 4. Pay attention to the result.
- 5. Click "Choco Chip".
- 6. Pay attention to the bookmark symbol beside the recipe.
- 7. Bookmark it.
- 8. Click "BOOKMARKS" module.
- 9. Pay attention to the result.

Actual result: Choco chip recipe is not displayed as first 12 recipes are displayed. Please see [Windows11_Google Chrome_1.0_Bug_31.mp4](#)

Expected result: Not only first 12 recipes but also all bookmarked recipes should be displayed in "BOOKMARKS" module as per requirement. Please see [Windows11_Google Chrome_1.0_limitation_Bug_31.png](#)

Comments

Comment by [Dipa Ghosh](#) [12/Jan/24]

Summary: Bookmark: Recipes are not displayed after first twelve recipes

Description:

Steps to reproduce:

1. Open <https://forkify.qa-academy.eu/>
2. Click to the "BOOKMARKS"
3. Pay attention to the bookmark list

Actual result: Recipes are not displayed after first twelve recipes. Please see [Windows11_Google Chrome_1.0_Bug_31.mp4](#)


Expected result: Not only first 12 recipes but also all bookmarked recipes should be displayed in "BOOKMARKS" module.



[QATC-830101] **Add recipe: Title: There is no error message for inputting special characters and symbols** Created: 11/Jan/24 Updated: 12/Jan/24

Status:	To Be Reformulated		
Project:	Training Center		
Component/s:	Forkify		
Affects Version/s:	1.0		
Fix Version/s:	None		
Security Level:	Leads and Reporter only (Security level Leads and Reporter)		

Type:	Bug	Priority:	Major
Reporter:	Dipa Ghosh	Assignee:	Unassigned
Resolution:	Unresolved	Votes:	0
Labels:	None		
Remaining Estimate:	Not Specified		
Time Spent:	Not Specified		
Original Estimate:	Not Specified		
Environment:	OS: Windows 11 Home 22H2 (64 bit) Browser: Google Chrome - Version -119.0.6045.200 (Official Build) (64-bit)		

Attachments:	 Windows11_Google Chrome_1.0_Bug_25.mp4
Severity/Importance:	3-Average
Error Type:	Functional

Description

Steps to reproduce:

1. Open <https://forkify.qa-academy.eu/>
2. Click on "ADD RECIPE"
3. Type "@\$%" in title along with other mandatory fields
4. Click on "UPLOAD"
5. Pay attention to the result

Actual result: There is no error message for inputting special characters and symbols. Please see [Windows11_Google Chrome_1.0_Bug_25.mp4](#)

Expected result: There should be an error message for inputting special characters and symbols.

Additional information: The same thing also happens for search field, publisher name and ingredients.



[QATC-830087] **ADD RECIPE: Servings: 1234567890 amount of servings are accepted** Created: 11/Jan/24 Updated: 12/Jan/24

Status:	To Be Reformulated		
Project:	Training Center		
Component/s:	Forkify		
Affects Version/s:	1.0		
Fix Version/s:	None		
Security Level:	Leads and Reporter only (Security level Leads and Reporter)		

Type:	Bug	Priority:	Major
Reporter:	Dipa Ghosh	Assignee:	Unassigned

Resolution:	Unresolved	Votes:	0
Labels:	None		
Remaining Estimate:	Not Specified		
Time Spent:	Not Specified		
Original Estimate:	Not Specified		
Environment:	OS: Windows 11 Home 22H2 (64 bit) Browser: Google Chrome - Version -119.0.6045.200 (Official Build) (64-bit)		



Attachments:	 Windows11_Google Chrome_1.0_Bug_18.mp4  Windows11_Google Chrome_1.0_Bug_18.png  Windows11_Google Chrome_1.0_limitation_Bug_18.png		
Severity/Importance:	3-Average		
Error Type:	Functional		

Description
Steps to reproduce: <ol style="list-style-type: none">1. Open https://forkify.qa-academy.eu/2. Click on "ADD RECIPE"3. Type "1234567890" in servings along with other mandatory fields4. Click on "UPLOAD"5. Pay attention to the result Actual result: 1234567890 amount of servings are accepted. Please see Windows11_Google Chrome_1.0_Bug_18.mp4 and Windows11_Google Chrome_1.0_Bug_18.png Expected result: More than 10 servings should not be accepted as per provided limitations. Please see Windows11_Google Chrome_1.0_limitation_Bug_18.png

[QATC-829985] ADD RECIPE: Blocked after uploaded a recipe Created: 10/Jan/24 Updated: 12/Jan/24			
Status:	To Be Reformulated		
Project:	Training Center		
Component/s:	Forkify		
Affects Version/s:	1.0		
Fix Version/s:	None		
Security Level:	Leads and Reporter only (Security level Leads and Reporter)		

Type:	Bug	Priority:	Major
Reporter:	Dipa Ghosh	Assignee:	Unassigned
Resolution:	Unresolved	Votes:	0
Labels:	None		
Remaining Estimate:	Not Specified		
Time Spent:	Not Specified		
Original Estimate:	Not Specified		
Environment:	OS: Windows 11 Home 22H2 (64 bit) Browser: Google Chrome - Version -119.0.6045.200 (Official Build) (64-bit)		

Attachments:	 Screen_Record_Bug_9(1).mp4  Screen_Record_Bug_9(2).mp4		
Severity/Importance:	2-Major		
Error Type:	Functional		

Description
Steps to reproduce: <ol style="list-style-type: none">1. Open https://forkify.qa-academy.eu/2. Click "ADD RECIPE"3. Fill the fields of "RECIPE DATA"4. Click "UPLOAD"5. Again Click "ADD recipe" Actual result: Blocked after uploading a recipe. Previous message is displayed. Please see Screen_Record_Bug_9(1).mp4 Expected result: "ADD RECIPE" module should be able to add new recipes.

Additional Information: The same thing also happened for trying to upload the wrong ingredient format recipes. Please see [Screen_Record_Bug_9\(2\).mp4](#)

