

OVERVIEW



REGISTER BUTTON
Access to the register form

A screenshot of the 'Register as a User' form. The form is titled 'Register as a User' and is set against a light blue background. It contains several input fields: 'Full Name' (with the text 'John Doe'), 'Date of Birth' (with a date picker showing 'mm/dd/yyyy'), 'Email Address' (with the text 'john.doe@example.com'), 'Grade' (with the text 'Grade 10'), and 'Extracurricular Activities' (with the text 'Football, Music, etc.'). A dropdown menu at the top of the form is labeled 'Choose your role:' and is set to 'Student'. The form is enclosed in a white box with a shadow. The browser's address bar shows the file path 'D:/BNC%20usr/prg/bcweb/register.html'. The Windows taskbar at the bottom shows the time as 8:10 AM on 1/31/2025.

Register as a User

Choose your role: **Student**

Full Name: John Doe

Date of Birth: mm/dd/yyyy

Email Address: john.doe@example.com

Grade: Grade 10

Extracurricular Activities: Football, Music, etc.

Achievements: Awards, Certificates, etc.

Register

© 2025 Student Tracking System

REGISTER AS STUDENT

REGISTER AS A TEACHER

Register as a User

Choose your role: **Administrator**

Full Name: John Doe

Date of Birth: mm/dd/yyyy

Email Address: john.doe@example.com

Department: IT, HR, etc.

Administrator Code: Enter Admin Code

Register

© 2025 Student Tracking System

Welcome to Student Tracking System

Enabling administrators with easy access to track student engagement, achievements, and activities through an intuitive dashboard.

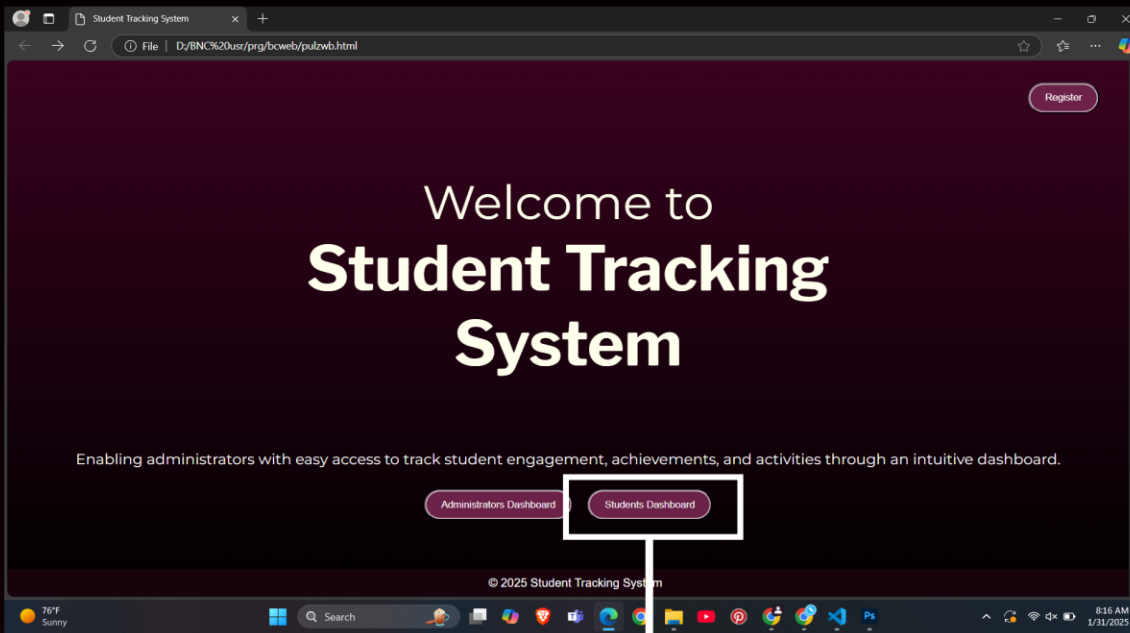
Administrators Dashboard

Students Dashboard

ADMINISTRATORS DASHBOARD
Access to the administrators dashboard

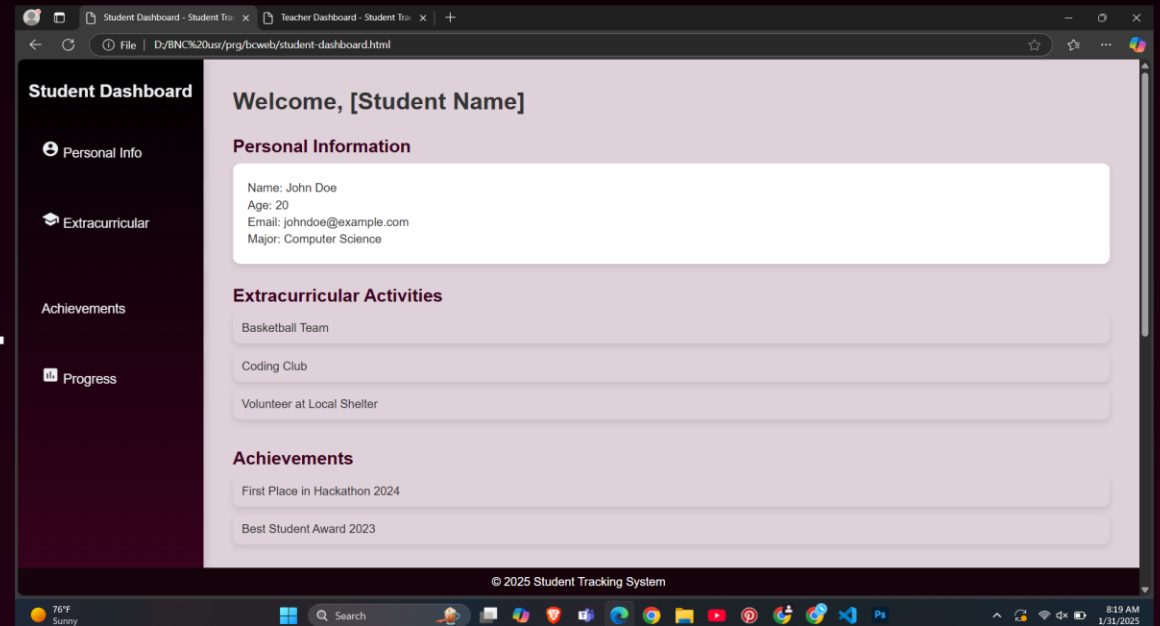
The screenshot shows the 'Teacher Dashboard' interface. On the left is a dark sidebar with the title 'Student Tracking' and three menu items: 'Students', 'Profile', and 'Activity Chart'. The main content area has a light purple header with the title 'Teacher Dashboard' and a search bar labeled 'Search for a student...'. Below the header, the section 'All Students' displays four student cards. Each card shows the student's name, grade, and a list of activities. At the bottom, there is a 'Student Profile' section with a placeholder text 'Select a student to view their details.'.

Student Name	Grade	Activities
John Doe	Grade: A	Soccer, Debate Club
Jane Smith	Grade: B+	Basketball, Volunteer Work
Sam Johnson	Grade: A-	Chess Club, Music
Emma Lee	Grade: A	Soccer, Music



STUDENTS DASHBOARD

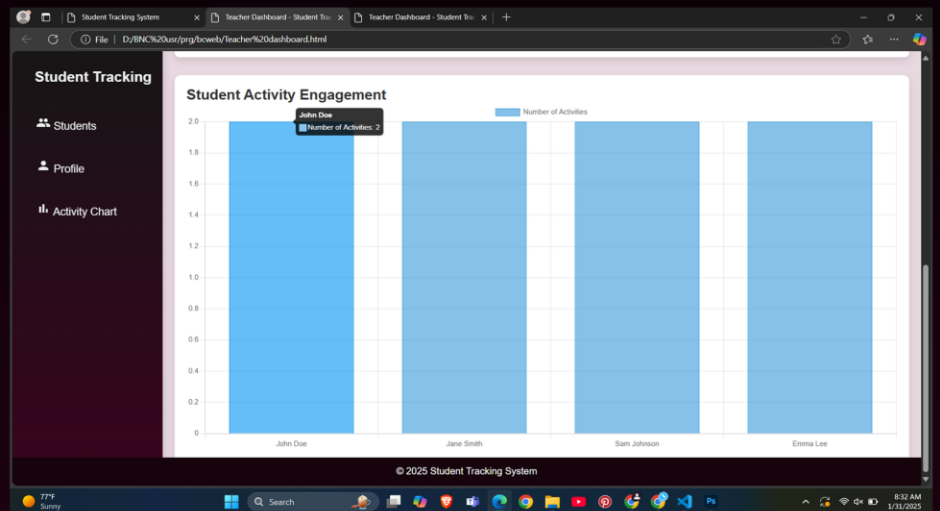
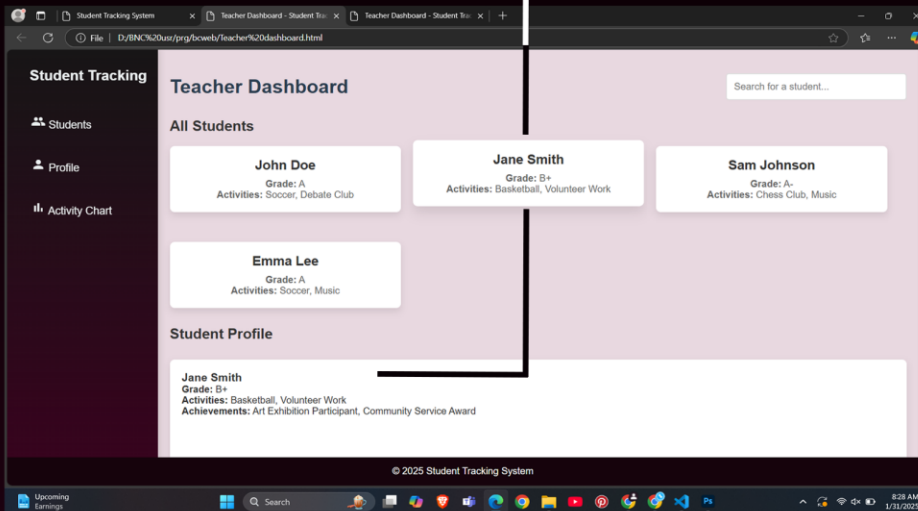
Access to the students dashboard



TEACHER DASHBOARD

TEACHERS CAN VIEW
STUDENTS PROFILE CARD

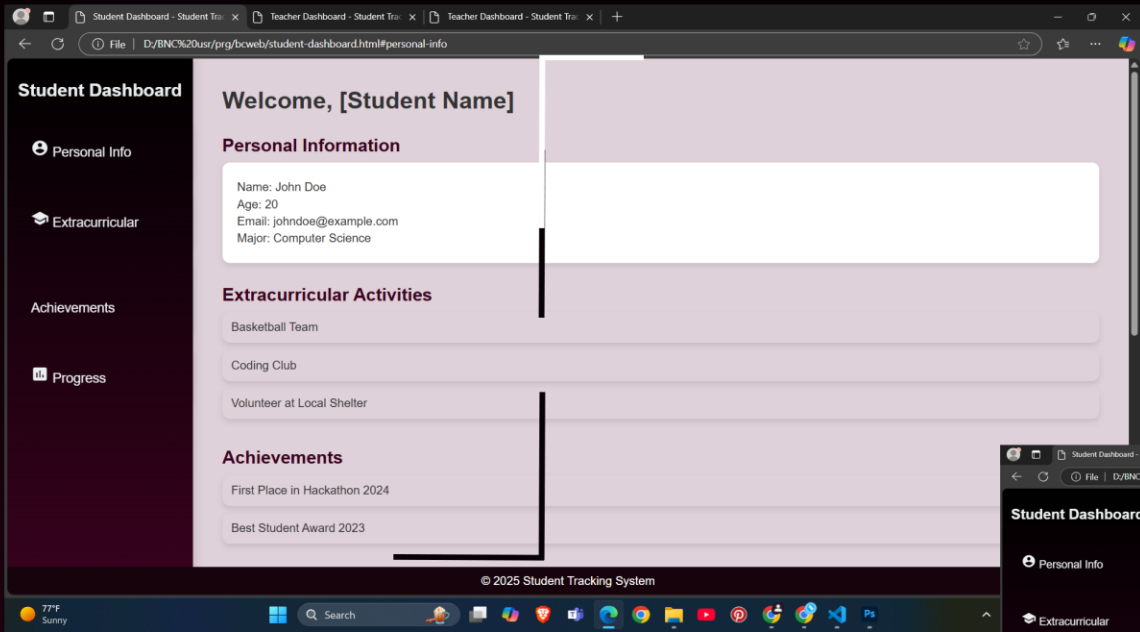
AND STUDENT ACTIVITY ENGAGEMENT



STUDENTS DASHBOARD

STUDENTS CAN VIEW
THEIR PERSONAL INFORMATION

(EXTRACURRICULAR ACTIVITIES,
ACHIVEMENTS)



AND STUDENT CAN VIEW
THEIR PROGRESS

