



Sales Report



118,73 Mi

Total de Vendas

1,13 Mi

Unidades Vendidas

Sales

Profit

Report

Produto

Segmento

Sales x Segmento

Soma de Sales 1,80 Mi 52,50 Mi

Segment

Government... 53 Mi

Small Busi... 42 Mi

Enterprise 20 Mi

Midmarket 2 Mi

Channel P... 2 Mi

0 Mi

50 Mi

Soma de Sales

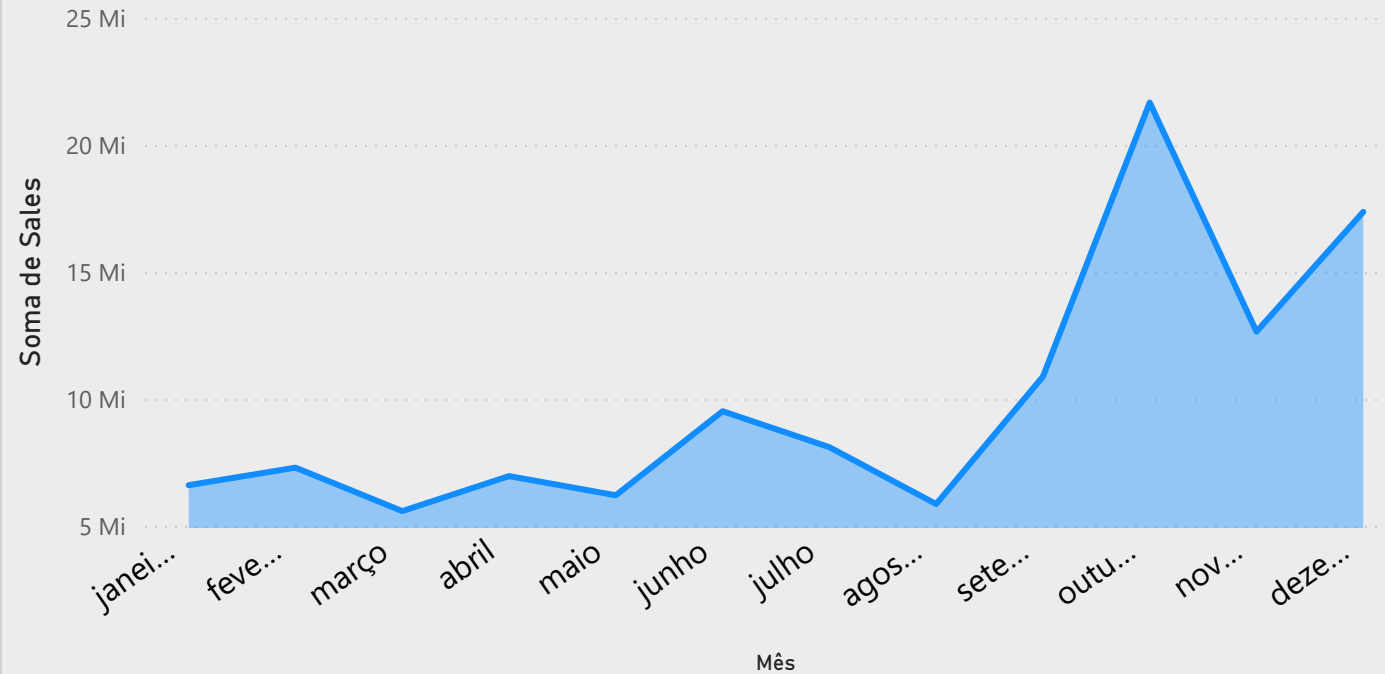
Selecione a data

01/09/2013

01/12/2014



Vendas por Período



Ano	Channel Partners	Enterprise	Government	Midmarket	Small Business	Total
2013	398.090,28	4.049.562,50	13.085.685,28	546.243,45	8.335.674,00	26.415.255,51
Qtr 3	112.633,56	637.476,25	1.901.910,52	98.342,70	1.733.637,00	4.484.000,03
Qtr 4	285.456,72	3.412.086,25	11.183.774,76	447.900,75	6.602.037,00	21.931.255,48
2014	1.402.503,36	15.562.131,88	39.418.575,39	1.835.639,63	34.092.244,50	92.311.094,75
Qtr 1	291.904,50	2.896.166,25	7.929.891,71	343.143,98	8.031.046,50	19.492.152,94
Qtr 2	406.834,26	3.884.904,38	9.353.795,12	569.591,70	8.478.754,50	22.693.879,95
Qtr 3	303.223,20	3.616.230,00	8.361.680,44	386.471,70	7.698.634,50	20.366.239,84
Qtr 4	400.541,40	5.164.831,25	13.773.208,12	536.432,25	9.883.809,00	29.758.822,02
Total	1.800.593,64	19.611.694,38	52.504.260,67	2.381.883,08	42.427.918,50	118.726.350,26



Report de Lucro Detalhado

2013

2014

🔍 Ano
2013

🔍 Country

Soma de Profit
3.878.464,51

2013
3.878.464,51

Canada
803.671,78

France
811.332,17

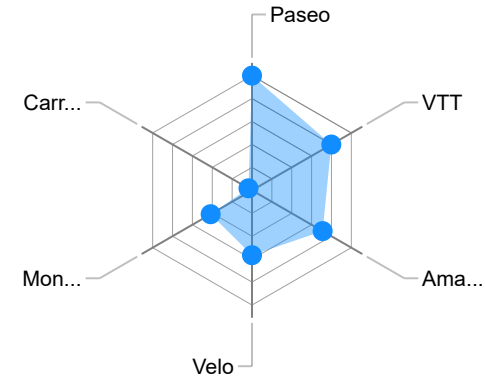
Germany
1.118.219,47

Mexico
592.670,26

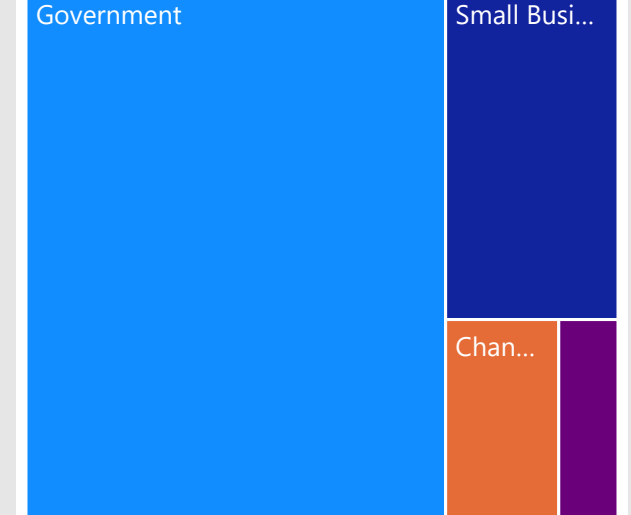
United States of Ameri...
552.570,83

Soma de Profit por Product

Axis ● Soma de Profit

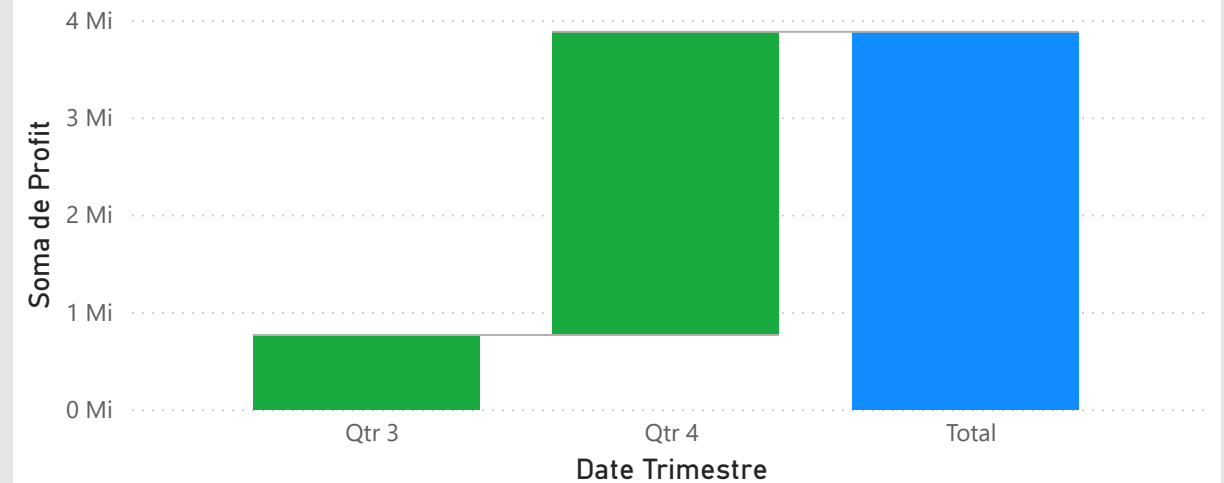


Soma de Profit por Segment



Soma de Profit por Trimestre

● Aumentar ● Diminuir ● Total





Sales

Profit

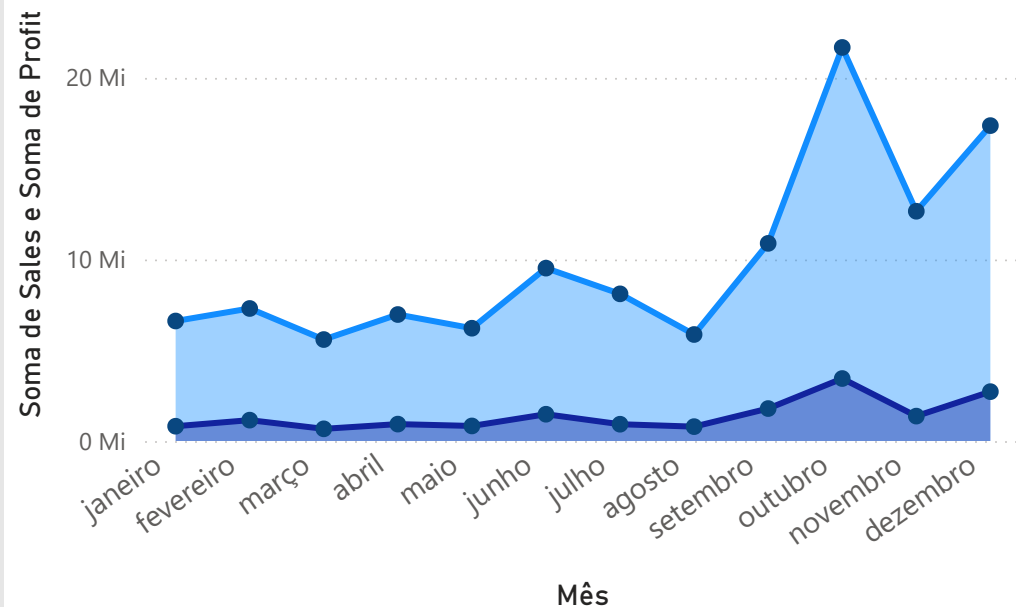
Report



Report de Lucro Detalhado

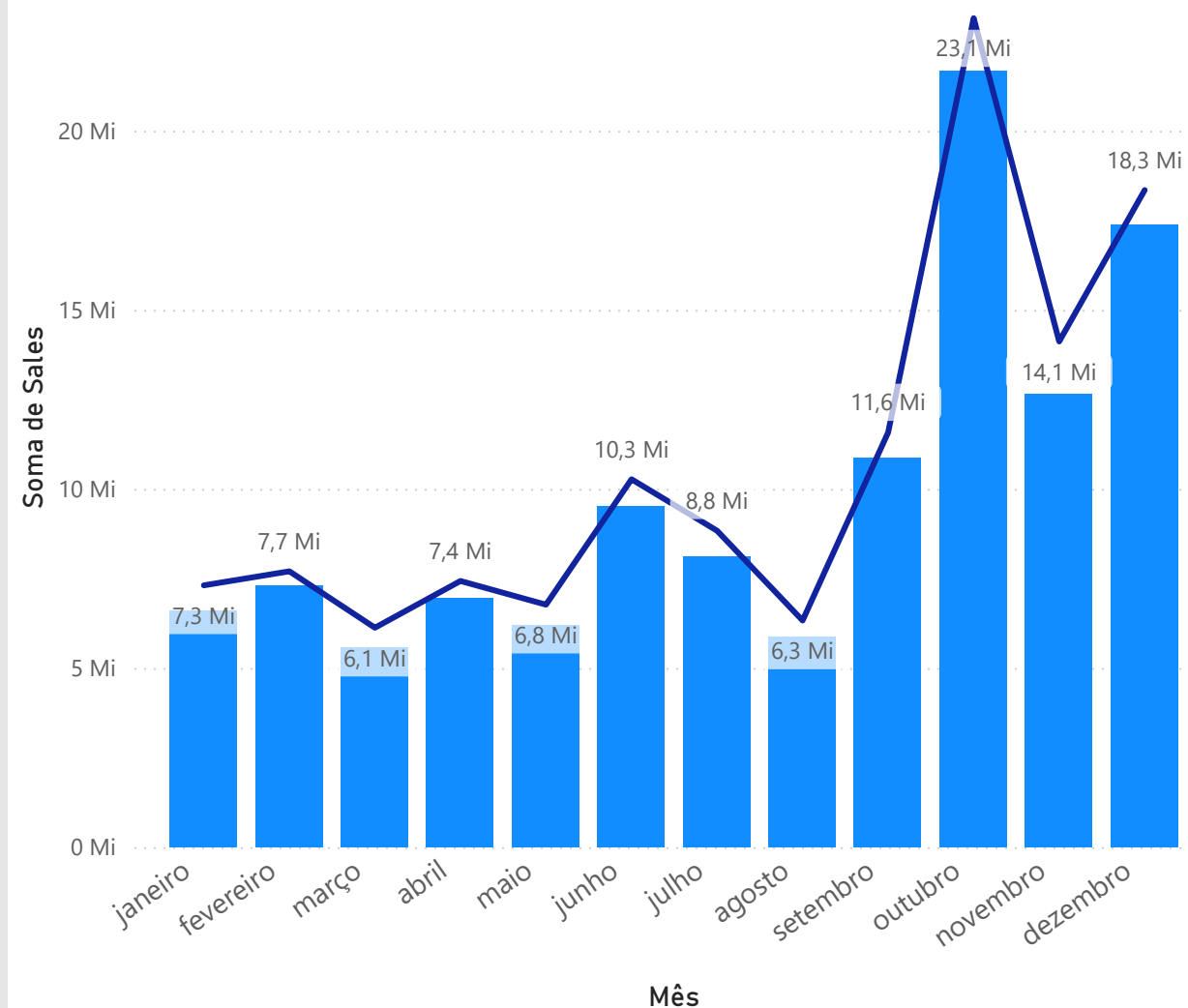
Soma de Sales e Soma de Profit por Mês

● Soma de Sales ● Soma de Profit



Soma de Sales e Soma de Gross Sales por Mês

● Soma de Sales ● Soma de Gross Sales



Trimestre	2013	2014	Total
Qtr 4	3.114.861,48	4.412.352,02	7.527.213,50
Qtr 3	763.603,03	2.738.064,34	3.501.667,37
Qtr 2		3.232.378,45	3.232.378,45
Qtr 1		2.632.442,94	2.632.442,94
Total	3.878.464,51	13.015.237,75	16.893.702,26