

Relational Databases with MySQL Week 11 Assignment

Points possible: 70

Category	Criteria	% of Grade
Functionality	Does the code work?	25
Organization	Is the code clean and organized? Proper use of white space, syntax, and consistency are utilized. Names and comments are concise and clear.	25
Creativity	Student solved the problems presented in the assignment using creativity and out of the box thinking.	25
Completeness	All requirements of the assignment are complete.	25

Instructions: Complete the coding steps. Take screenshots of the code and of the running program (make sure to get screenshots of all required functionality) and paste them in this document where instructed below. Create a new repository on GitHub for this week's assignments and push this document to the repository. Additionally, push the Java project to the same repository. Add the URL for this week's repository to this document where instructed and submit this document to your instructor when complete.

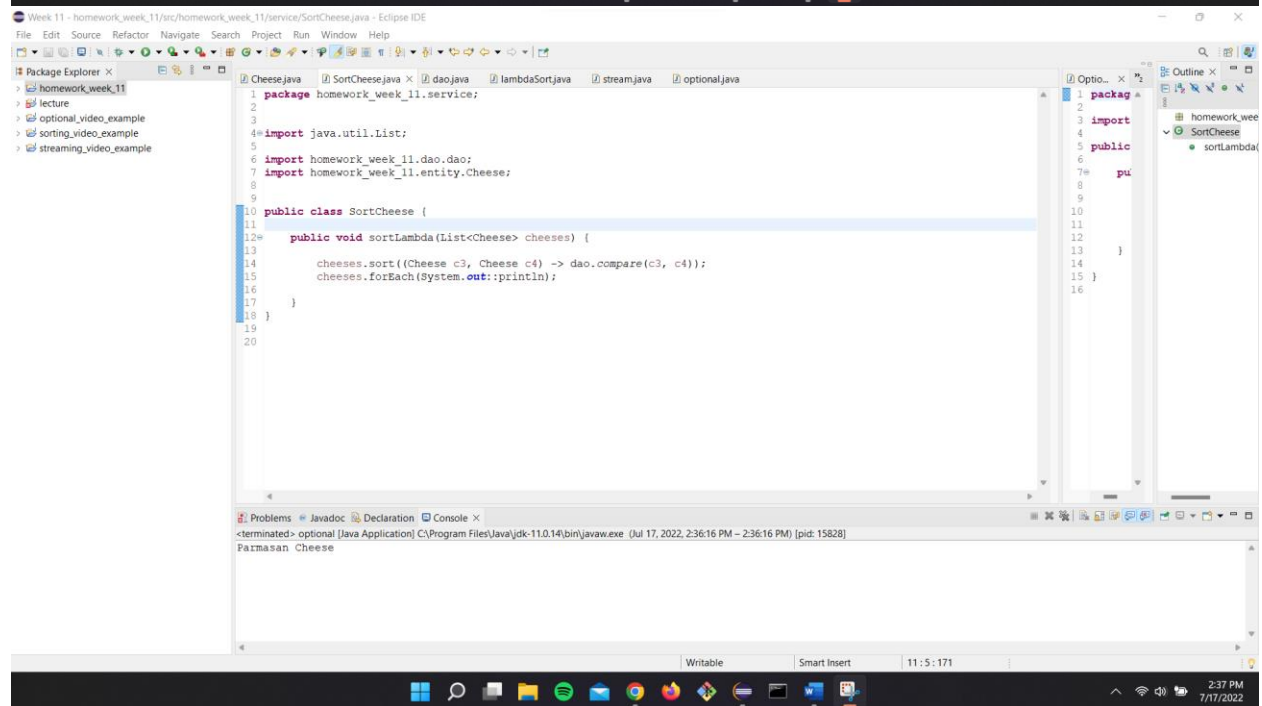
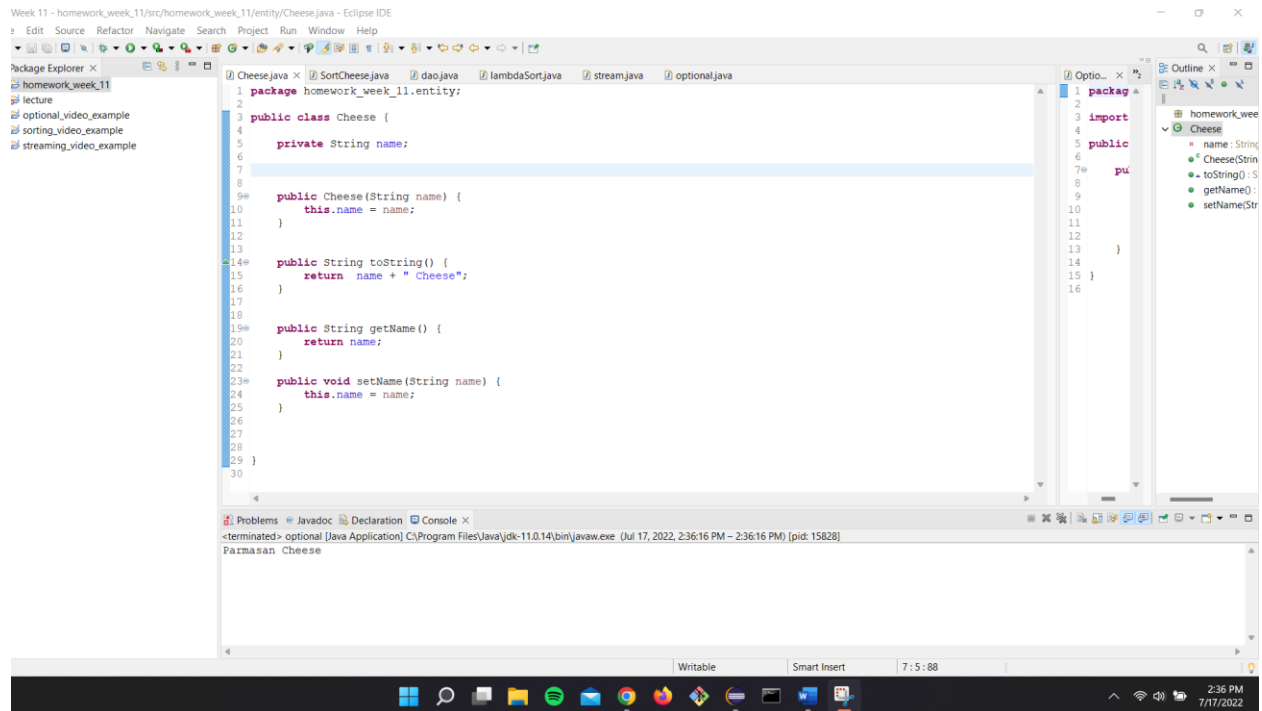
Coding Steps:

1. Create a class of whatever type you want (Animal, Person, Camera, Cheese, etc.).
 - a. Do not implement the Comparable interface.
 - b. Add a name instance variable so that you can tell the objects apart.
 - c. Add getters, setters and/or a constructor as appropriate.
 - d. Add a toString method that returns the name and object type (like "Pentax Camera").
 - e. Create a static method named `compare` in the class that returns an int and takes two of the objects as parameters. Return -1 if parameter 1 is "less than" parameter 2. Return 1 if parameter 1 is "greater than" parameter 2. Return 0 if the two parameters are "equal".
 - f. Create a static list of these objects, adding at least 4 objects to the list.
 - g. In another class, write a method to sort the objects using a Lambda expression using the compare method you created earlier.
 - h. Write a method to sort the objects using a Method Reference to the compare method you created earlier.
 - i. Create a main method to call the sort methods.
 - j. Print the list after sorting (System.out.println).

2. Create a new class with a main method. Using the list of objects you created in the prior step.
 - a. Create a Stream from the list of objects.
 - b. Turn the Stream of object to a Stream of String (use the map method for this).
 - c. Sort the Stream in the natural order. (Note: The String class implements the Comparable interface, so you won't have to supply a Comparator to do the sorting.)
 - d. Collect the Stream and return a comma-separated list of names as a single String. Hint: use `Collectors.joining(", ")` for this.
 - e. Print the resulting String.
3. Create a new class with a main method. Create a method (method a) that accepts an Optional of some type of object (Animal, Person, Camera, etc.).
 - a. The method should return the object unwrapped from the Optional if the object is present. For example, if you have an object of type Cheese, your method signature should look something like this:

```
public Cheese cheesyMethod(Optional<Cheese> optionalCheese) {...}
```
 - b. The method should throw a `NoSuchElementException` with a custom message if the object is not present.
 - c. Create another method (method b) that calls method a with an object wrapped by an Optional. Show that the object is returned unwrapped from the Optional (i.e., print the object).
 - d. Method b should also call method a with an empty Optional. Show that a `NoSuchElementException` is thrown by method a by printing the exception message. Hint: catch the `NoSuchElementException` as parameter named "e" and do `System.out.println(e.getMessage())`.
 - e. Note: your method should handle the Optional as shown in the video on Optionals using the `orElseThrow` method. For the missing object, you must use a Lambda expression in `orElseThrow` to return a `NoSuchElementException` with a custom message.

Screenshots of Code:



Week 11 - homework_week_11/src/homework_week_11/dao/dao.java - Eclipse IDE

```
File Edit Source Refactor Navigate Search Project Run Window Help
Package Explorer X
  homework_week_11
  lecture
  optional_video_example
  sorting_video_example
  streaming_video_example

dao.java
1 package homework_week_11.dao;
2
3 import java.util.ArrayList;
4 import java.util.List;
5 import java.util.NoSuchElementException;
6 import java.util.Optional;
7
8 import homework_week_11.entity.Cheese;
9
10 public class dao {
11
12     public List<Cheese> cheeses = new ArrayList<> (List.of(
13         new Cheese("Gouda"),
14         new Cheese("Colby Jack"),
15         new Cheese("Pepper Jack"),
16         new Cheese("American")));
17
18     public static int compare ( Cheese c1, Cheese c2) {
19         return c1.getName().compareTo(c2.getName());
20     }
21
22     public Cheese findCheese (Optional<Cheese> optionalCh) {
23         if (optionalCh.isPresent()) {
24             return optionalCh.get();
25         } else {
26             throw new NoSuchElementException("Object is missing.");
27         }
28     }
29 }
30
31
```

Problems Javadoc Declaration Console X

<terminated> optional [Java Application] C:\Program Files\Java\jdk-11.0.14\bin\javaw.exe (Jul 17, 2022, 2:36:16 PM - 2:36:16 PM) [pid: 15828]

Parmasan Cheese

Week 11 - homework_week_11/src/homework_week_11/application/lambdaSort.java - Eclipse IDE

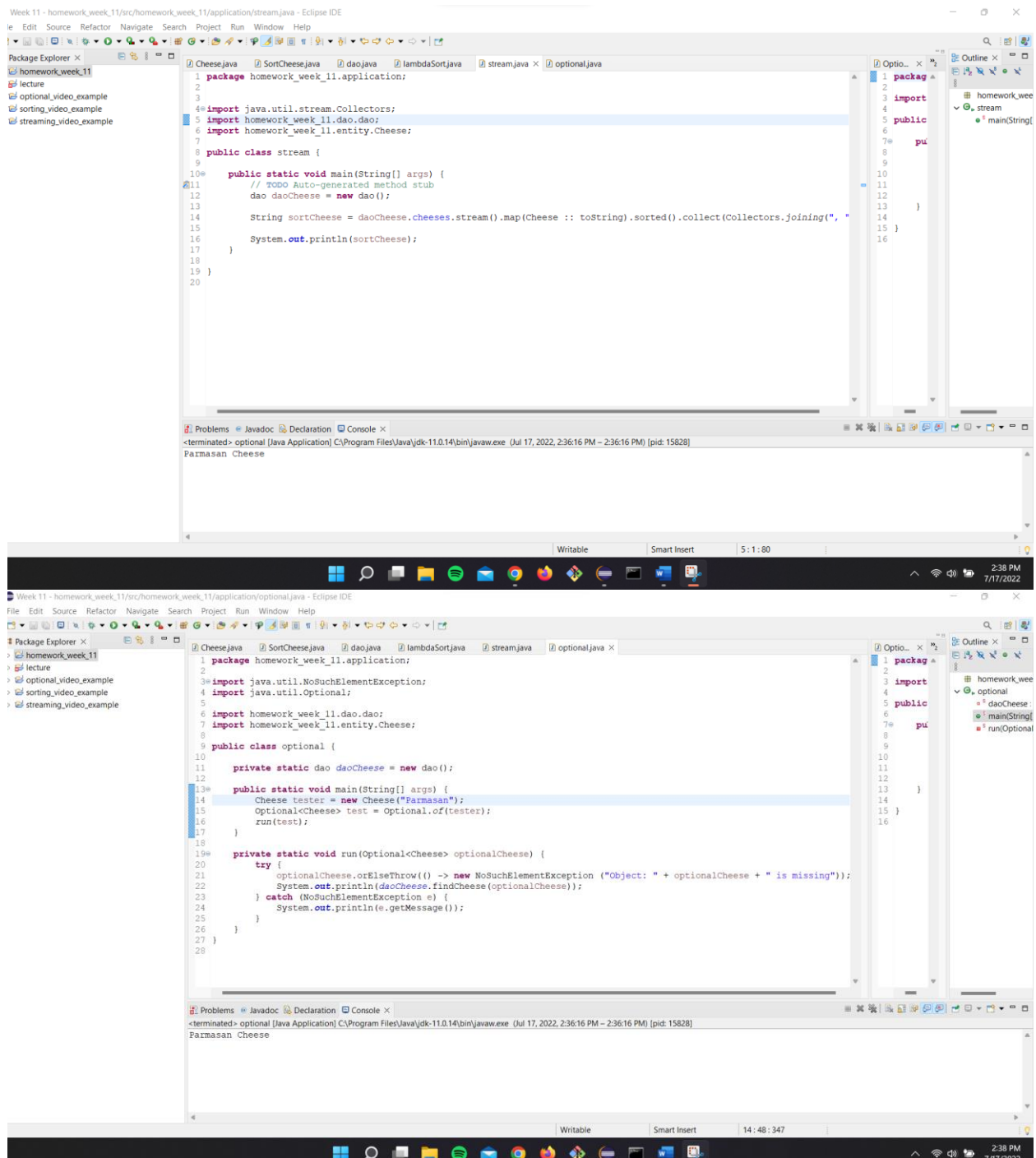
```
File Edit Source Refactor Navigate Search Project Run Window Help
Package Explorer X
  homework_week_11
  lecture
  optional_video_example
  sorting_video_example
  streaming_video_example

lambdaSort.java
1 package homework_week_11.application;
2
3 import homework_week_11.dao.dao;
4 import homework_week_11.service.SortCheese;
5
6 public class lambdaSort {
7
8     public static void main(String[] args) {
9         // TODO Auto-generated method stub
10
11         dao daoCheese = new dao();
12         SortCheese sortCheese = new SortCheese();
13         sortCheese.sortLambda(daoCheese.cheeses);
14     }
15 }
16
17
18
```

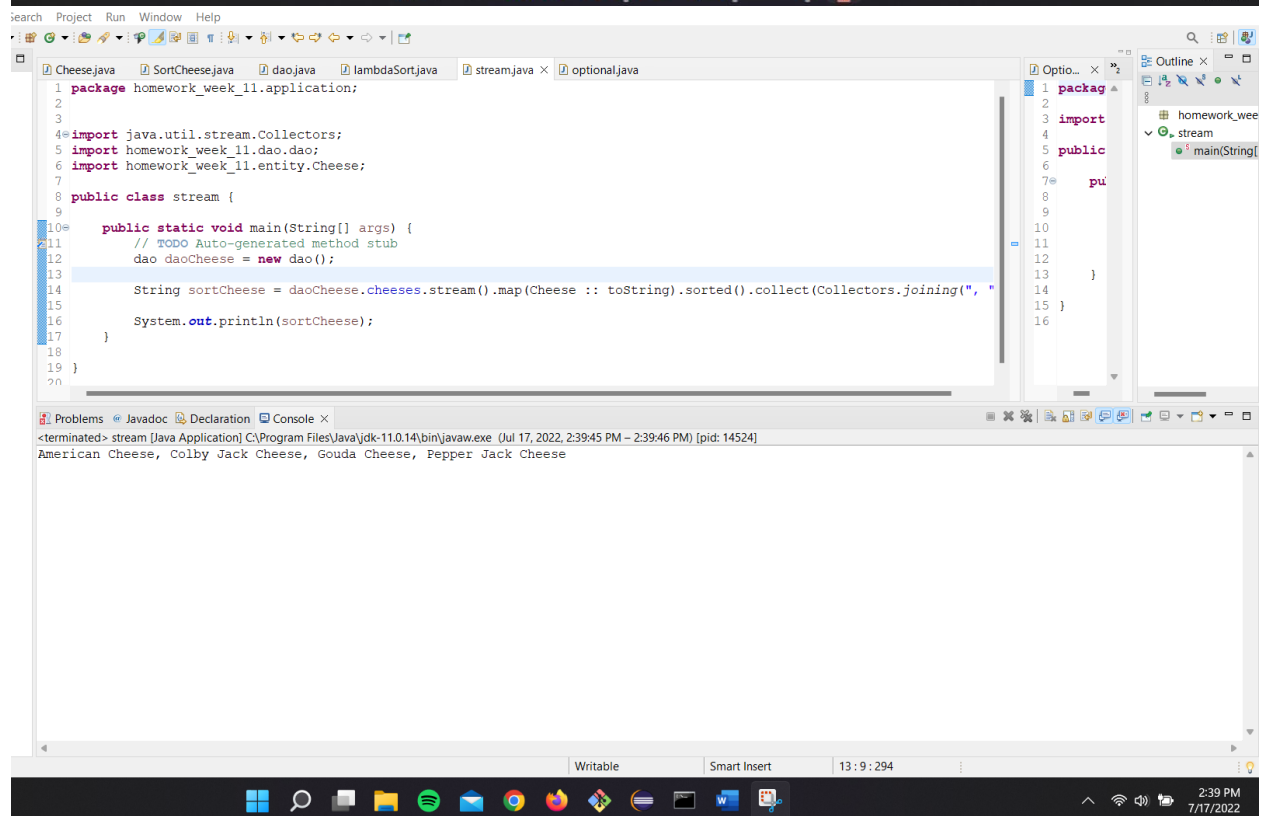
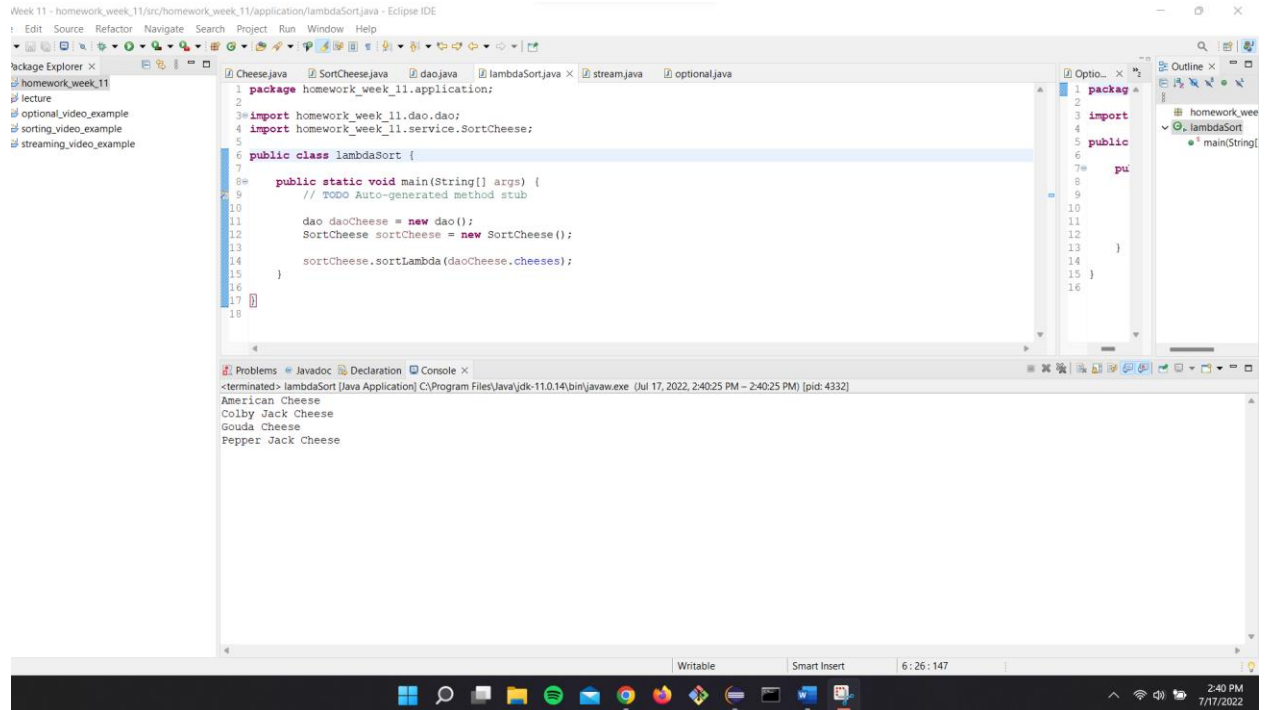
Problems Javadoc Declaration Console X

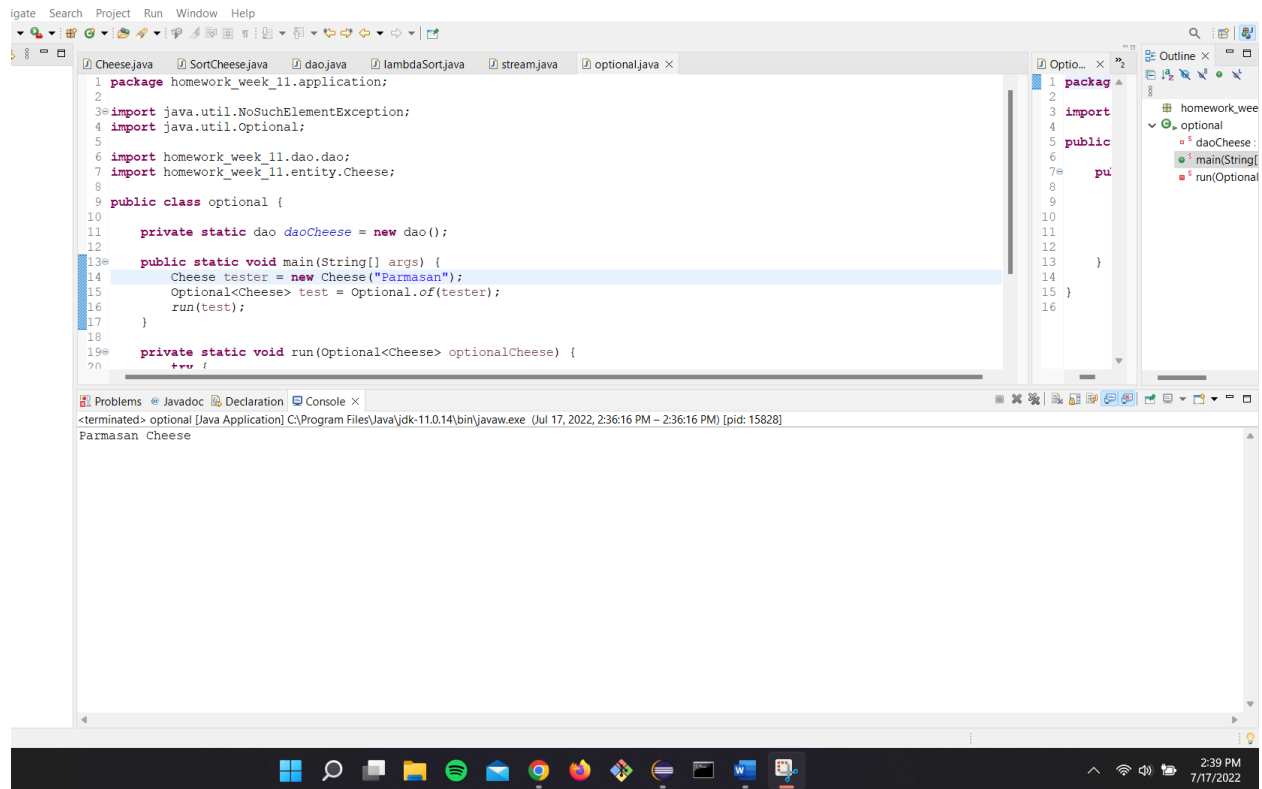
<terminated> optional [Java Application] C:\Program Files\Java\jdk-11.0.14\bin\javaw.exe (Jul 17, 2022, 2:36:16 PM - 2:36:16 PM) [pid: 15828]

Parmasan Cheese



Screenshots of Running Application Results:





URL to GitHub Repository: