

Amazon Dashboard



7bn

Total Amazon Volume

The adjusted closing stock price by date is same with the closing stock by date which is valued at 3,384.02 as *Wednesday, December 29, 2021*

Opening Stock Price



Closing Stock Price



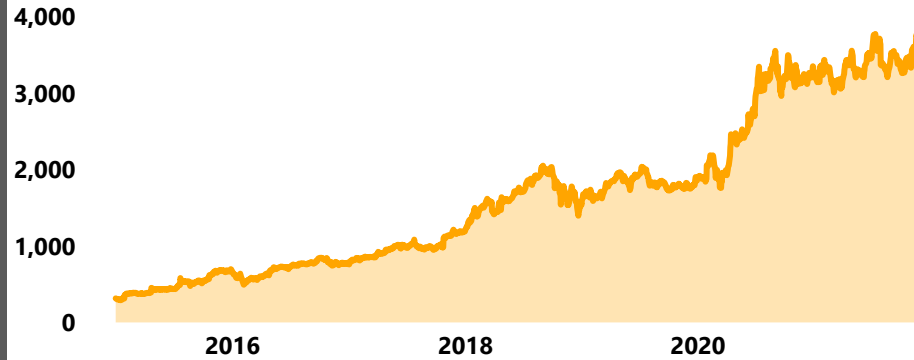
High Stock Price



Low Stock Price



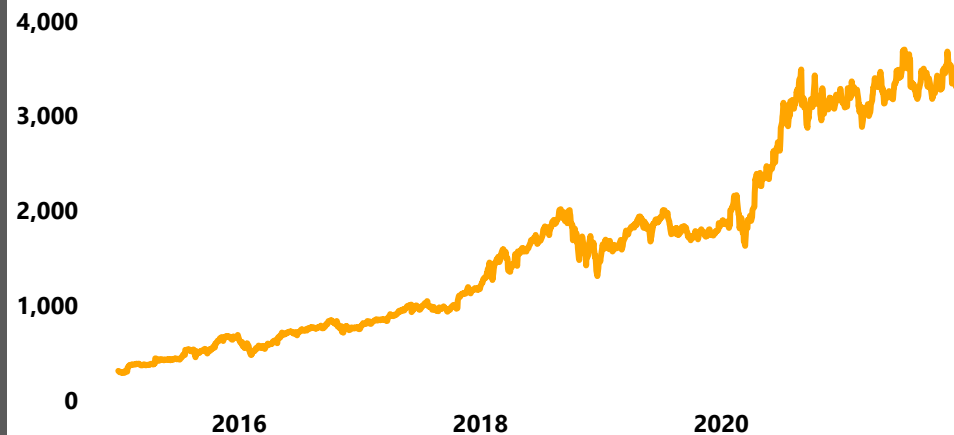
High Price by Date



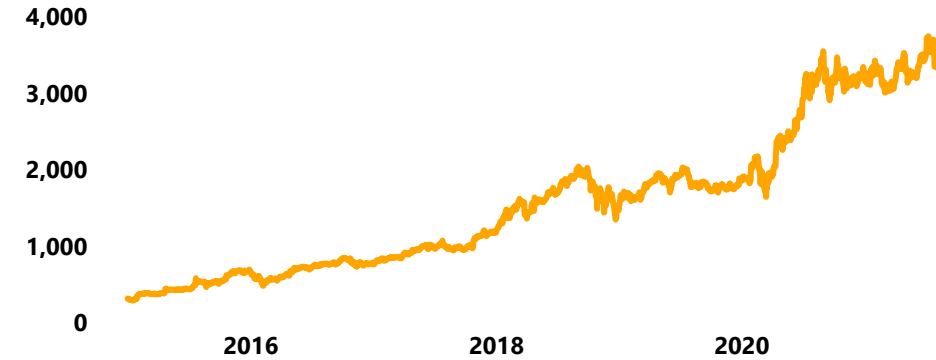
Amazon total volume of 7 billion with a high opening stock price of 314.75 as at Friday, January 02, 2015 rose to 3,424.24 with 7 years of trading from Jan 2015-Dec 29 2021.

Subsequently in Jan 02, 2015 the price of stock drop from 314.75 to 306.96 with a significant different of 7.79 stock price while the closing stock price for Wed 29, 2021 closed at 3,372.01 which a 52.23 drop in stock price.

Low Price by Date



Opening Stock by Date



Amazon total volume of 7 billion with a high opening stock price of 314.75 as at Friday, January 02, 2015 rose to 3,424.24 with 7 years of trading from Jan 2015-Dec 29 2021.

Subsequently in Jan 02, 2015 the price of stock drop from 314.75 to 306.96 with a significant different of 7.79 stock price while the closing stock price for Wed 29, 2021 closed at 3,372.01 which a 52.23 drop in stock price.

Closing Stock by Date

