

FUEL ECONOMY

Driving Toward Change



Save money, increase energy stability
and, protect human and environmental health

FIND & COMPARE VEHICLE MILES PER GALLON (MPG) & GREENHOUSE GAS (GHG) RATINGS

ie: audi A8, c300, sedan, hybrid

– or, compare up to 3 vehicles –

Make



Model



Make



Model



Make



Model



COMPARE

2016 TOP FIVE MOST EFFICIENT VEHICLES

Explore the top five fuel sippers with EPA ratings for the 2016 model year.



2015 BMW i3 REX
117 MPGe Combined



2016 Toyota Prius Eco
56 MPG Combined City/Hwy

[See Vehicles >>](#)



FUEL ECONOMY

Driving Toward Change



Save money, increase energy stability
and, protect human and environmental health

FIND & COMPARE VEHICLE MILES PER GALLON (MPG) & GREENHOUSE GAS (GHG) RATINGS

ie: audi A8, c300, sedan, hybrid

– or, compare up to 3 vehicles –

Make



Model



Make



Model



Make



Model



COMPARE

2016 TOP FIVE MOST EFFICIENT VEHICLES

Explore the top five fuel sippers with EPA ratings for the 2016 model year.



2015 BMW i3 REX
117 MPGe Combined



2016 Toyota Prius Eco
56 MPG Combined City/Hwy

[See all >>](#)






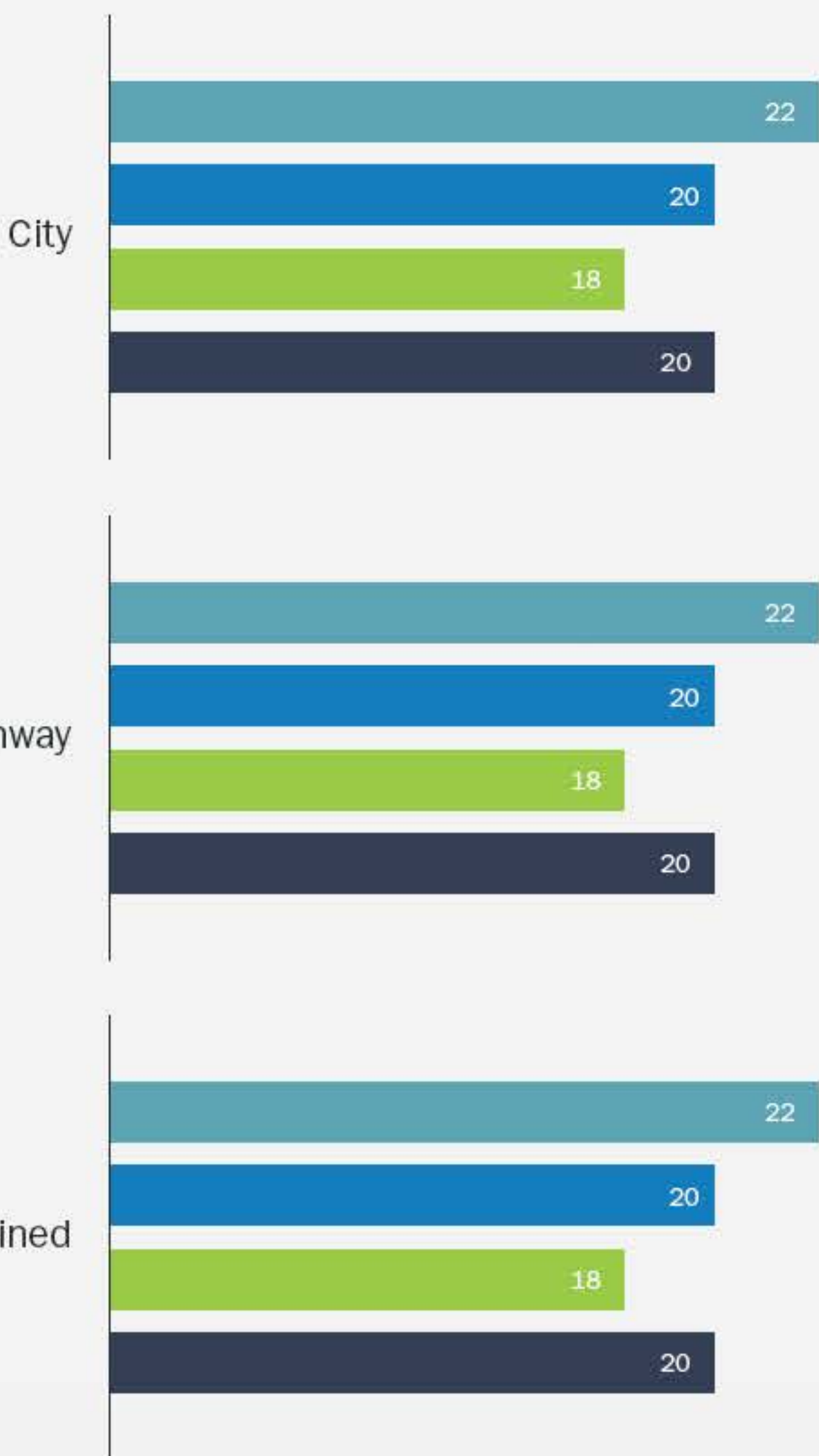
BMW S3



Acura C7





MILES PER GALLON (MPG) COMPARISONS

Facets:

BMW S3 All Sedans Acura C7 All MPG Data 

GREENHOUSE GAS (GHG) COMPARISONS

Facets:

BMW S3 All Sedans Acura C7 All GHG Data 



AUDI A8

Transmission:

Auto (AM6)

Drive:

2-Wheel Drive Rear

Fuel Usage:

Gasoline (Premium Unleaded)

MILES PER GALLON (MPG)

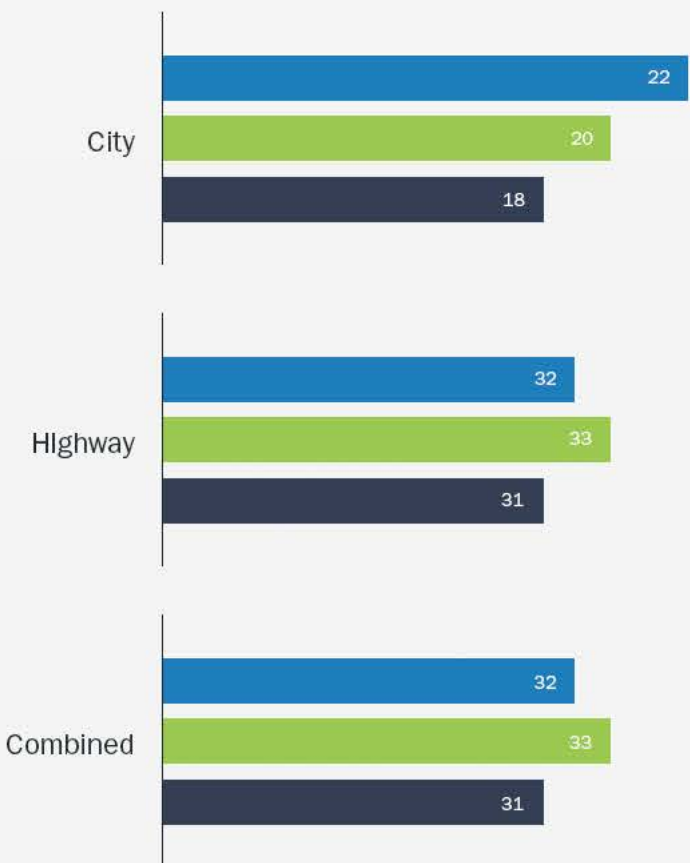


Detail from The Fuel Economy and Environment Label showing Fuel Economy for a vehicle

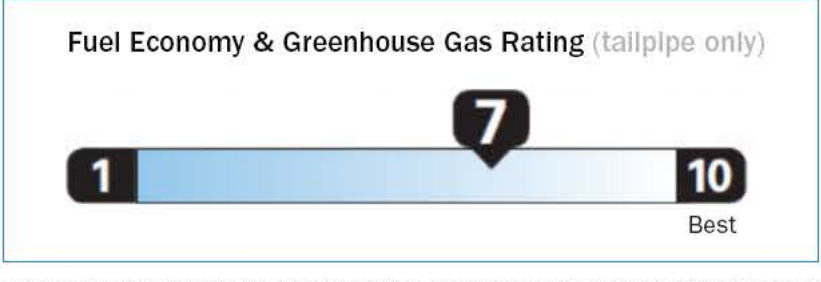
MPG COMPARISONS

Facets:

Audi A8 ☒ All Sedans ☐ All MPG Data ☐



GREENHOUSE GAS (GHG)




Detail of The Fuel Economy and Environment Label showing the Fuel Economy and Greenhouse Gas Rating for a vehicle.

GHG COMPARISONS

Facets:

Audi A8 ☒ All Sedans ☐ All GHG Data ☐



SIMILAR VEHICLES

check box to compare



2016 Toyota Prius Eco



2016 Toyota Prius Eco

COMPARE



UNDERSTANDING FUEL ECONOMY LABELS

Vehicles are ranked by their EPA combined city/highway rating. All-Electric vehicle (EV) fuel economy is given in Miles Per Gallon equivalent (MPGe), where 33.7 kWh = 1 gallon of gasoline. Plug-in hybrid Vehicles (PHEV) are ranked by their combined gas/electricity rating.

Combined MPG



5

smart fortwo EV Convertible
Combined MPG 107
Auto (A1)
City/Hwy 128/109



4

Fiat 500e
Comb. MPG 112
Auto (A1)
City/Hwy 122/93



3

Nissan Leaf (24 kW-hr battery pack)
Comb. MPG 114
Auto (A1)
City/Hwy 126/101



2

Volkswagen e-Golf
Comb. MPG 116
Auto (A1)
City/Hwy 126/105



1

Chevrolet Spark EV
Comb. MPG 119
Auto (A1)
City/Hwy 128/109



UNDERSTANDING FUEL ECONOMY LABELS

Tap each number to find out more

