

5169

Total Deliveries

4,41

Average Delivery Time

79,57%

On-Time Deliveries

583

Failed Deliveries

Status

Tudo

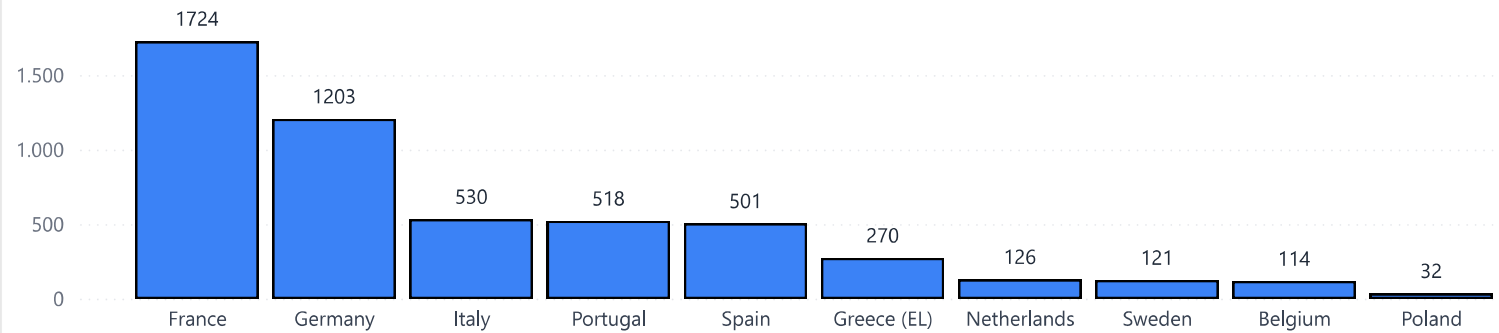
Customer Name

Tudo

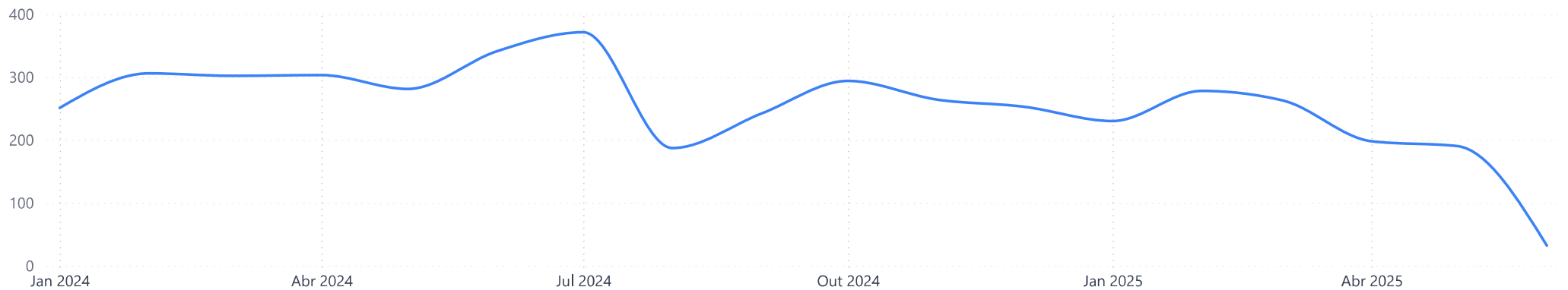
Industry

Tudo

### Deliveries by Destination



### Monthly Deliveries Trend



5169

Total Deliveries

4,41

Average Delivery Time

79,57%

On-Time Deliveries

583

Failed Deliveries

Destination

Tudo

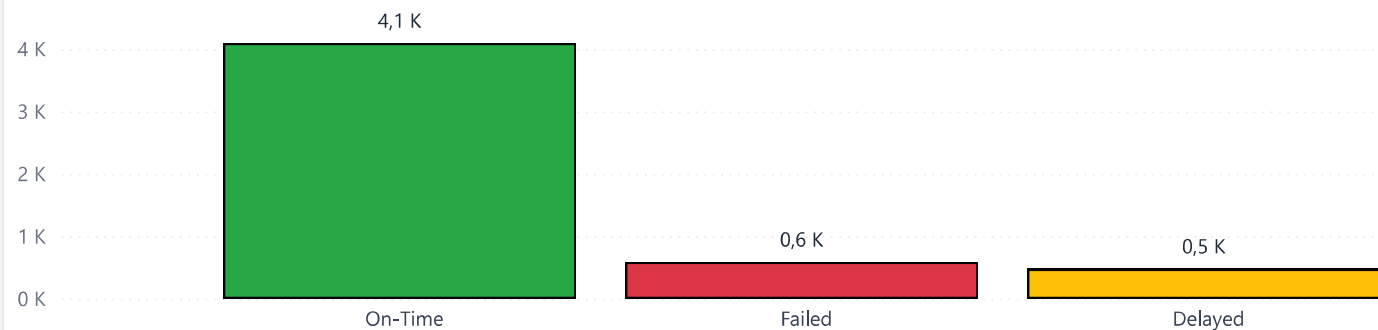
Mode

Tudo

Customer Name

Tudo

### Deliveries by Status



ID	Name	Destination	Status	Delivery Date	Delivery Days
1	Aroma Café & Co.	Germany	On-Time	08-01-2024	4
2	NutriPlus Foods	Spain	On-Time	08-01-2024	3
3	BioPure Cosmetics	Spain	On-Time	14-01-2024	4
4	Atlantic Pharma Ltd.	France	On-Time	13-01-2024	3
5	Southern Vineyards	Germany	On-Time	20-01-2024	4
6	Lusitronic Automation	Germany	On-Time	20-01-2024	4
7	EcoEnergy Global	Germany	On-Time	22-01-2024	5
8	Atlantic Fish Co.	Germany	On-Time	22-01-2024	5
9	PrimeLog Distribution	Germany	On-Time	22-01-2024	4
10	NutriPlus Foods	Germany	On-Time	22-01-2024	4
11	EcoEnergy Global	Germany	On-Time	30-01-2024	6
12	TechNova Solutions	Germany	On-Time	29-01-2024	4

Destination	Average Delivery Time	Total Deliveries	Total Gross Weight	On-Time
Austria	4,61	21	53.051,78	80,95%
Belgium	4,08	114	175.484,09	76,32%
France	4,02	1724	3.951.917,30	76,80%
Germany	4,85	1203	2.878.210,44	79,14%
Greece (EL)	5,64	270	207.205,48	87,41%
Italy	5,20	530	463.025,16	85,47%
Luxembourg	5,00	9	11.901,73	88,89%
Netherlands	5,02	126	2.477.637,40	88,10%
Poland	6,37	32	218.011,52	87,50%
Portugal	3,71	518	1.787.642,90	83,98%
Spain	2,96	501	4.585.572,01	75,85%
Sweden	7,69	121	137.510,11	67,77%