

Credit Card Transaction Report

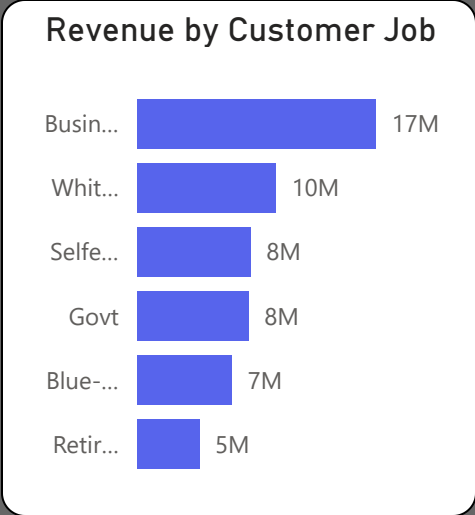
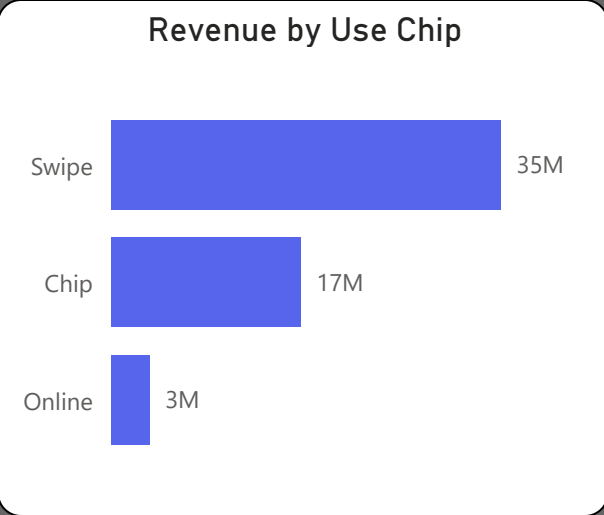
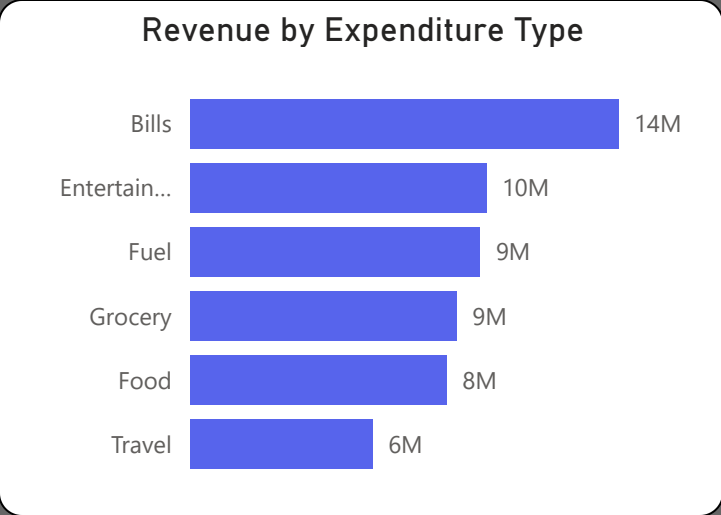
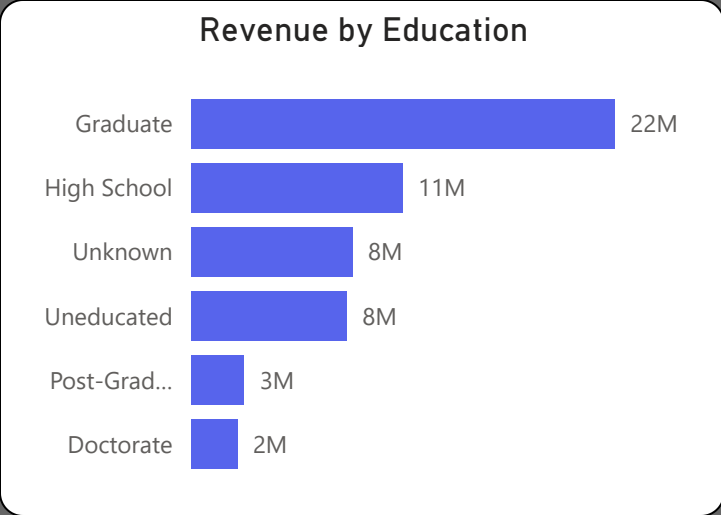
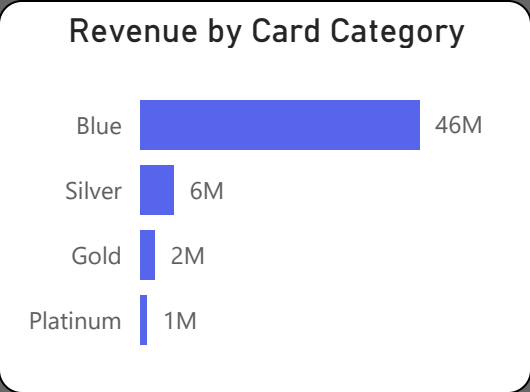
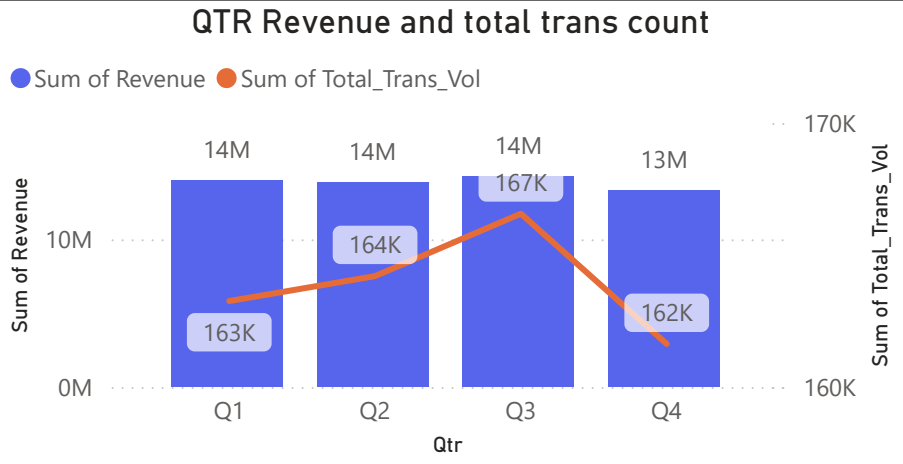


| Revenue | Interest | Amount | Count |
|----------------------|------------------|--------------------|-------------------|
| Sum of... 55.3... | Sum of... 45M | Sum of... 7.84M | Sum of... 656K |

| Week_Start_Date | | |
|------------------|------------------|------------------|
| 01 January 2023 | 08 January 2023 | 15 January 2023 |
| 22 January 2023 | 29 January 2023 | 05 February 2023 |
| 12 February 2023 | 19 February 2023 | 26 February 2023 |



| Card_Category | Sum of Revenue | Sum of Total_Trans_Amt | Sum of Interest_Earned |
|---------------|----------------|------------------------|------------------------|
| Blue | 4,61,39,397.74 | 36957875 | 64,95,887.74 |
| Silver | 55,86,332.28 | 4586746 | 8,12,081.28 |
| Gold | 24,54,072.16 | 2024078 | 3,73,784.16 |
| Platinum | 11,35,608.05 | 953314 | 1,61,629.05 |
| Total | 5,53,15,410.23 | 44522013 | 78,43,382.23 |



Credit Card Customer Report

Revenue

Sum of...

55.3...

Interest

Sum of...

45M

Income

Sum of...

576M

CSS

Average ...

3.19

Q4

Q3

Q2

Q1

M

F

30.22M

25.09M

Week_Start_Date

01 January 2023

08 January 2023

15 January 2023

22 January 2023

29 January 2023

05 February 2023

12 February 2023

19 February 2023

26 February 2023

Silver

Gold

Silver

Gold

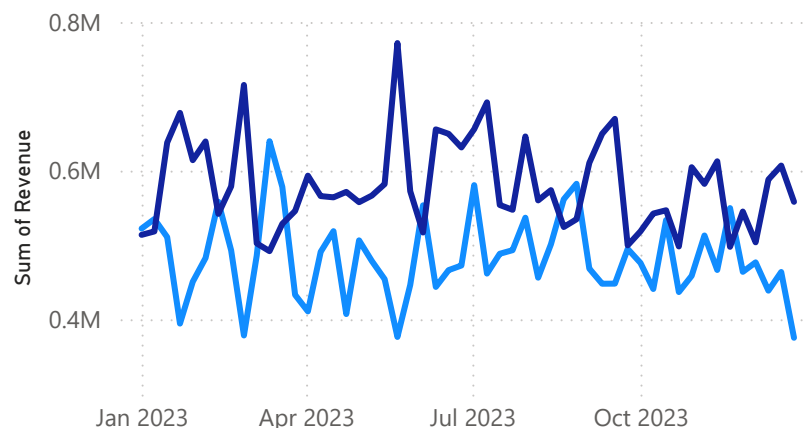
Blue

Platinum

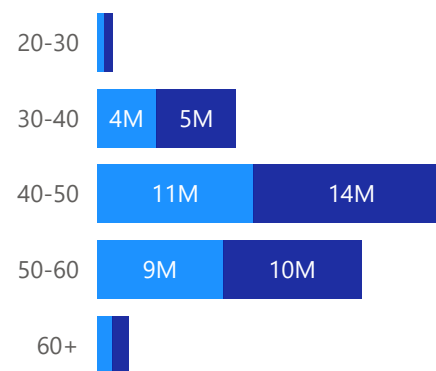
Blue

Platinum

Revenue by week



Revenue by Age group

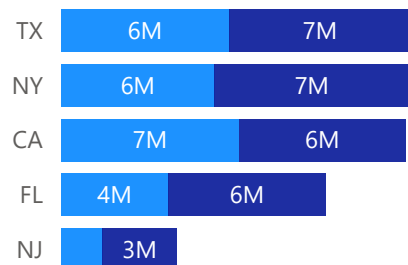


| Customer_Job | Sum of Revenue | Sum of Interest_Earned | Sum of Income |
|--------------|----------------|------------------------|---------------|
|--------------|----------------|------------------------|---------------|

| | | | |
|--------------|-----------------------|---------------------|------------------|
| Blue-collar | 69,04,278.57 | 9,52,800.57 | 72262158 |
| Businessman | 1,73,87,832.31 | 25,39,390.31 | 186959919 |
| Govt | 81,11,701.37 | 11,60,016.37 | 88773989 |
| Retirees | 45,35,184.24 | 6,30,359.24 | 48675030 |
| Selfemployed | 82,61,757.81 | 11,19,741.81 | 75313288 |
| White-collar | 1,01,14,655.93 | 14,41,073.93 | 103930055 |
| Total | 5,53,15,410.23 | 78,43,382.23 | 575914439 |

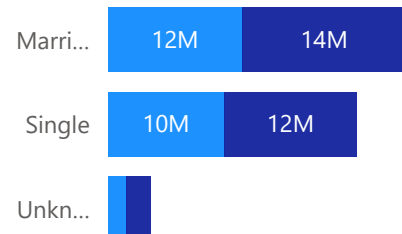
Top 5 States

Gender ● F ● M



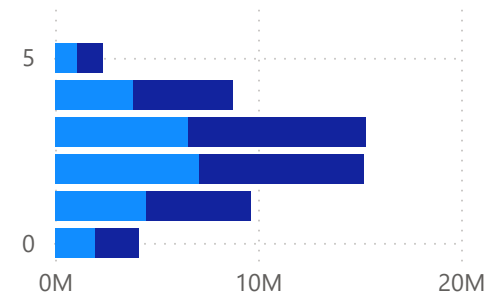
Revenue by martial status

Gender ● F ● M



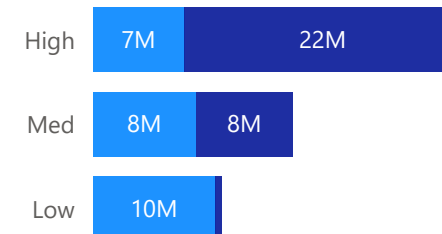
Revenue by dependent count

Gender ● F ● M



Revenue by Income Group

Gender ● F ● M



Revenue by Education

Gen... ● F ● M

