

# CREDIT CARD TRANSACTION REPORT

Week\_Start\_Date

All

Revenue

55.3M

Amount

44.5M

Interest

7.84M

Count

655.7K

Q4

Q3

Q2

Q1

F

M

Silver

Blue

Gold

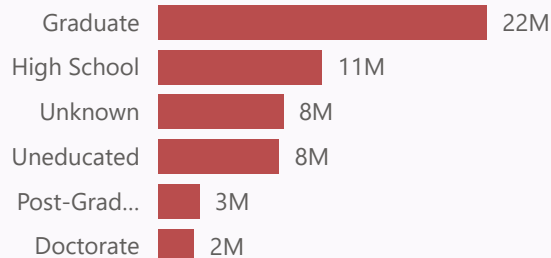
Platinum

Med

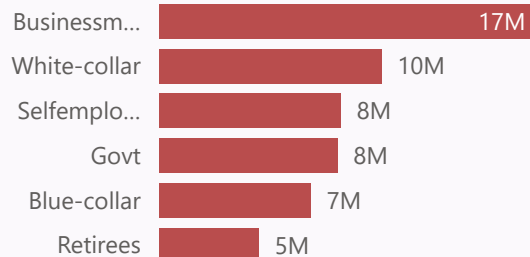
low

High

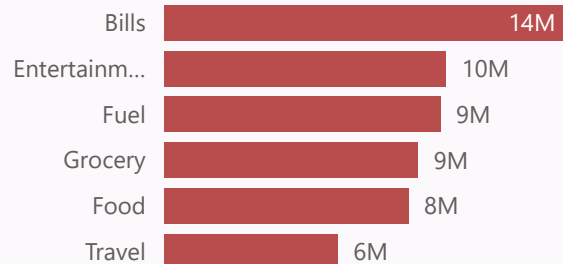
## Revenue by Education



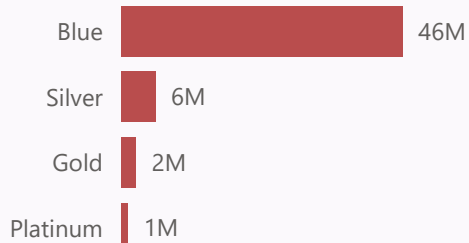
## Revenue by Customer job



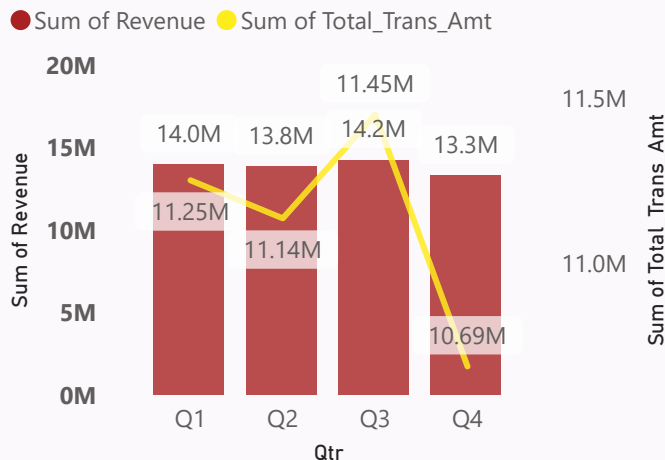
## Revenue by Expenditure Type



## Revenue by Card category

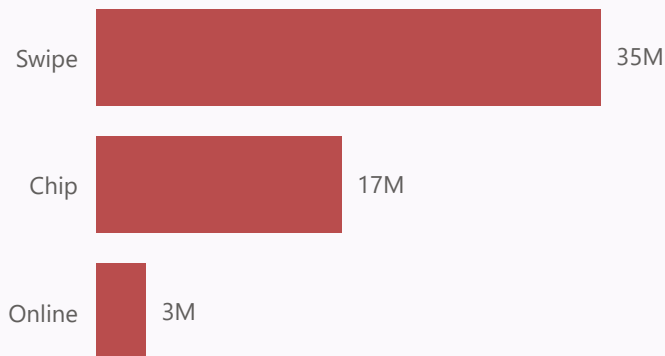


## QTR Revenue and Total Trans Count



Card_Category	Sum of Revenue	Sum of Total_Trans_Amt	Sum of Interest_Earned
Blue	46M	36957875	64,95,887.74
Gold	2M	2024078	3,73,784.16
Platinum	1M	953314	1,61,629.05
Silver	6M	4586746	8,12,081.28
Total	55M	44522013	78,43,382.23

## Revenue by Use chip



# CREDIT CARD CUSTOMER REPORT

M30M

F25M

Week\_Start\_Date

All

Revenue55.3M

Total Interest8M

Income576M

CSS3.19

Q4

Q3

Q2

Q1

Swipe

Online

Chip

Silver

Blue

Gold

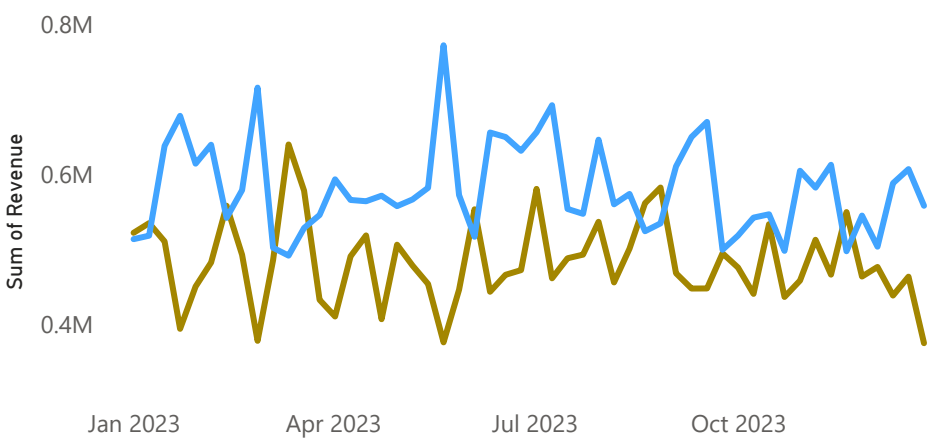
Platinum

Med

low

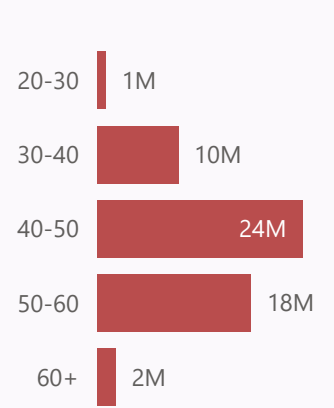
High

Sum of Revenue by Year, Month, Day and Gender

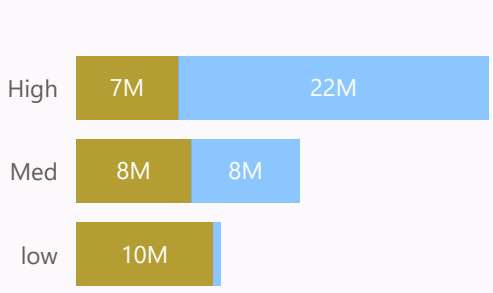


Customer_Job	Sum of Revenue	Sum of Interest_Earned	Sum of Income
Businessman	17387832	25,39,390.31	186959919
White-collar	10114656	14,41,073.93	103930055
Selfemployeed	8261758	11,19,741.81	75313288
Govt	8111701	11,60,016.37	88773989
Blue-collar	6904279	9,52,800.57	72262158
Retirees	4535184	6,30,359.24	48675030
Total	55315410	78,43,382.23	575914439

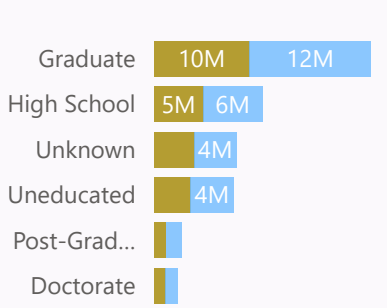
Revenue by Income



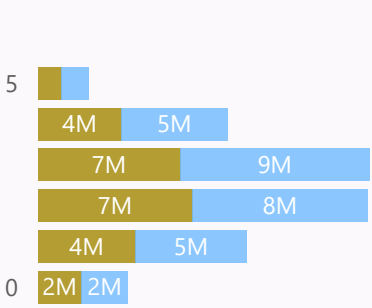
Revenue by Income



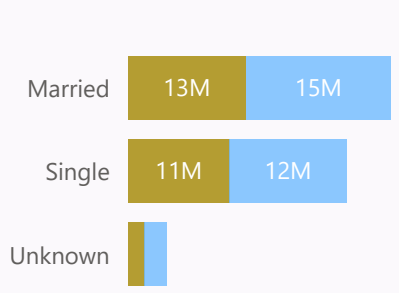
Revenue by Educational level



Revenue by Dependent count



Revenue by Married Status



Revenue by State

