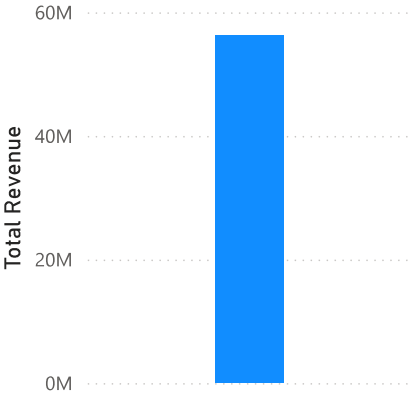
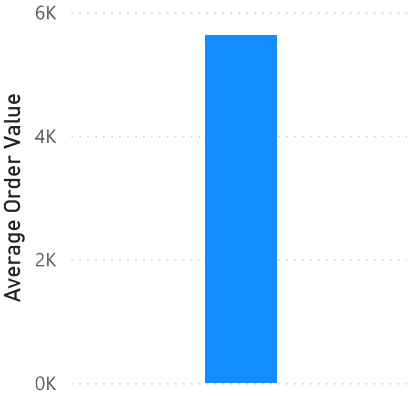


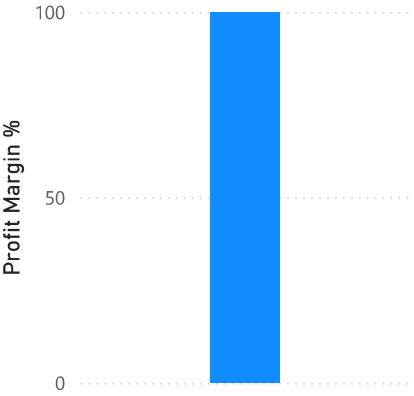
Total Revenue



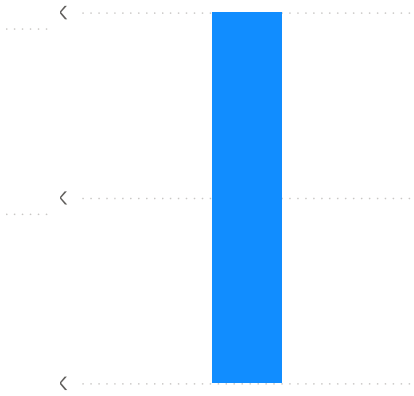
Average Order Value



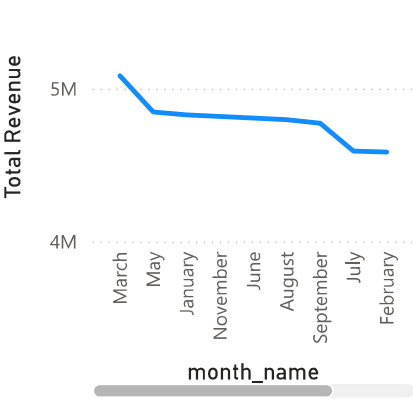
Profit Margin %



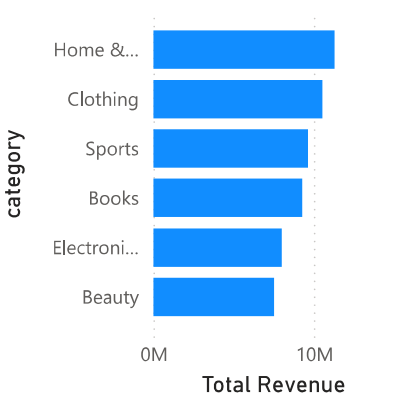
Total Transactions



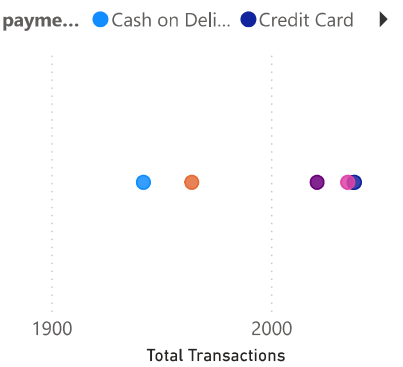
Total Revenue by month_name



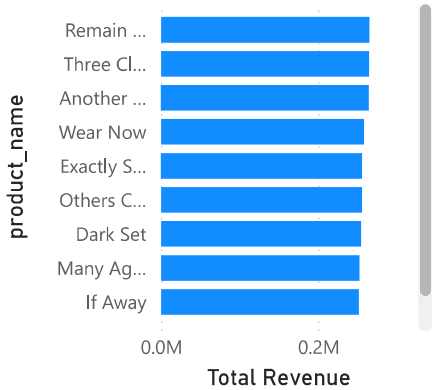
Total Revenue by category



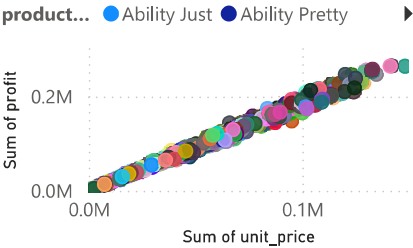
Total Transactions by payment_method_name



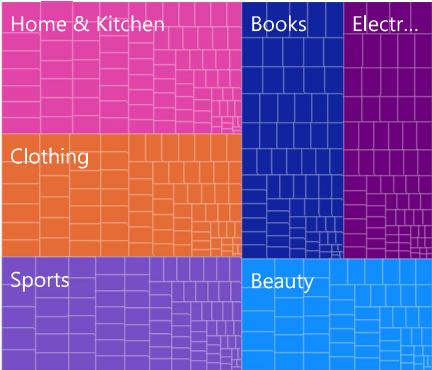
Total Revenue by product_name



Sum of unit_price and Sum of profit by product_name

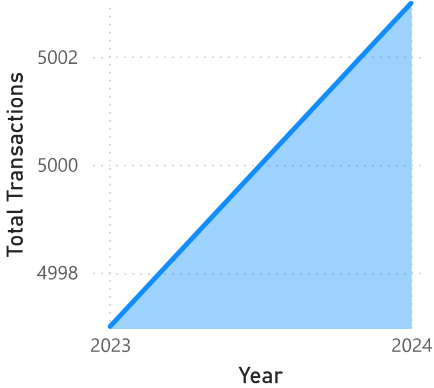


Total Revenue by category and sub_category



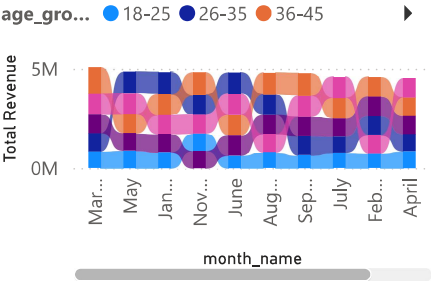
product_name	Sum of profit	Sum of quantity
Remain Tough	2,65,044.22	286
Three Clearly	2,64,634.22	298
Another Side	2,64,365.96	296
Wear Now	2,58,060.22	288
Exactly Sport	2,55,859.18	306
Others Choose	2,55,751.92	304
Dark Set	2,54,485.00	278
Many Agree	2,52,413.96	284
If Away	2,51,565.22	292
Total	5,62,46,009.24	118882

Total Transactions by Year



customer_id	Total Transactions	Total Reven
CUST0017	20	1,44,446.
CUST0150	20	1,52,712.
CUST0159	16	1,16,865.
CUST0205	18	1,14,243.
CUST0268	17	1,13,972.
CUST0360	15	1,25,205.
CUST0445	15	1,25,854.
CUST0625	19	1,24,715.
CUST0685	17	1,19,629.
CUST0865	21	1,23,192.
Total	178	12,60,836.

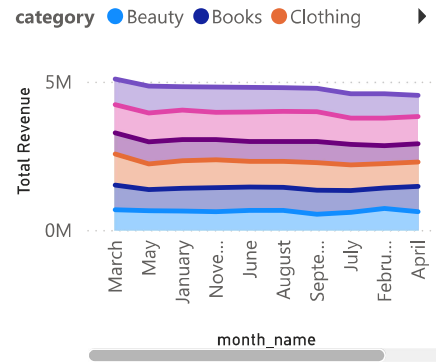
Total Revenue by month_name and age_group





Map and filled map visuals are disabled. To enable them, go to File > Options and settings > Options > Global > Security. [See details](#)

Total Revenue by month_name and category



Total Revenue by day_name

