

# Super Store Sales Dashboard

Region

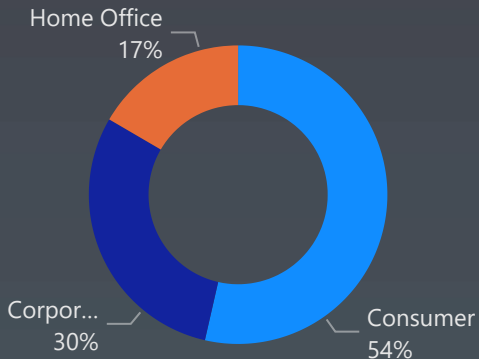
Central

East

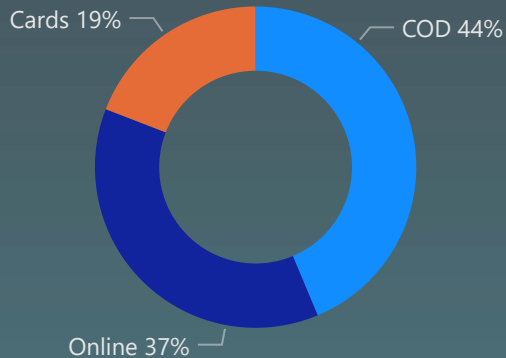
South

West

## Sum of Sales by Segment



## Sum of Sales by Payment Mode



Orders

252.12K

Sales

3529

Profit

26.55K

Ship Days

4

## Monthly Sales by YoY

Year ● 2019 ● 2020

50K

0K

January

February

March

April

May

June

July

August

September

October

November

December

## Sales by Category

Office Supplies

100K

Technology

79K

Furniture

73K

## Sales by Ship Mode

Standard Class

48K

Second Class

21K

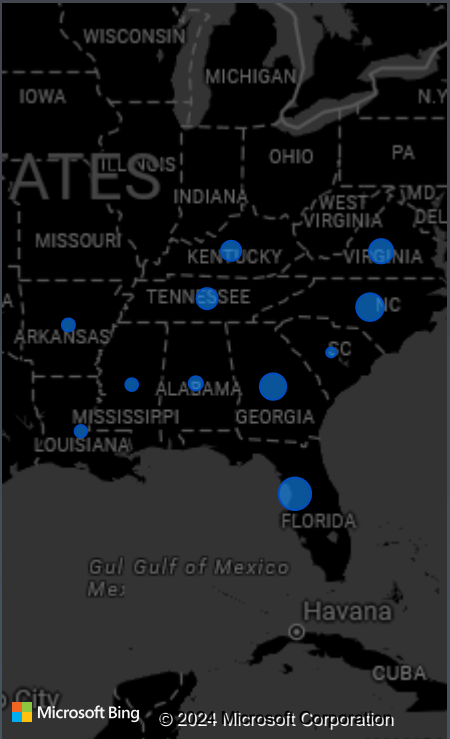
First Class

13K

Same Day

6K

## Profit by State



## Sales by SubCategory

Phones

36K

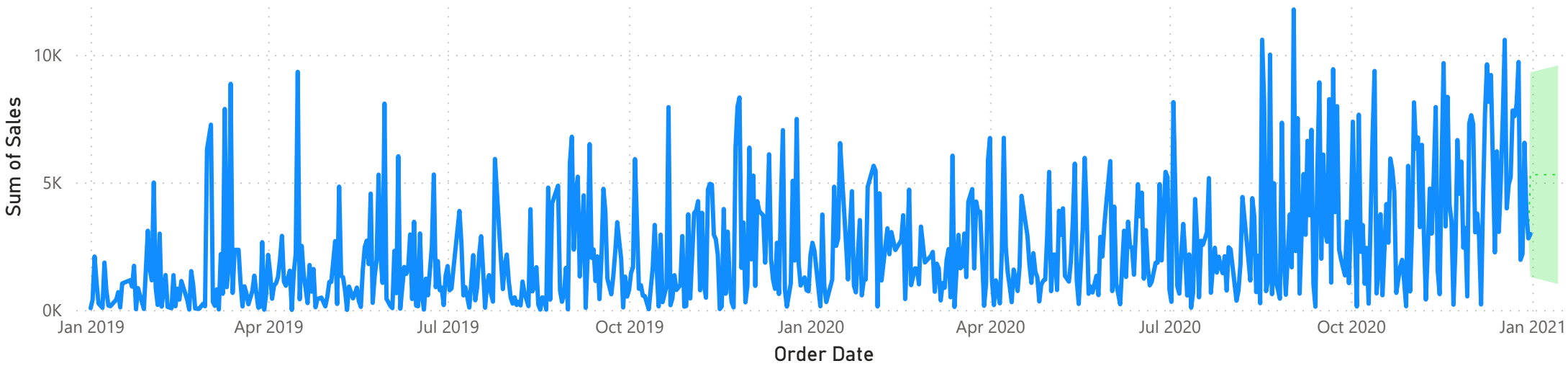
Tables

26K

Storage

26K

Sum of Sales by Order Date



Sum of Sales by Order Date

