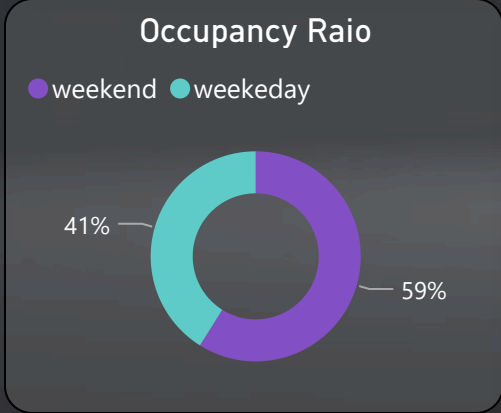
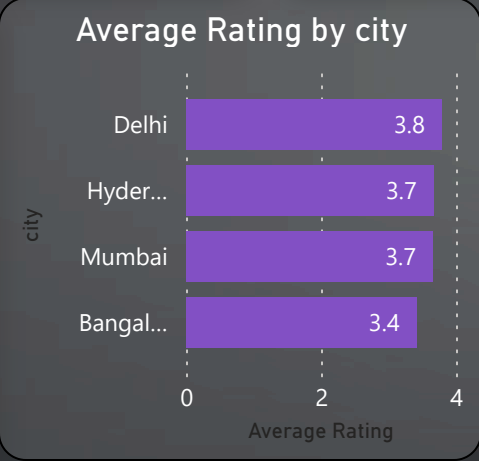
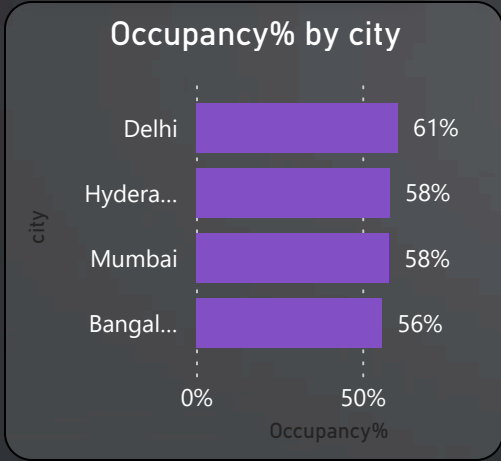


CITY

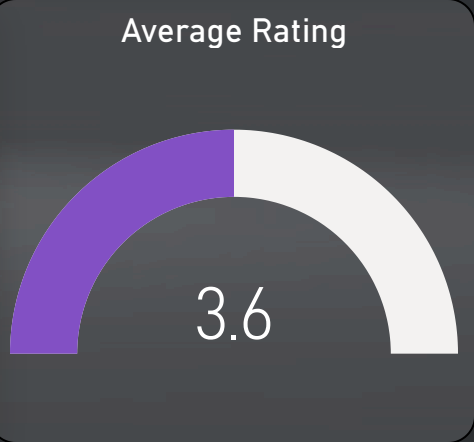
All

Month

All



property_name	Revenue	Occupancy%	Average Rating	Total Booking	Total Capacity
Atliq Bay	₹ 26,00,51,178	58%	3.71	21389	3661
Atliq Blu	₹ 26,08,55,522	62%	3.96	21795	3514
Atliq City	₹ 28,58,11,939	60%	3.69	23323	3919
Atliq Exotica	₹ 32,03,12,468	57%	3.62	23441	4094
Atliq Grands	₹ 21,15,32,764	53%	3.10	17035	3238
Atliq Bay	₹ 26,00,51,178	58%	3.71	21389	3661
Total	₹ 1,70,87,71,229	58%	3.62	134590	23257



Revenue

₹ 2bn

Trend(Total Booking & Occupancy%)

134.6K✓

Goal: 0.1K% (+23257500%)

AtliQ Hospitality Analysis

Total Booking

135K

Occpancy %

58%

Total Cancellation

33420

