

# E commerce Performance Dashboard



Select Customer Segmentations

High Expenditure

Low Expenditure

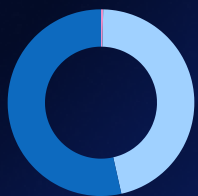
Medium Expenditure

On Time Delivery Percentage  
%



Amount of Orders ech Year

2016 2017 2018



  
Delivery Performance  
-5  
Delivery Difference

31K

Total Orders

12.42

Average Delivery Time

230.86

Average Order Value

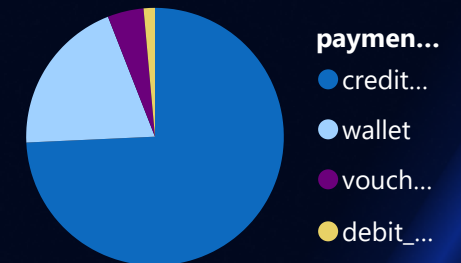
7.18M

Total Payment Value

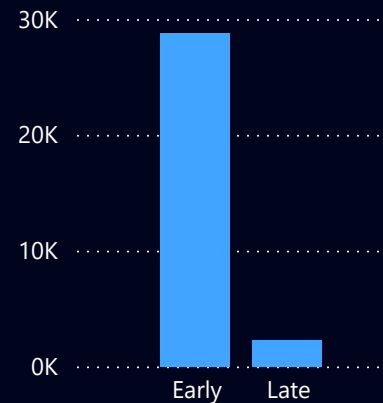
Order Status depend on order id



Different Payment Type



Count Of DeliveryStatus



order estimated delivery VS order delivered timestamp

