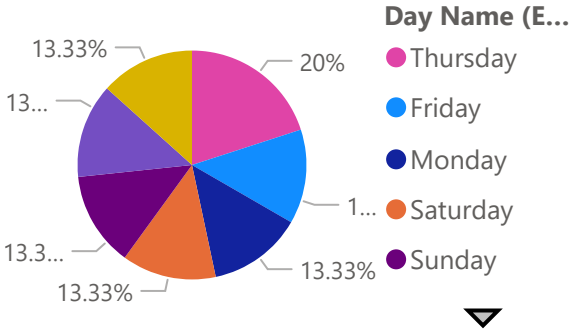
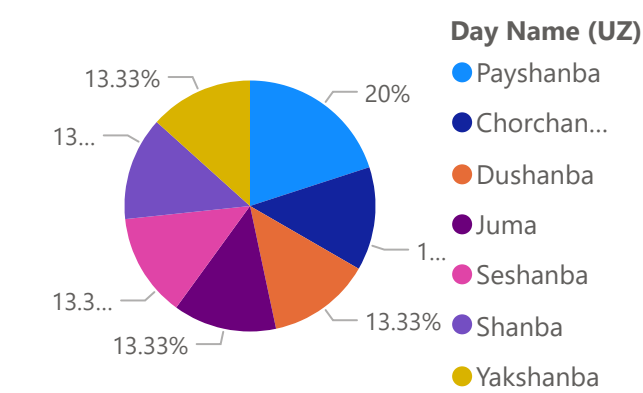


Year	Friday	Monday	Saturday	Sunday	Thursday	Tuesday	Wednesday	Total
2025	29	35	31	33	36	37	9	210
Total	29	35	31	33	36	37	9	210

Count of Date by Day Name (EN)



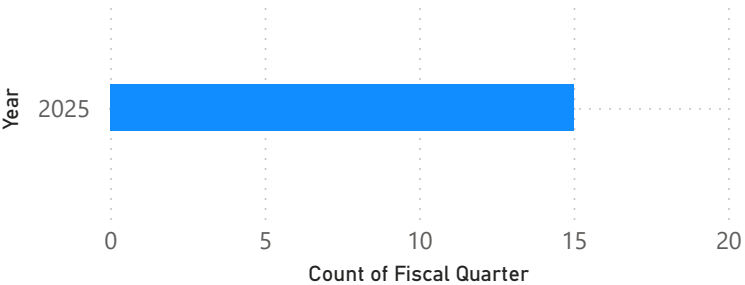
Count of Date by Day Name (UZ)



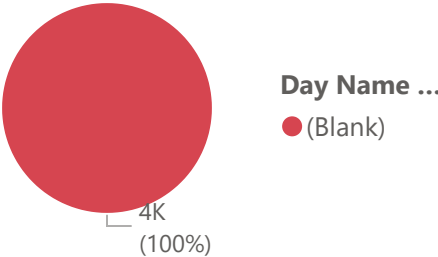
Month Name and Region

Region (Blank) East North South

Count of Fiscal Quarter by Year



Sum of Amount by Day Name (UZ)



Sum of Amount by SaleDate

