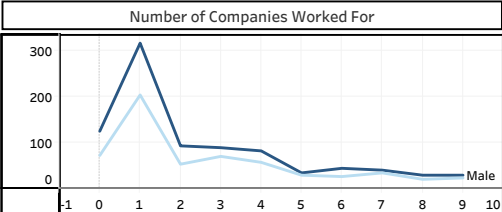


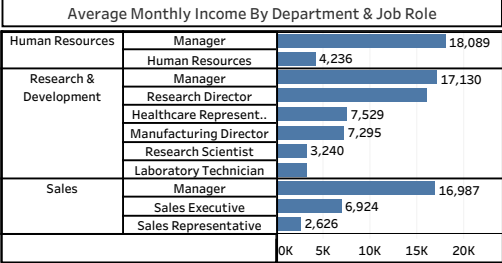
Average Age By Department & Job Role			
		Female	Male
Human Resources	Manager	50.50	47.71
	Human Resources	34.44	35.97
Research & Development	Manager	47.50	44.73
	Research Director	41.91	45.47
	Healthcare Representative	38.90	40.39
	Manufacturing Director	38.64	37.96
	Research Scientist	33.99	34.39
Sales	Laboratory Technician	35.27	33.52
	Manager	47.32	47.39
	Sales Executive	37.83	36.25
	Sales Representative	30.05	30.62

Gender & Marital Status			
Male Married 401	Male Single 271	Female Married 272	
	Male Divorced	Female Single	

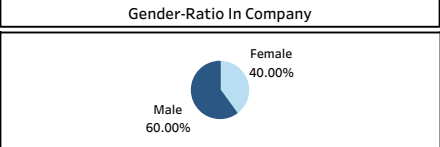
Total Employees By Education Field	
Life Sciences	606
Medical	464
Marketing	159
Technical Degree	132
Other	82
Human Resources	27



Total Employees 1,470		Average Age 36.92
--------------------------	--	----------------------



Gender & Job Role		
	Female	Male
Sales Executive	132	194
Research Scientist	114	178
Laboratory Technician	85	174
Manufacturing Director	72	73
Healthcare Representative	51	80
Manager	47	55
Sales Representative	38	45
Research Director	33	47
Human Resources	16	36



Total Employees By Department & Job Role		
Human Res..	Human Resources	52
	Manager	11
Research & Development	Research Scientist	292
	Laboratory Technician	259
	Manufacturing Director	145
	Healthcare Representative	131
	Research Director	80
Sales	Manager	54
	Sales Executive	326
	Sales Representative	83
	Manager	37