

Navigation

Home

Action

Detail

HR Dashboard

Full Insights

Total Employees

1,470



Male

882  
60%



Female

588  
40%

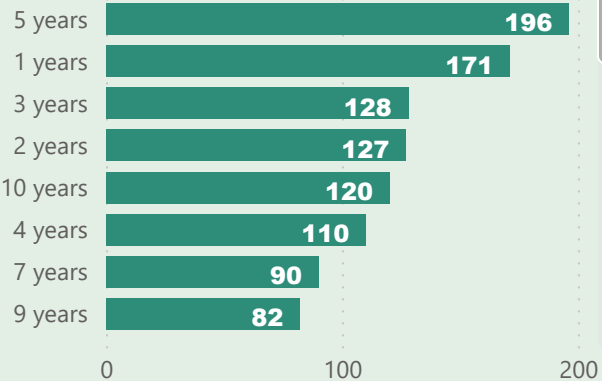
Due for Promotion

72  
4.9%

Not Due for Promotion

1,398  
95.1%

Service Year



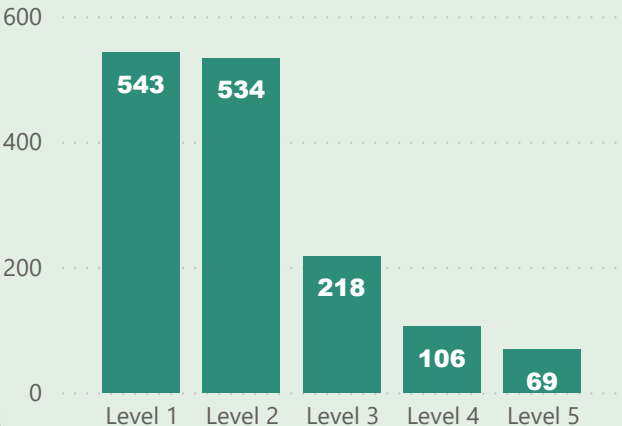
On Service

1,353  
92.0%

Retrenched

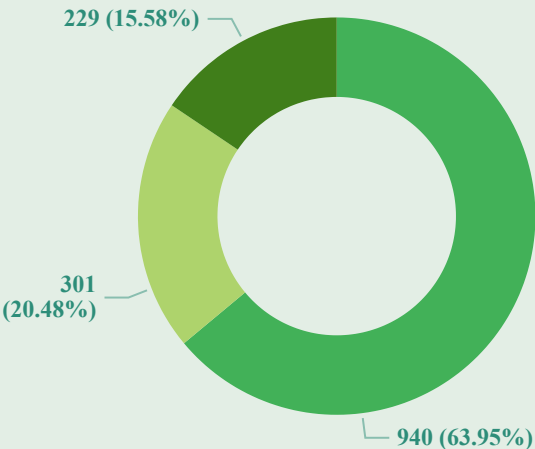
117  
8.0%

Job Levels



Total Emp by Distance Status

very close close Very Far



HR Dashboard

Full Insights

Total Employees

1,470



Male

882

60%



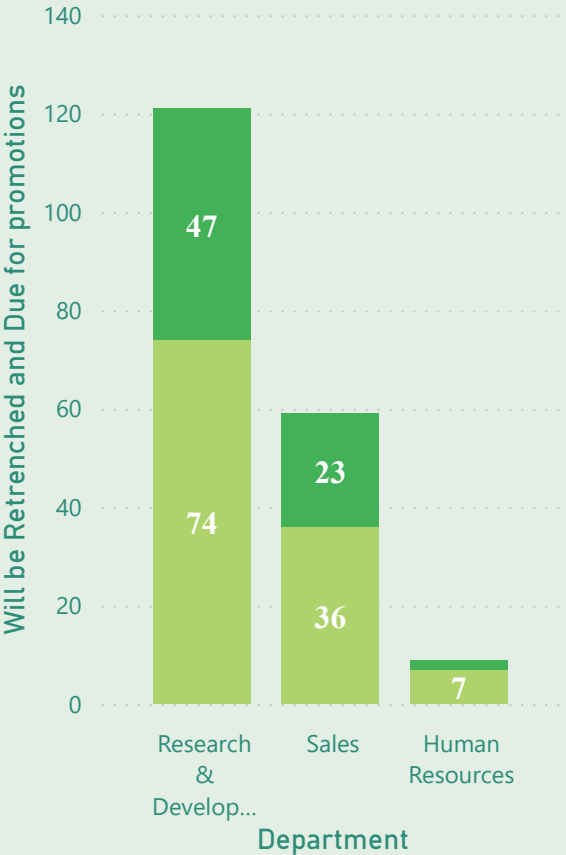
Female

588

40%

Will be Retrenched and Due for promotions by Department

Will be Retrenched Due for promotions



Employee name	Due for promotions
Abbey Schindler	0
Abe J Macleod	0
Abe Morales	0
Abe X Paro	0
Abram Q Keffer	0
Abram S Manrique	0
Adalberto W Creek	0
Adam B Katzer	0
Adelaide L Harrop	1
Adele M Burnam	0
Adelia Abbas	0
Adelia U Villagomez	0
Adell W Trower	0
Adella U Foushee	0
Adelle E Brunner	0
Adria M Melendrez	0
Total	72

Employee name	Will be Retrenched
Adalberto W Creek	1
Adelaide L Harrop	1
Alexis Q Grose	1
Allyn O Farrior	1
America V Lobel	1
Amiee Z Chaffins	1
Andrew Detweiler	1
Asa E Kunze	1
August C Navarette	1
Bell N Molinaro	1
Bennie E Manfredi	1
Benny S Brinker	1
Bernie M Kish	1
Brendon E Mone	1
Bridget D Spadaro	1
Buck H Rancourt	1
Total	117

Navigation

Home

Action

Detail

HR Dashboard

Full Insights

Total Employees

1,470

Male

882  
60%



Female

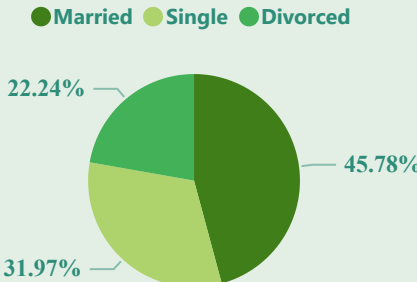
588  
40%



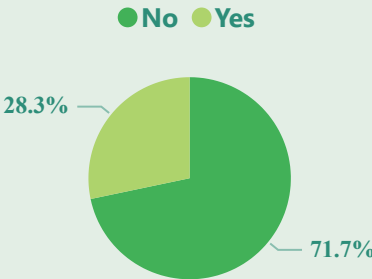
Emp by Job Satisfaction



Emp by Marital Status



Emp by Over Time



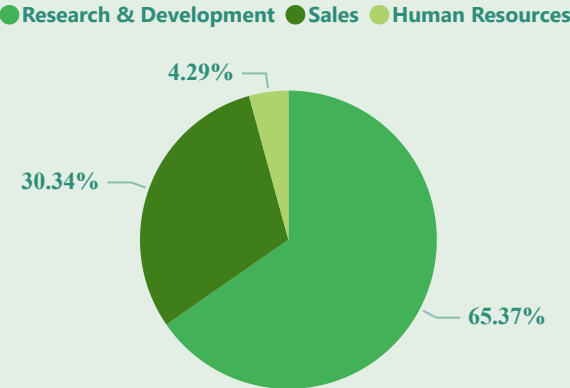
High Rated

85%

Low Rated

15%

Emp by Department



JobRole	Total Emp	Will be Retrenched	Due for promotions
Sales Representative	83	0	0
Sales Executive	326	20	16
Research Scientist	292	5	3
Research Director	80	20	8
Manufacturing Director	145	9	4
Manager	102	44	22
Laboratory Technician	259	5	3
Human Resources	52	1	0
Healthcare Representative	131	13	16
Total	1,470	117	72