

Car Market Insights – Power BI Dashboard

Brand

- ☐ Audi
- ☐ BMW
- ☐ Ford
- ☐ Honda
- ☐ Mercedes
- ☐ Tesla
- ☐ Toyota

Brand	Model	Sum of Price	Sum of Mil
Audi	Q7	18,27,008.95	493
Mercedes	GLA	17,75,267.79	561
BMW	5 Series	17,49,629.25	489
Tesla	Model Y	17,26,240.94	451
Toyota	Camry	16,87,700.62	355
Tesla	Model 3	16,70,967.34	382
Toyota	Corolla	16,27,399.04	396
Toyota	Corolla	15,70,259.49	442
Mercedes	GLC	15,40,830.79	413
Toyota	RAV4	15,24,488.56	343
Audi	A3	15,13,876.32	542
Audi	A3	15,03,210.50	483
Honda	Accord	14,98,689.27	390
Honda	Fit	14,94,609.86	399
Ford	Focus	14,76,038.26	308
Toyota	Camry	14,66,468.18	460
BMW	3 Series	14,65,520.80	338
BMW	X3	14,43,973.78	457
Honda	CR-V	14,40,299.56	460
BMW	3 Series	14,29,619.03	352
Honda	Fit	14,26,523.87	343
Audi	A4	14,11,618.65	422
Mercedes	E-Class	14,08,097.44	301
Audi	Q7	13,92,036.60	341
Ford	Fiesta	13,90,929.08	408
Total		13,15,95,056.33	37437.4

Total Cars

2500

Total Cars

Avg Price

52.64K

Average Price

Avg Mileage

149.75K

Average Mileage

Max Price

99.98K

Max Price

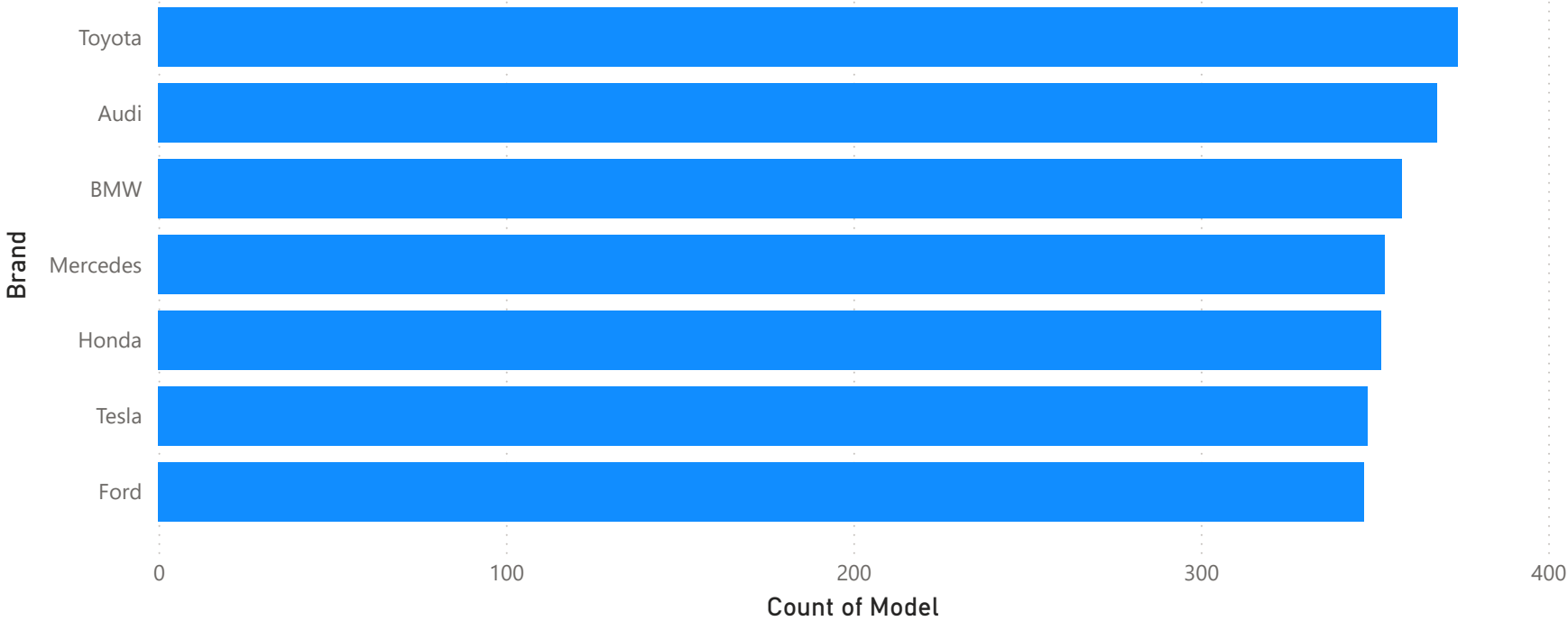
Min Price

5.01K

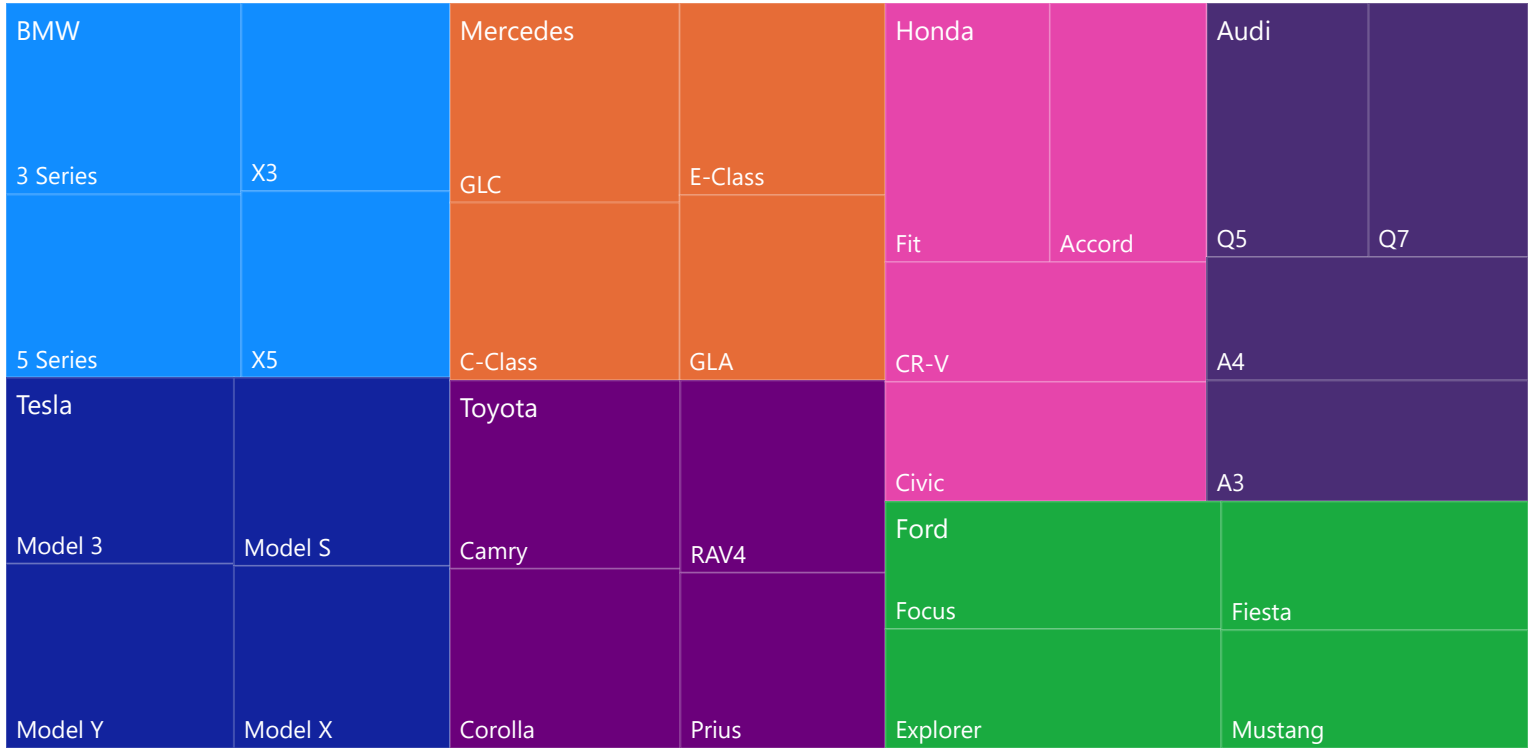
Min Price



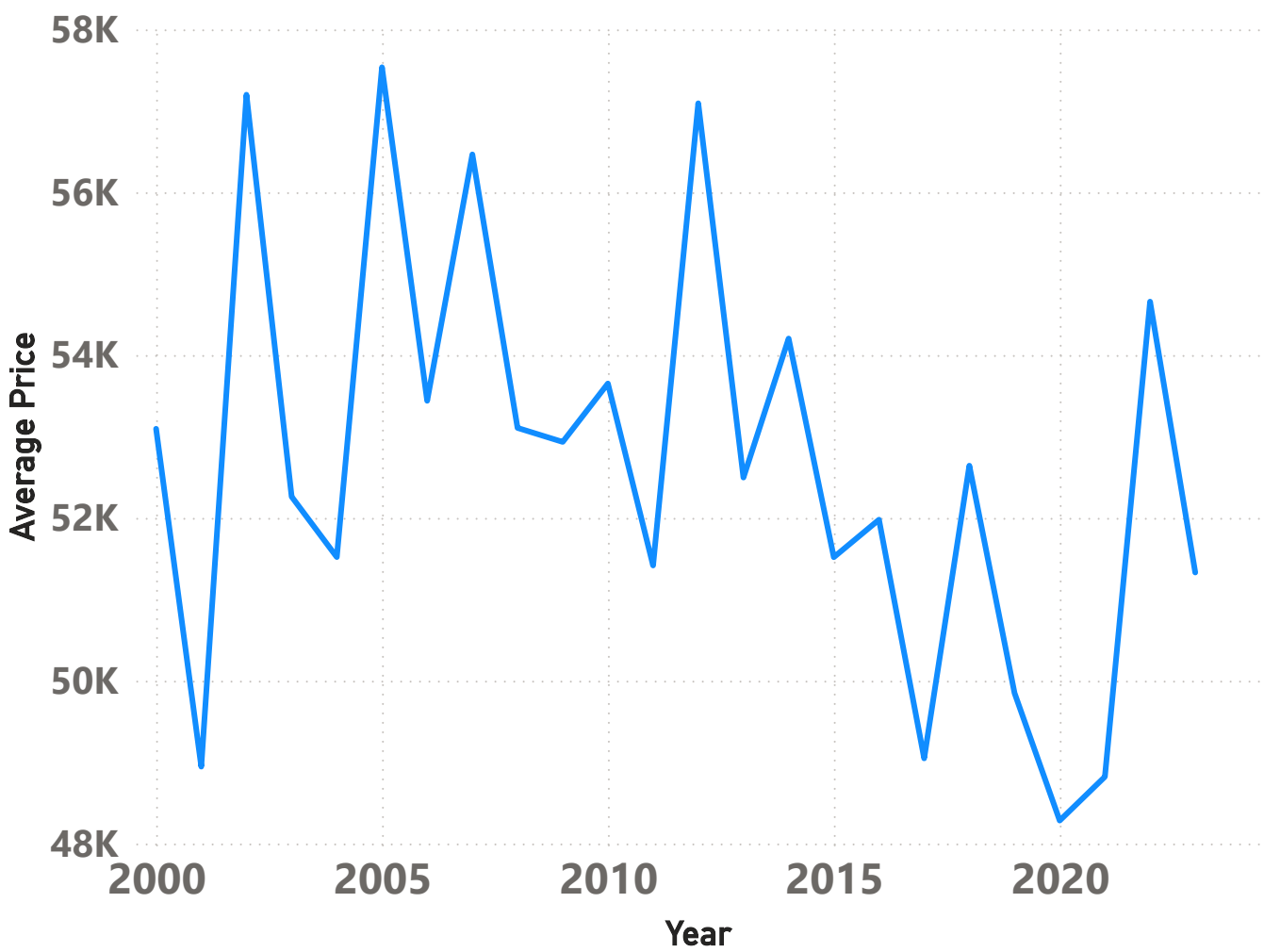
Cars by Brand



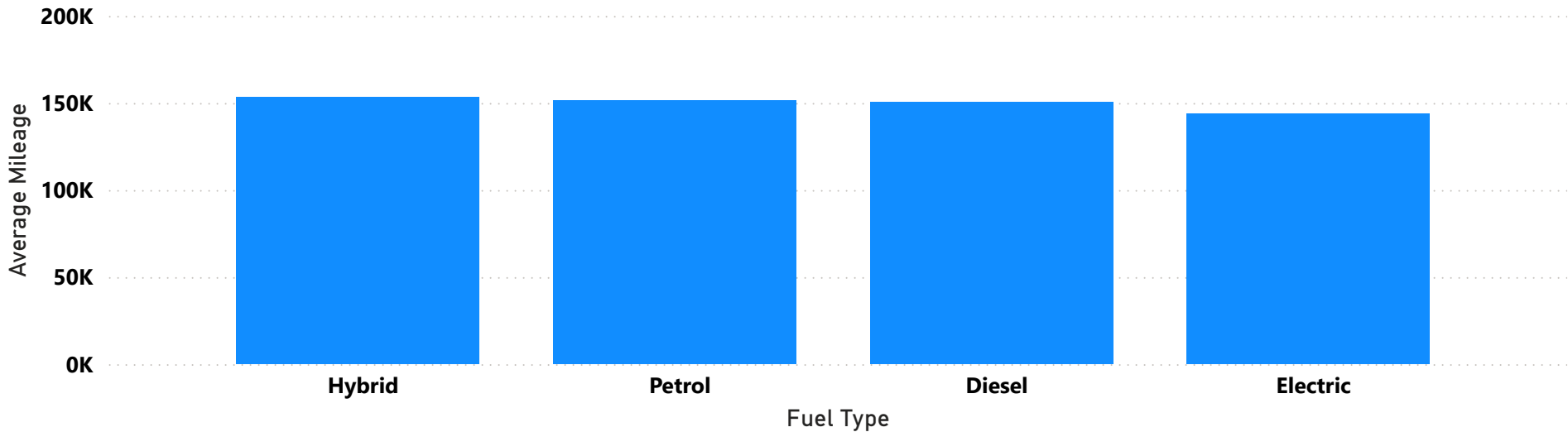
Average Price by Brand and Model



Average Price by Year



Average Mileage by Fuel Type



Sum of Mileage by Engine Size

