

# Sales Dashboard

Central

East

South

West

Year

All

Clear

Total Sales

₹ 2.30M

Total Profit

₹ 286.01K

Total Quantity

38K

Average Order to Ship

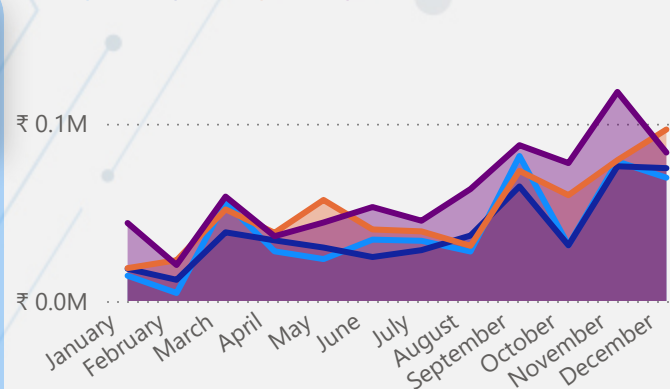
3.96

Return


296

Sales by Month

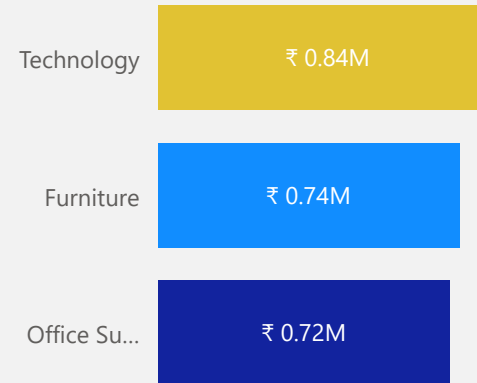
Year ● 2014 ● 2015 ● 2016 ● 2017



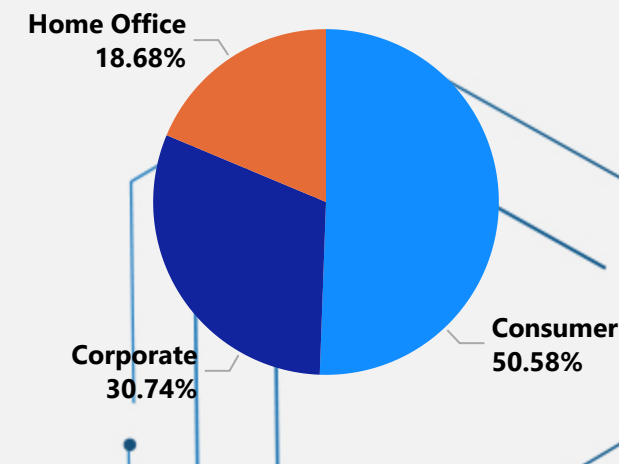
Sales by Sub Category



Sales by Category

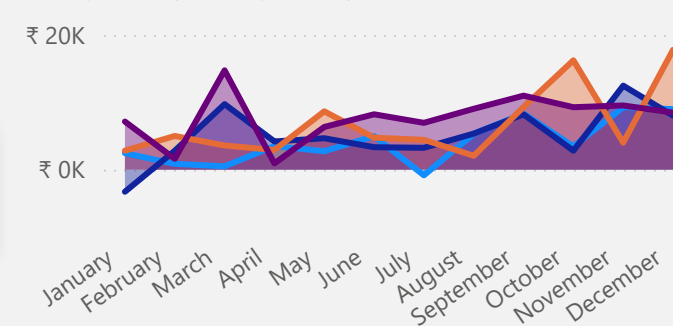


Sum of Sales by Segment

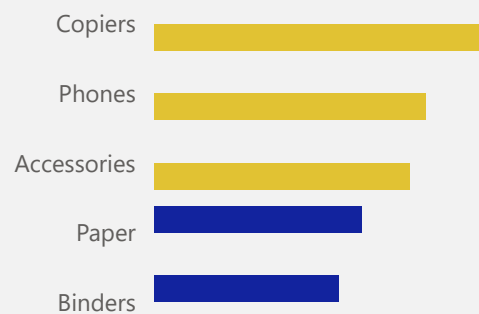


Profit by Month

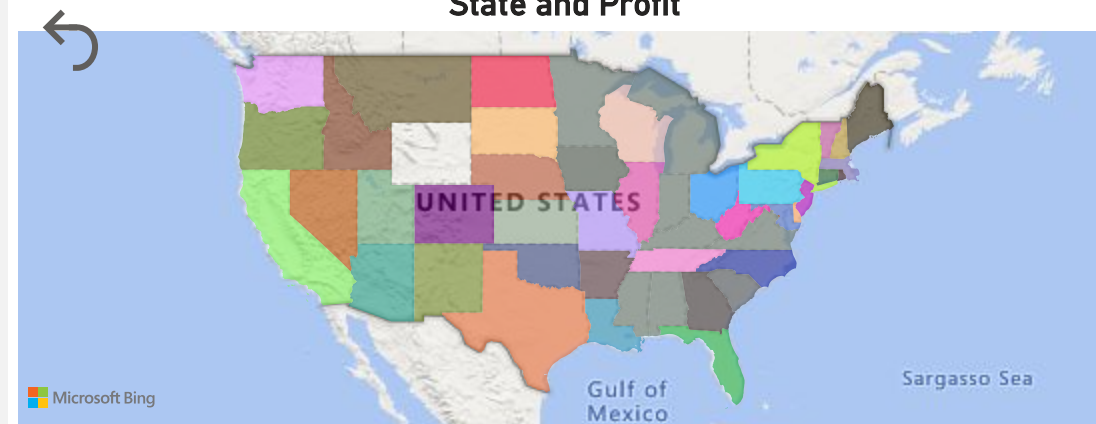
Year ● 2014 ● 2015 ● 2016 ● 2017



Profit by Sub Category



State and Profit



# Profit Dashboard

Central

East

South

West

Year

All

Clear

Total Sales

₹ 2.30M

Total Profit

₹ 286.01K

Total Quantity

38K

Average Order to Ship

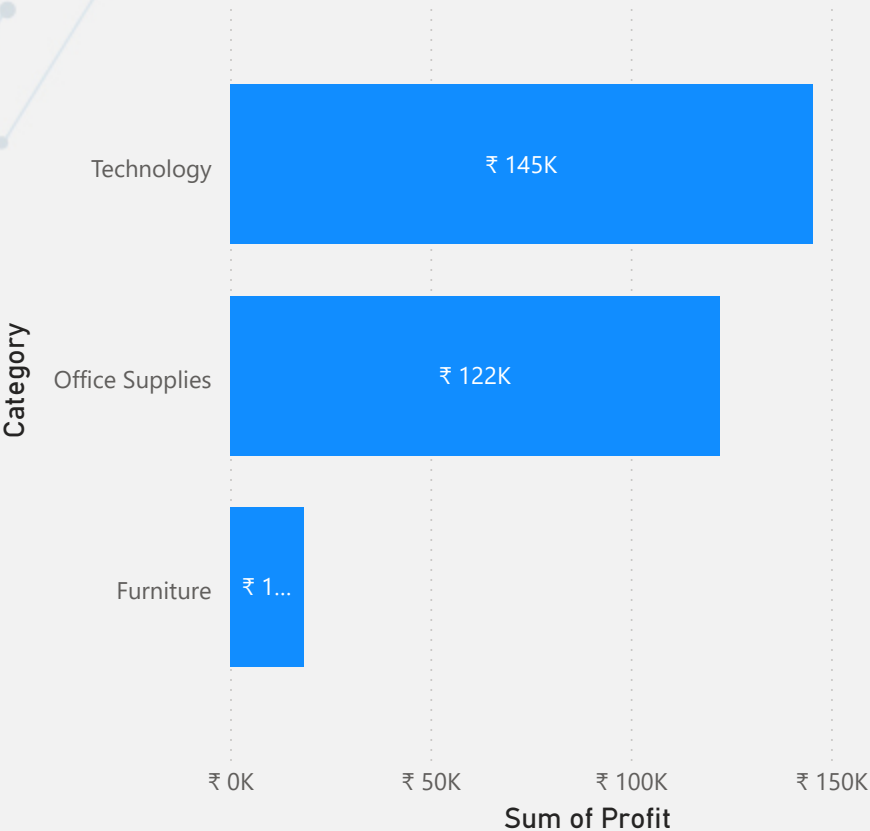
3.96

Return

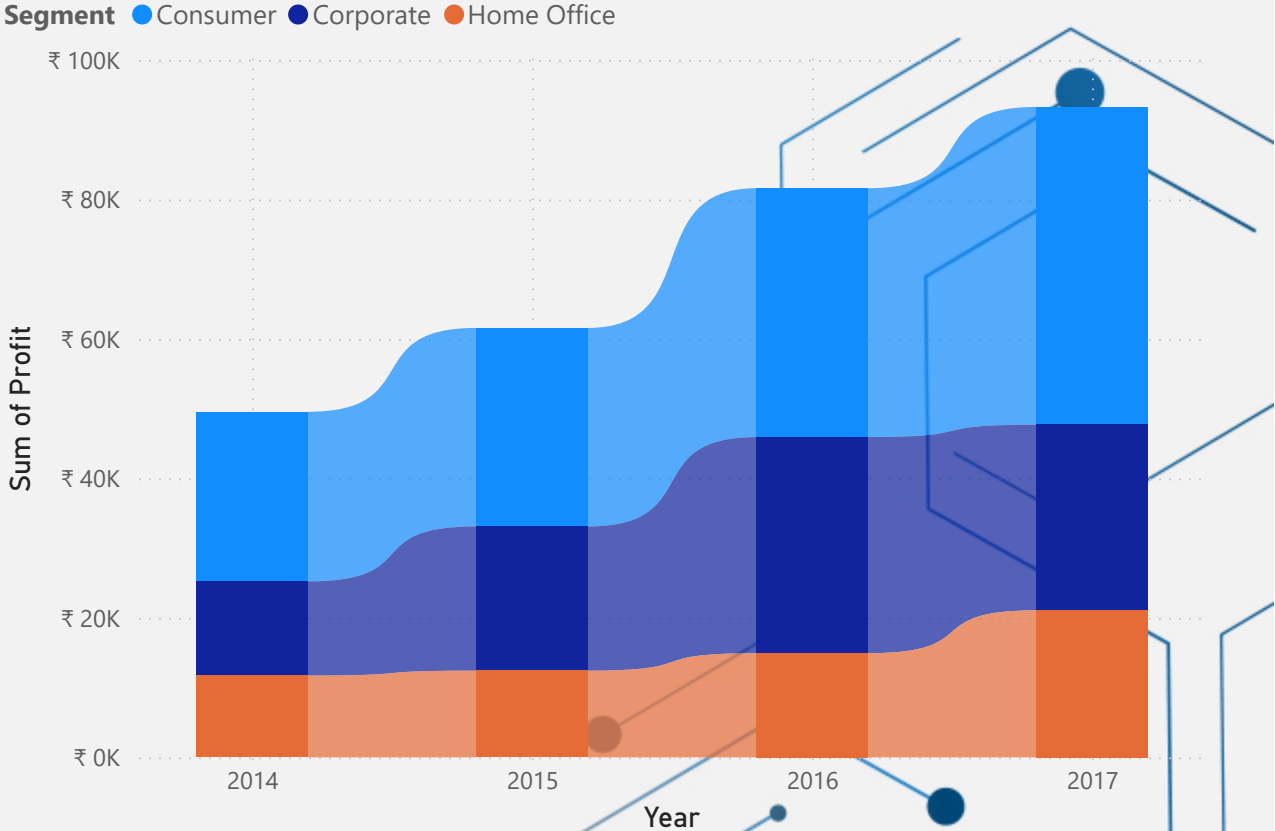
296



Profit by Category- Hierarchy



Profit by Segment



# Shipment Analysis

Central

East

South

West

Year

All

Clear

Total Sales

₹ 2.30M

Total Profit

₹ 286.01K

Total Quantity

38K

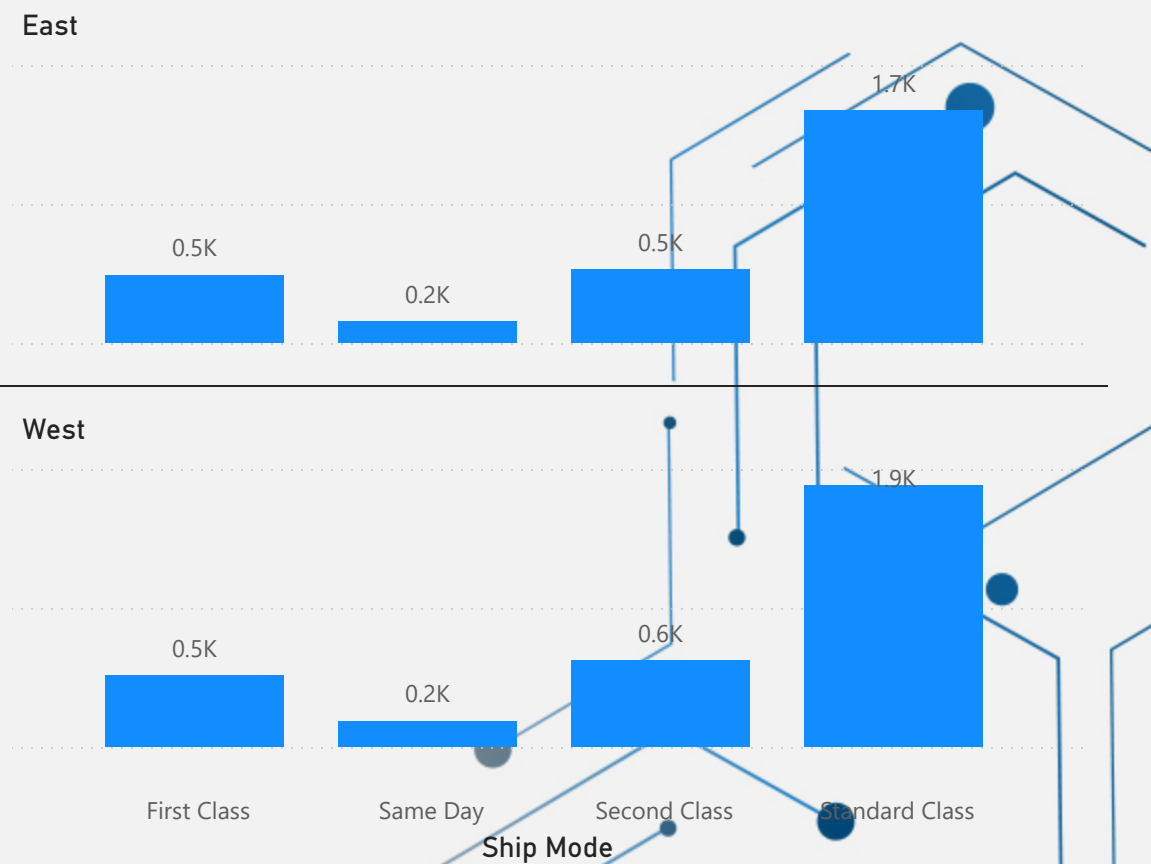
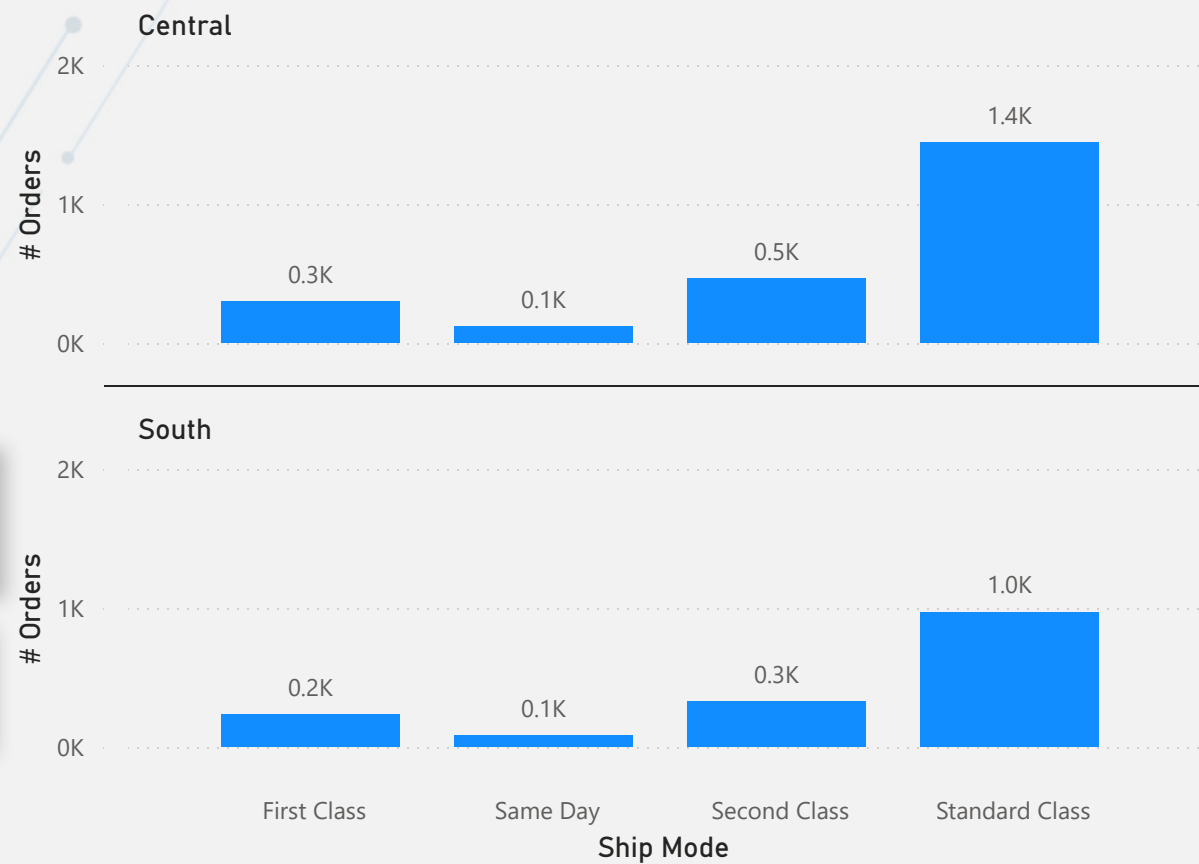
Average Order to Ship

3.96

Return

296

Order by Ship Mode and Region



# Shipment time Analysis

Central

East

South

West

Year

All

Clear

Total Sales

₹ 2.30M

Total Profit

₹ 286.01K

Total Quantity

38K

Average Order to Ship

3.96

Return

296

Region

East

State

New Jersey

Category

Office Supplies

Sub-Category

Envelopes

Product Name

×

Average of Order to ...  
3.96

Central  
4.06

South  
3.96

West  
3.93

East  
3.91

District of Columbia  
5.70

Maine  
5.00

New Jersey  
4.42

Delaware  
4.27

New York  
4.06

Maryland  
4.03

Technology  
4.52

Furniture  
4.50

Office Supplies  
4.37

Storage  
5.11

Labels  
5.00

Envelopes  
4.75

Appliances  
4.62

Binders  
4.40

Paper  
4.39

Globe Weis Peel & S...  
6.00

Ampad #10 Peel & Se...  
5.00

Quality Park Security E...  
4.00

Staple envelope  
4.00



# Return Analysis

Central

East

South

West

Year

All

Clear

Total Sales  
₹ 2.30M

Total Profit  
₹ 286.01K

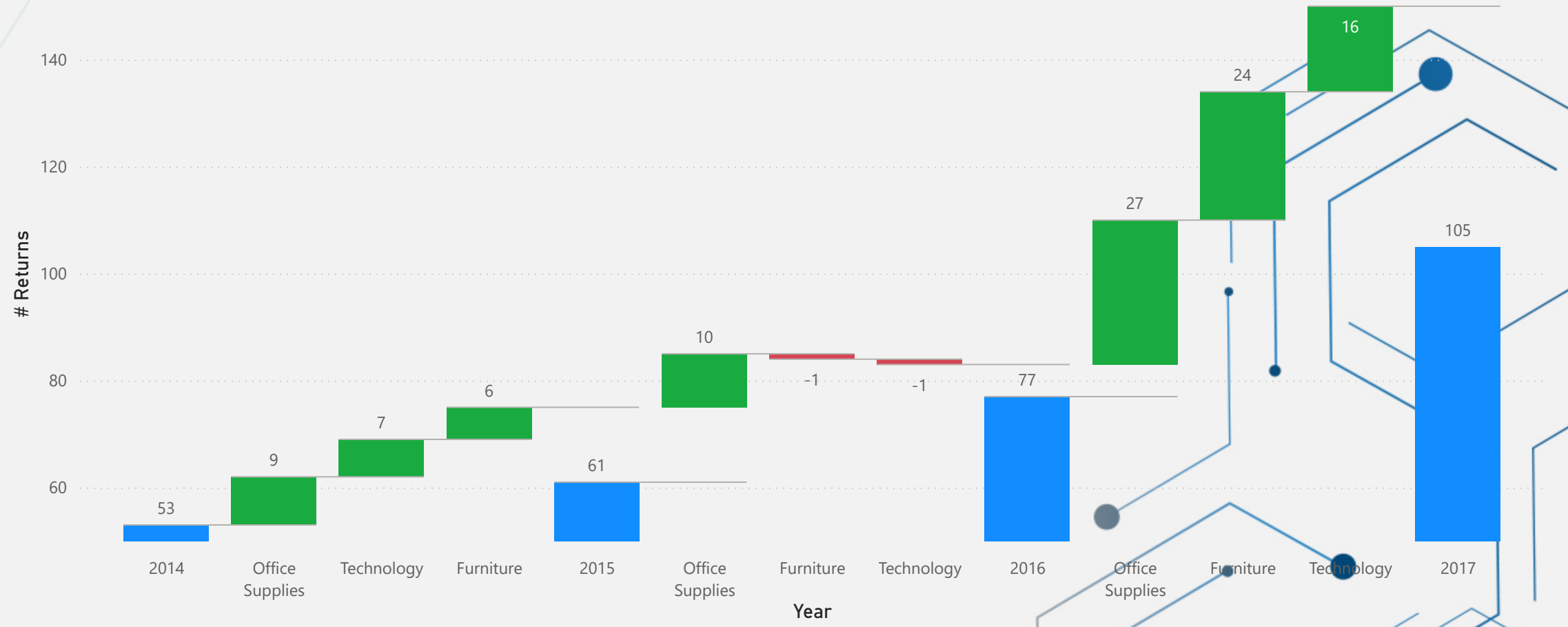
Total Quantity  
38K

Average Order to Ship  
3.96

Return  
296

Return by Year and Category

● Increase ● Decrease ● Total ● Other





# Sales Person Analysis



Clear

Total Sales

₹ 835.76K

Total Profit

₹ 145.39K

Total Quantity

7K

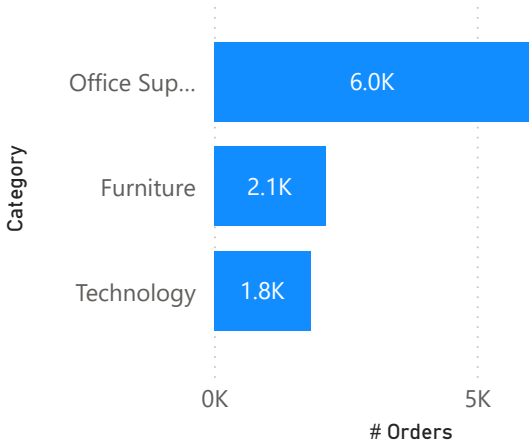
Average Order to Ship

3.92

Return

123

Sales Person	Sum of Sales	Sum of Profit
⊕ Anna Andreadi	₹ 2,51,889.50	₹ 44,289.58
⊕ Cassandra Brandow	₹ 1,48,479.95	₹ 19,937.09
⊕ Chuck Magee	₹ 2,64,973.98	₹ 47,462.04
⊕ Kelly Williams	₹ 1,70,416.31	₹ 33,697.43
<b>Total</b>	<b>₹ 8,35,759.74</b>	<b>₹ 1,45,386.13</b>



Count of Order ID by order priority, Sub-Category and Year

Sub-Category    ● Accesso...   ● Applian...   ● Art   ● Binders   ● Bookcas...   ● Chairs   ● Copiers   ● Envelopes   ● Fasteners   ● Furnishi...   ● Labels   ● Machines   ● Paper   ● Phones   ● Storage   ● Supplies   ● Tables

