

# Cucumber Report

25 Feb 2025, 11:05:53 pm

Start : Feb 25, 11:01:58.436 pm

End : Feb 25, 11:05:51.370 pm

Duration : 3 m 52.934 s

Features

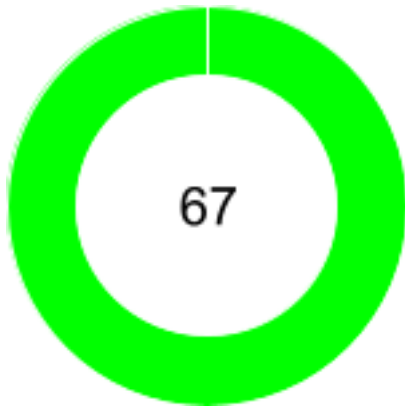
Scenarios

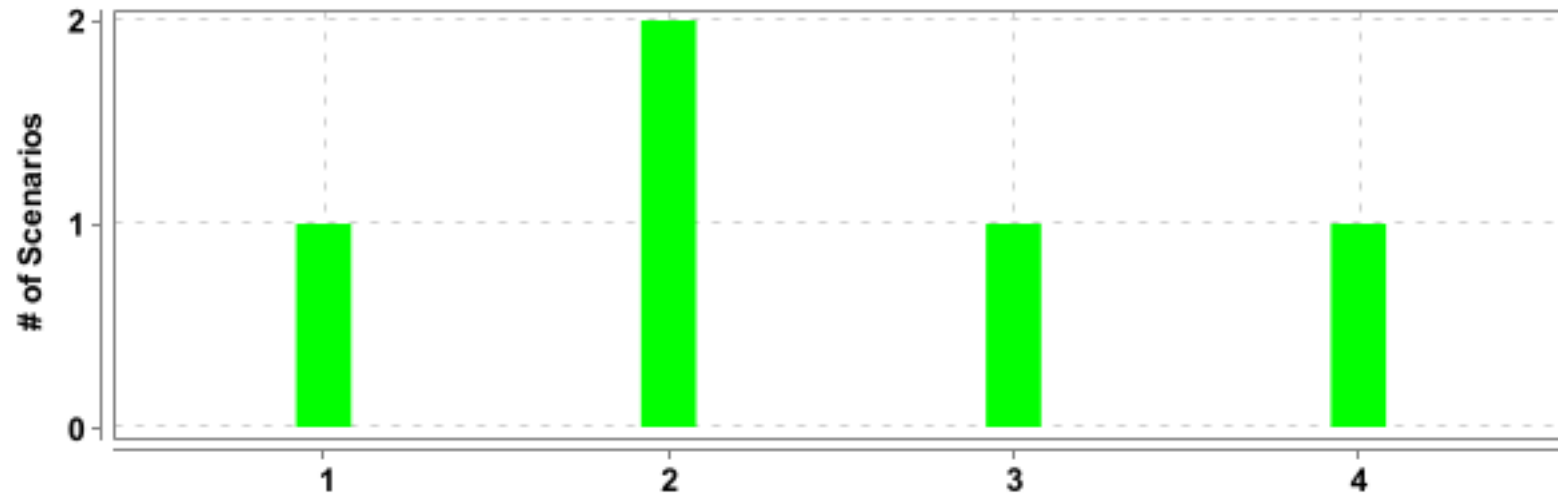
Steps

PASSED - 4  
FAILED - 0  
SKIPPED - 0

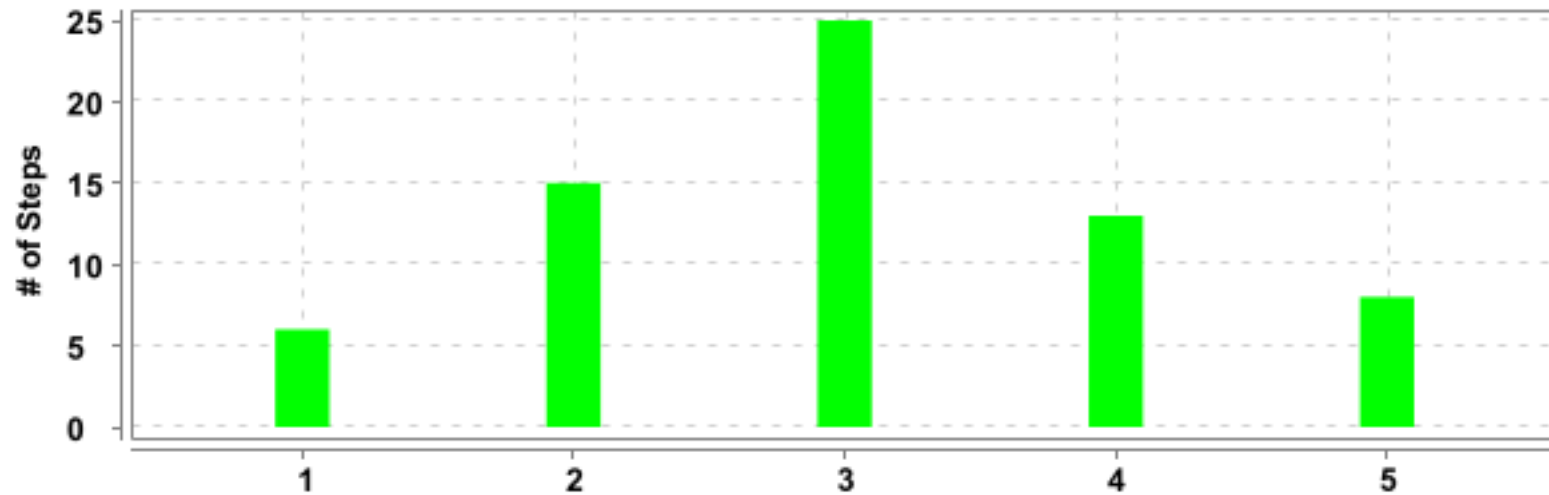
PASSED - 5  
FAILED - 0  
SKIPPED - 0

PASSED - 67  
FAILED - 0  
SKIPPED - 0







#	Feature Name	T	P	F	S	Duration
1	<u>Filter Functionality for Family Activities</u>	1	1	0	0	31.012 s
2	<u>Verify the filter functionality</u>	2	2	0	0	1 m 58.796 s
3	<u>Verify the Search functionality</u>	1	1	0	0	55.256 s
4	<u>Verify the Filter functionality based on family Activities</u>	1	1	0	0	27.838 s

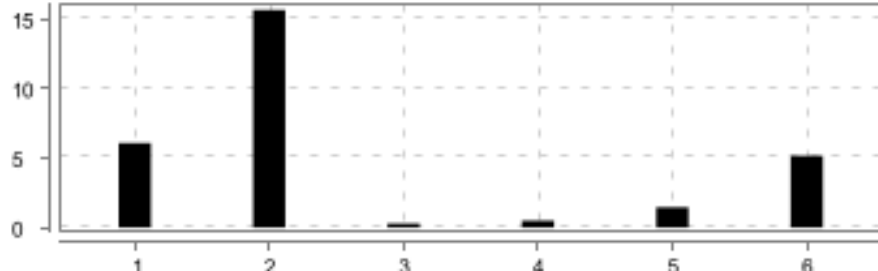



#	Feature Name	Scenario Name	T	P	F	S	Duration
1	<u>Filter Functionality for Family Activities</u>	<u>Verify user can filter data based on Family Activities</u>	6	6	0	0	31.003 s
2	<u>Verify the filter functionality</u>	<u>Verify the filter functionality for Pool &amp; Beach</u>	15	15	0	0	34.338 s
3	<u>Verify the filter functionality</u>	<u>Verify the filter functionality for Dining with multiple filter selections</u>	25	25	0	0	1 m 24.446 s
4	<u>Verify the Search functionality</u>	<u>Verify the filter functionality for pool &amp; beach</u>	13	13	0	0	55.256 s
5	<u>Verify the Filter functionality based on family Activities</u>	<u>Verify the serch functinality with unmatched serch pattern</u>	8	8	0	0	27.838 s

**(F)- Filter Functionality for Family Activities**


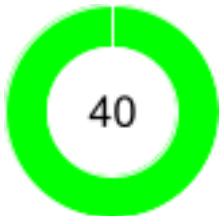
<b>PASSED</b>	<b>DURATION - 31.012 s</b>	Scenarios		Steps	
/ 11:01:58.436 pm // 11:02:29.448 pm /		Total - 1		Total - 6	
		Pass - 1		Pass - 6	
		Fail - 0		Fail - 0	
		Skip - 0		Skip - 0	

**(S)- Verify user can filter data based on Family Activities**

<div>PASSED</div> <div>DURATION - 31.003 s</div>		<div></div>	<div>Steps</div> <div>Total - 6</div> <div>Pass - 6</div> <div>Fail - 0</div> <div>Skip - 0</div>	<div></div>
<div>/ 11:01:58.444 pm // 11:02:29.447 pm /</div>				
<div>Filter Functionality for Family Activities</div>				

#	Step / Hook Details	Status	Duration
1	When the user opens the browser	PASSED	6.079 s
2	And the user navigates to the Privilee application and opens the Map page	PASSED	15.639 s
3	Then the user should be on the Map page	PASSED	0.284 s
4	And the user clicks on the "Family Activities" filter button	PASSED	0.494 s
5	And the user counts the number of filtered results	PASSED	1.449 s
6	Then verify the result count via API and validate the time taken to load the search results	PASSED	5.151 s

**(F)- Verify the filter functionality**

<b>PASSED</b>	<b>DURATION - 1 m 58.796 s</b>	Scenarios		Steps	
/ 11:02:29.467 pm // 11:04:28.263 pm /		Total - 2		Total - 40	
		Pass - 2		Pass - 40	
		Fail - 0		Fail - 0	
		Skip - 0		Skip - 0	

**(S)- Verify the filter functionality for Pool & Beach**

<b>PASSED</b>	<b>DURATION - 34.338 s</b>		<b>Steps</b> Total - 15 Pass - 15 Fail - 0 Skip - 0	
/ 11:02:29.467 pm // 11:03:03.805 pm /				
Verify the filter functionality				

#	Step / Hook Details	Status	Duration
1	When the user opens the browser	PASSED	2.354 s
2	And the user navigates to the Privilee application and opens the Map page	PASSED	9.087 s
3	Then the user should be on the Map page	PASSED	0.752 s
4	And the "Pool & Beach" filter button should be selected by default	PASSED	0.258 s
5	And the user should see filtered results on the Map page	PASSED	5.200 s
6	When the user clicks on the "Filters" button on the Map page	PASSED	5.968 s
7	Then the "Filter Your Search" window should be displayed	PASSED	0.304 s
8	And the results on the Map page should match the count displayed in "Filter Your Search" on "show venue" button	PASSED	0.112 s
9	When the user selects any location	PASSED	0.519 s
10	Then the count on the "Show Venue" button should update dynamically	PASSED	0.445 s
11	When the user clicks on the "Show Venue" button	PASSED	0.937 s
12	Then the count in "Filter Your Search" should match the number of results on the Map page	PASSED	0.415 s
13	When the user clicks on the "Filters" button on the Map page	PASSED	5.403 s
14	And the user clicks on the "Clear Filters" button in "Filter Your Search"	PASSED	0.755 s
15	And the results on the Map page should match the count displayed in "Filter Your Search" on "show venue" button	PASSED	0.700 s



**(S)- Verify the filter functionality for Dining with multiple filter selections**

<b>PASSED</b>	<b>DURATION - 1 m 24.446 s</b>		<b>Steps</b> Total - 25 Pass - 25 Fail - 0 Skip - 0	
/ 11:03:03.817 pm // 11:04:28.263 pm /				
Verify the filter functionality				

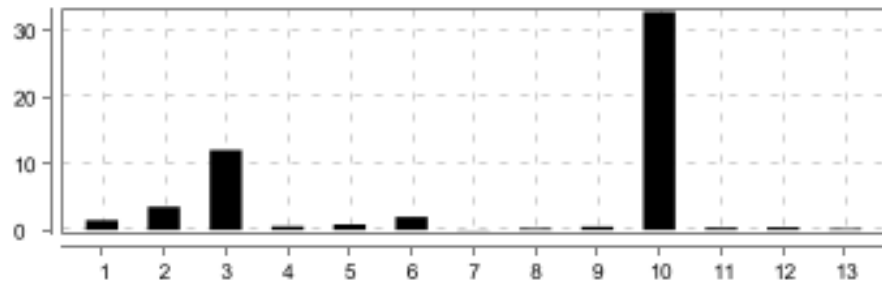
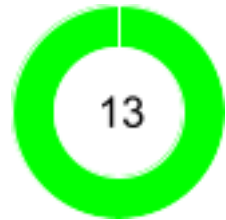
#	Step / Hook Details	Status	Duration
1	When the user opens the browser	PASSED	1.748 s
2	And the user navigates to the Privilee application and opens the Map page	PASSED	3.542 s
3	Then the user should be on the Map page	PASSED	10.139 s
4	And the "Pool & Beach" filter button should be selected by default	PASSED	0.539 s
5	When the user clicks on the "Dining" button on map page	PASSED	0.801 s
6	When the user clicks on the "Filters" button on the Map page	PASSED	6.042 s
7	When the user selects any location	PASSED	2.376 s
8	And User select "35% off" as discount	PASSED	1.674 s
9	When the user clicks on the "Show Venue" button	PASSED	1.348 s
10	And the user should see filtered results on the Map page	PASSED	5.317 s
11	And the user verifies the discount percentage for a particular hotel	PASSED	0.156 s
12	When the user selects a hotel from the search results	PASSED	0.429 s
13	Then the user will navigate to Explore Privilee venues window	PASSED	0.906 s
14	And enters the first name in the "Explore Privilee Venue" window	PASSED	0.280 s
15	And enters the email in the "Explore Privilee Venue" window	PASSED	0.347 s
16	And selects the country code "+91" from the dropdown	PASSED	34.431 s
17	And enters the phone number in the "Explore Privilee Venue" window	PASSED	0.254 s
18	And clicks on the "View" button	PASSED	0.332 s
19	Then the user should be able to see all images of the selected hotel on the hotel window	PASSED	6.312 s
20	And the discount percentage on the Map page and the hotel window should match	PASSED	0.124 s
21	And the user verifies the opening hours on the hotel window	PASSED	0.158 s
22	And checks the hotel's quote message	PASSED	0.134 s
23	And verifies the discount eligibility based on the user type	PASSED	0.117 s
24	Then verify the discount available for the selected venue via API and validate the discount percentage	PASSED	5.736 s

#	Step / Hook Details	Status	Duration
25	Then user close the hotel model window	PASSED	0.305 s

**(F)- Verify the Search functionality**



PASSED	DURATION - 55.256 s	Scenarios		Steps	
/ 11:04:28.270 pm // 11:05:23.526 pm /		Total - 1		Total - 13	
		Pass - 1		Pass - 13	
		Fail - 0		Fail - 0	
		Skip - 0		Skip - 0	

**(S)- Verify the filter functionality for pool & beach**

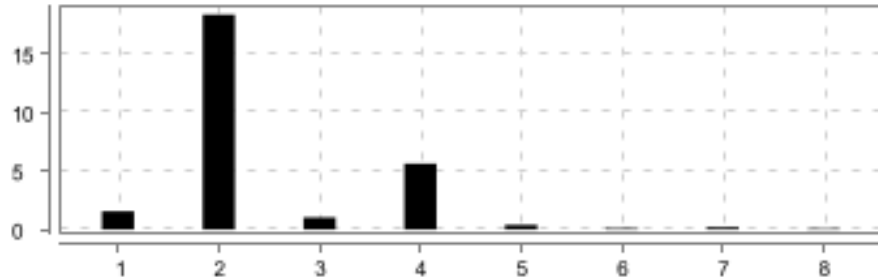

<div>PASSED</div>	<div>DURATION - 55.256 s</div>	<div></div>	<div>Steps</div> <div>Total - 13</div> <div>Pass - 13</div> <div>Fail - 0</div> <div>Skip - 0</div>	<div></div>
<div>/ 11:04:28.270 pm // 11:05:23.526 pm /</div>				
<div>Verify the Search functionality</div>				

#	Step / Hook Details	Status	Duration
1	When the user opens the browser	PASSED	1.468 s
2	And the user navigates to the Privilee application and opens the Map page	PASSED	3.476 s
3	Then the user should be on the Map page	PASSED	11.992 s
4	And User Enter the "PLAYA Dubai" as venue on search bar	PASSED	0.548 s
5	Then Verify the dropdown will show the serch result on top and others are downside	PASSED	0.834 s
6	Then User select the venue	PASSED	1.968 s
7	Then the user will navigate to Explore Privilee venues window	PASSED	0.069 s
8	And enters the first name in the "Explore Privilee Venue" window	PASSED	0.254 s
9	And enters the email in the "Explore Privilee Venue" window	PASSED	0.487 s
10	And selects the country code "+91" from the dropdown	PASSED	32.731 s
11	And enters the phone number in the "Explore Privilee Venue" window	PASSED	0.347 s
12	And clicks on the "View" button	PASSED	0.399 s
13	Then verify that the user is on the correct venue	PASSED	0.183 s

**(F)- Verify the Filter functionality based on family Activities**

<b>PASSED</b>	<b>DURATION - 27.838 s</b>	Scenarios		Steps	
/ 11:05:23.532 pm // 11:05:51.370 pm /		Total - 1		Total - 8	
		Pass - 1		Pass - 8	
		Fail - 0		Fail - 0	
		Skip - 0		Skip - 0	

**(S)- Verify the serch functinality with unmatched serch pattern**

<div>PASSED</div> <div>DURATION - 27.838 s</div>		Steps	
/ 11:05:23.532 pm // 11:05:51.370 pm /		Total - 8	
Verify the Filter functionality based on family Activities		Pass - 8	
		Fail - 0	
		Skip - 0	

#	Step / Hook Details	Status	Duration
1	When the user opens the browser	PASSED	1.562 s
2	And the user navigates to the Privilee application and opens the Map page	PASSED	18.356 s
3	Then the user should be on the Map page	PASSED	1.042 s
4	And the user clicks on the "Family Activities" filter button on Map page	PASSED	5.617 s
5	And User Enter the "Dhow & Lagoon Kitchen" as venue on search bar	PASSED	0.385 s
6	Then the user should see "No Results Found" displayed below the search box	PASSED	0.101 s
7	And User Enter the "@\$D89" as venue on search bar	PASSED	0.198 s
8	Then the user should see "No Results Found" displayed below the search box	PASSED	0.079 s