

Traffic Accident Report

April

December

January

June

May

October

August

February

July

March

November

September

CLEAR

CLOUDY/OVERCA...

FOG/SMOKE/HAZE

OTHER

RAIN

2013

2015

2016

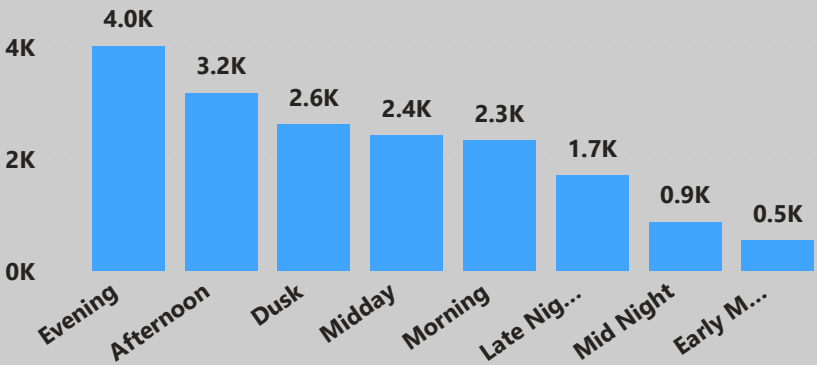
2017

2018

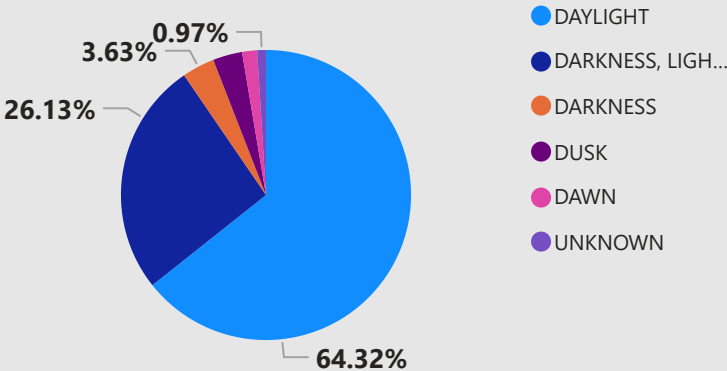
2019

2020

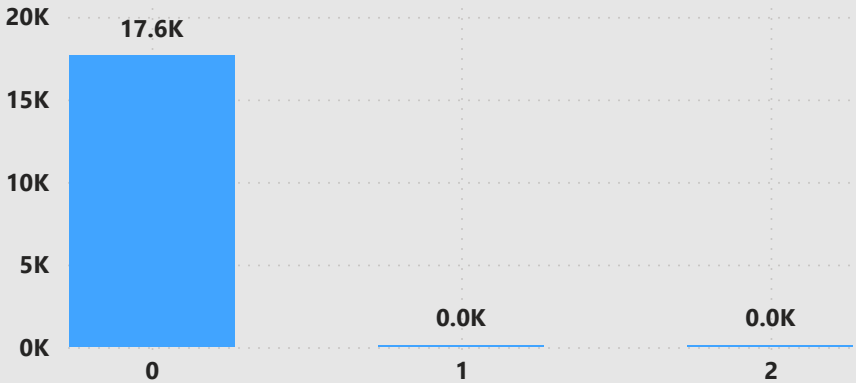
Month Wise Accident



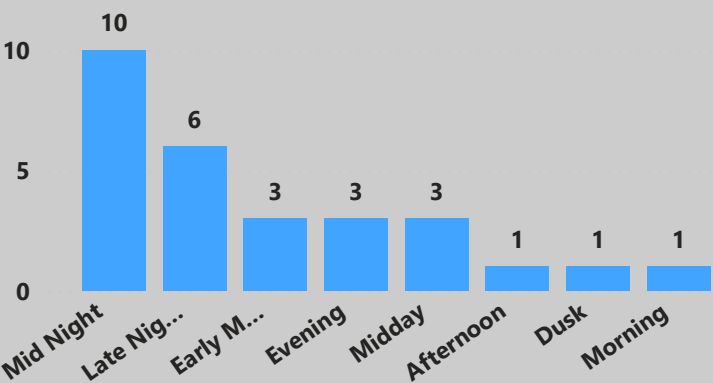
Light Condition Wise Accident



No. of Fatal Accident



Time Wise Fatal Accident



first_crash_type No. of Accident

TRAIN	3
ANIMAL	6
OVERTURNED	9
OTHER NONCOLLISION	20
OTHER OBJECT	44
HEAD ON	149
SIDESWIPE OPPOSITE DIRECTION	177
FIXED OBJECT	370
PARKED MOTOR VEHICLE	386
PEDALCYCLIST	485
PEDESTRIAN	736
SIDESWIPE SAME DIRECTION	1943
ANGLE	3861
Total	17655

Traffic Accident Report-II

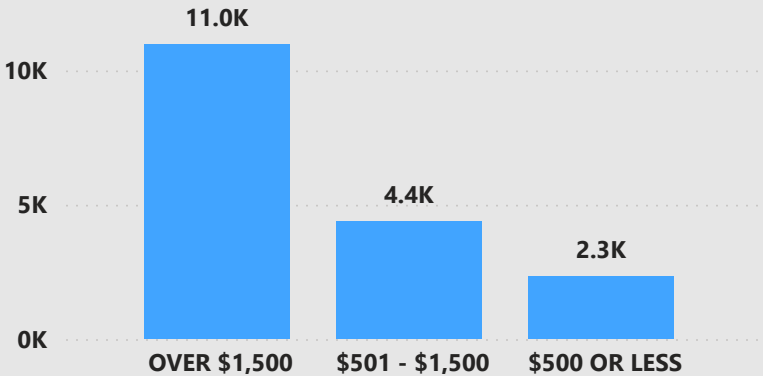
April	December	January	June	May	October
August	February	July	March	November	September

2013	2015	2016	2017	2018	2019	2020	2021	2022	2023	2024	2025
------	------	------	------	------	------	------	------	------	------	------	------

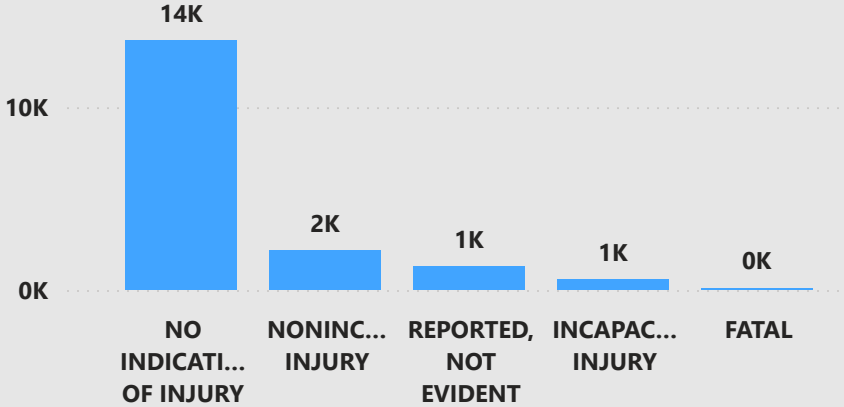
No. of Vehicles Involve

num_units		
1	4	7
2	5	8
3	6	10

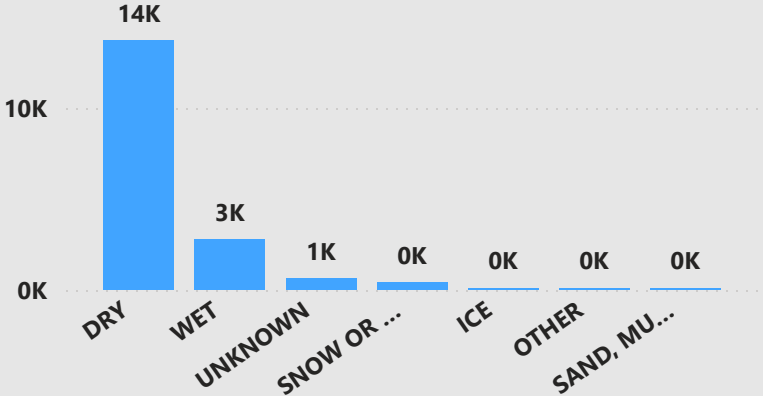
Damage wise no. of Accidents



Most_severe_injury in Accidents



No. of Accidents by Road Surface



traffic_control_device	number
DELINEATORS	1
LANE USE MARKING	34
NO CONTROLS	2576
NO PASSING	1
OTHER	61
OTHER RAILROAD CROSSING	5
OTHER REG. SIGN	17
OTHER WARNING SIGN	11
POLICE/FLAGMAN	6
RAILROAD CROSSING GATE	8
SCHOOL ZONE	3
STOP SIGN/FLASHER	4131
TRAFFIC SIGNAL	10571
UNKNOWN	198
YIELD	32
Total	17655