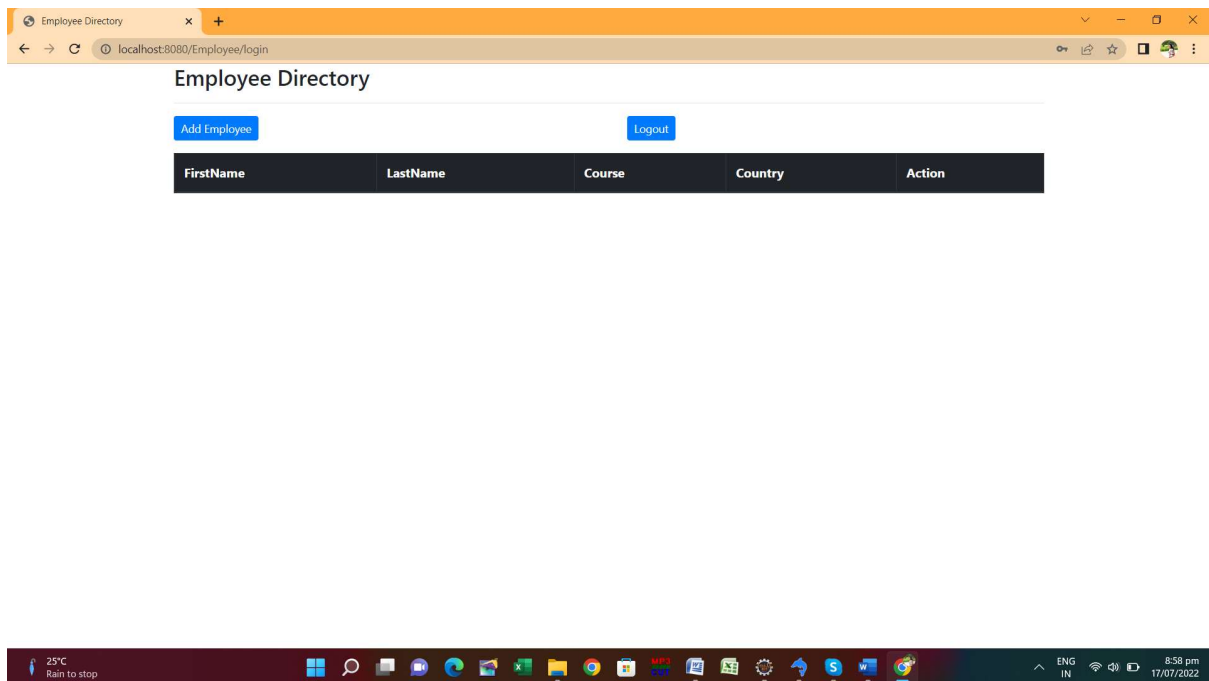
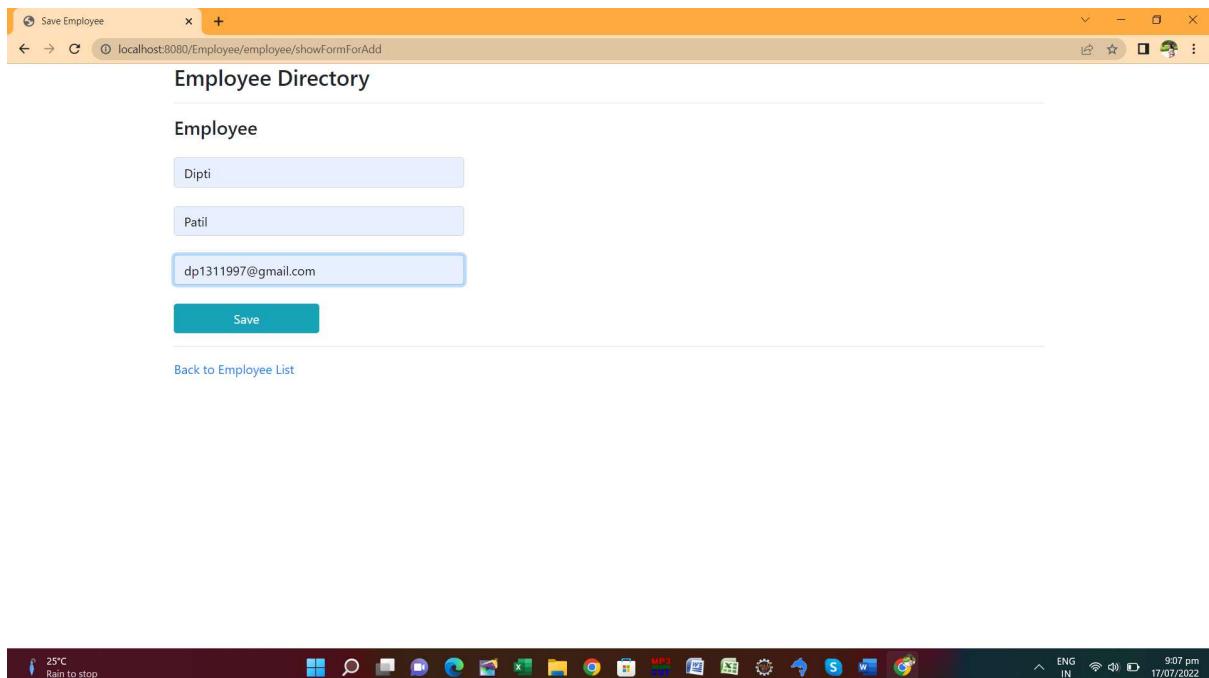
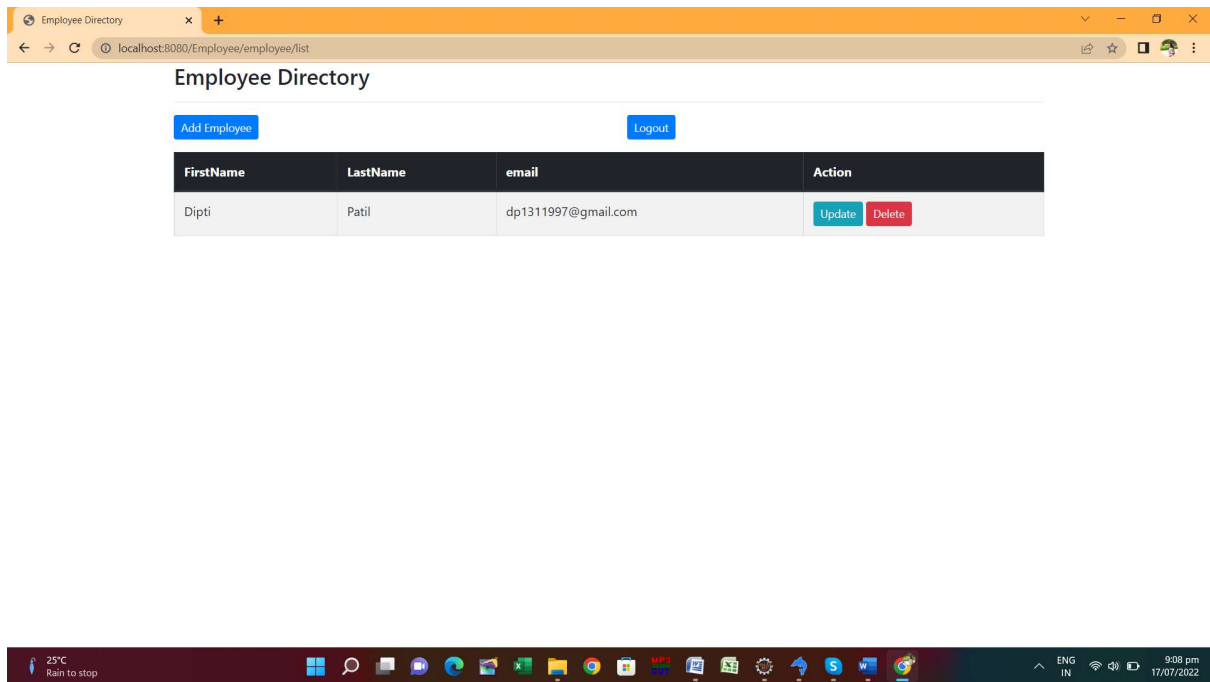


## Login as ADMIN

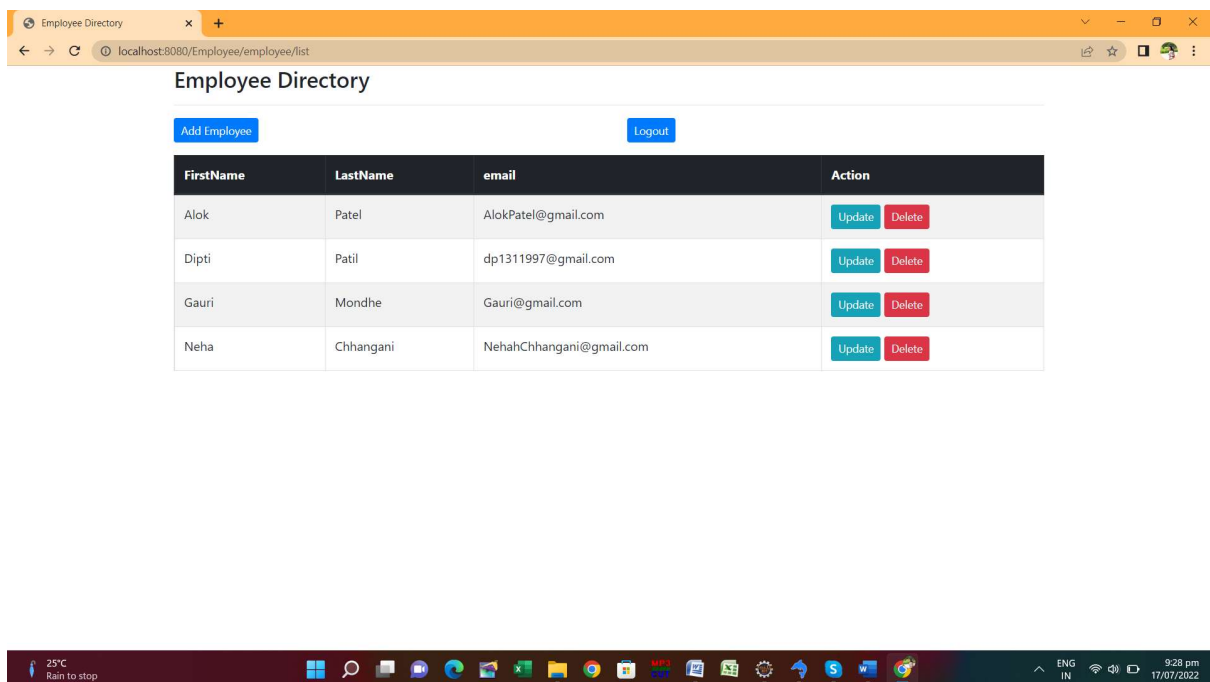


## Add Employee





## Employee list in ascending order



## Update Employee data

Save Employee

localhost:8080/Employee/employee/showFormForUpdate?id=4

### Employee Directory

#### Employee

Alok

Patil

AlokPatel@gmail.com

Save

[Back to Employee List](#)

25°C Rain to stop

ENG IN 9:37 pm 17/07/2022

Employee Directory

[Add Employee](#) [Logout](#)

FirstName	LastName	email	Action
Alok	Patil	AlokPatel@gmail.com	<a href="#">Update</a> <a href="#">Delete</a>
Dipti	Patil	dp1311997@gmail.com	<a href="#">Update</a> <a href="#">Delete</a>
Gauri	Mondhe	Gauri@gmail.com	<a href="#">Update</a> <a href="#">Delete</a>
Neha	Chhangani	NehahChhangani@gmail.com	<a href="#">Update</a> <a href="#">Delete</a>

25°C Rain to stop

ENG IN 9:37 pm 17/07/2022

## Delete Employee

The screenshot shows a web browser window with the title "Employee Directory" and the address bar displaying "localhost:8080/Employee/employee/list". A modal dialog box is open in the center, titled "localhost:8080 says" with the message "Are you sure you want to delete this Employee?". The dialog has "OK" and "Cancel" buttons. In the background, the "Employee Directory" page is visible, featuring an "Add Employee" button and a table with employee data.

FirstName	LastName	email	Action
Alok	Patil	AlokPatel@gmail.com	<a href="#">Update</a> <a href="#">Delete</a>
Dipti	Patil	dp1311997@gmail.com	<a href="#">Update</a> <a href="#">Delete</a>
Gauri	Mondhe	Gauri@gmail.com	<a href="#">Update</a> <a href="#">Delete</a>
Neha	Chhangani	NehahChhangani@gmail.com	<a href="#">Update</a> <a href="#">Delete</a>

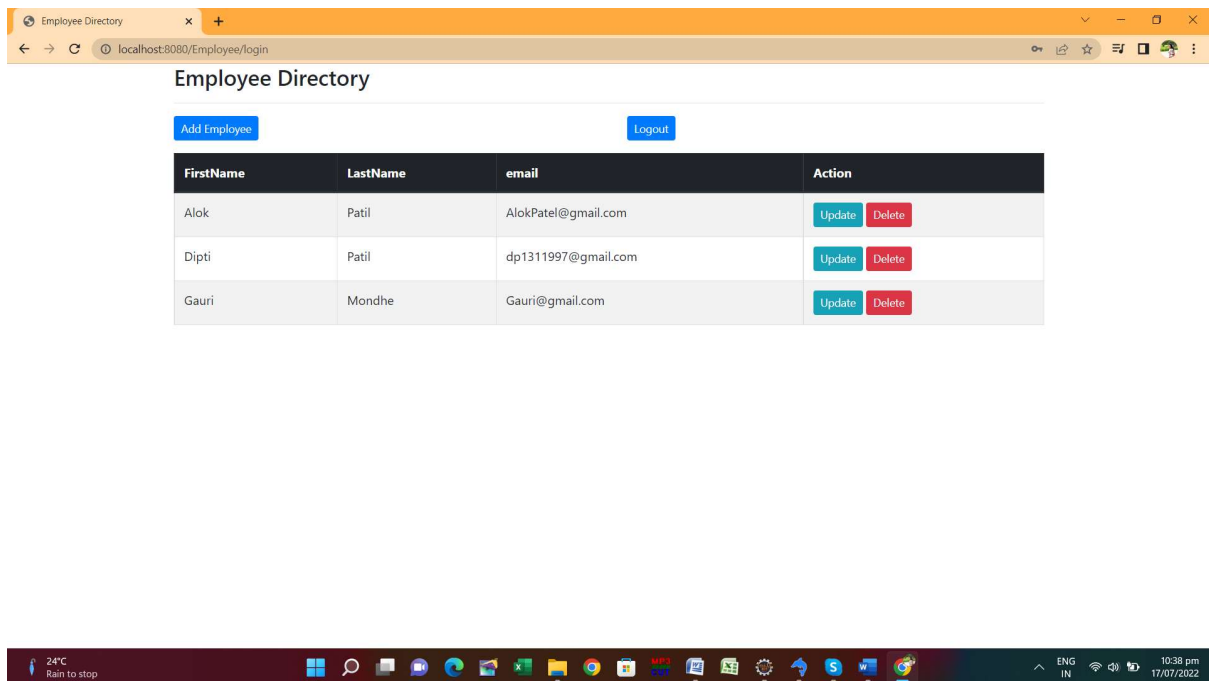
The Windows taskbar at the bottom shows the system clock as 9:59 pm on 17/07/2022, with a weather widget indicating 25°C and rain to stop.

The screenshot shows the "Employee Directory" web application after a delete operation. The address bar now displays "localhost:8080/Employee/employee/delete?employeeId=3". The page includes an "Add Employee" button, a "Logout" button, and a table with three employees. The employee "Neha Chhangani" has been removed from the list.

FirstName	LastName	email	Action
Alok	Patil	AlokPatel@gmail.com	<a href="#">Update</a> <a href="#">Delete</a>
Dipti	Patil	dp1311997@gmail.com	<a href="#">Update</a> <a href="#">Delete</a>
Gauri	Mondhe	Gauri@gmail.com	<a href="#">Update</a> <a href="#">Delete</a>

The Windows taskbar at the bottom remains the same, showing 9:59 pm on 17/07/2022.

## Login as USER

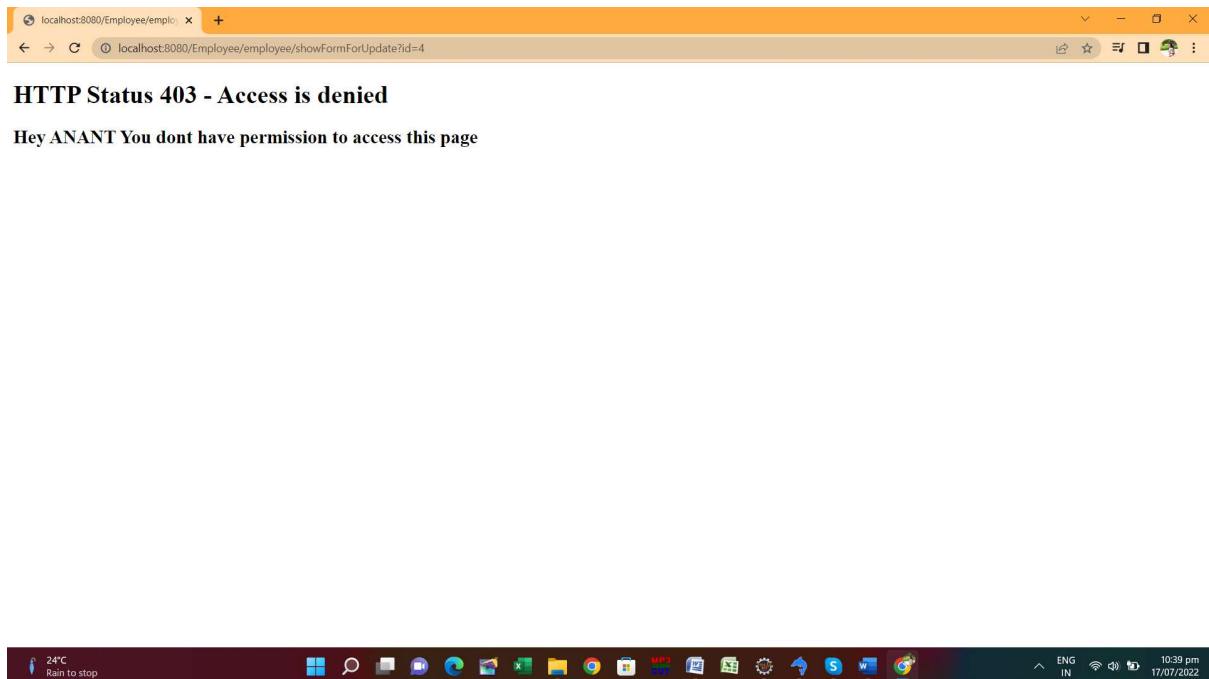


The screenshot shows a web browser window with the title "Employee Directory". The address bar shows the URL "localhost:8080/Employee/login". The page has a header with "Add Employee" and "Logout" buttons. Below the header is a table with employee information.

FirstName	LastName	email	Action
Alok	Patil	AlokPatel@gmail.com	<a href="#">Update</a> <a href="#">Delete</a>
Dipti	Patil	dp1311997@gmail.com	<a href="#">Update</a> <a href="#">Delete</a>
Gauri	Mondhe	Gauri@gmail.com	<a href="#">Update</a> <a href="#">Delete</a>

The Windows taskbar at the bottom shows the date and time as 10:38 pm on 17/07/2022.

## Try to update




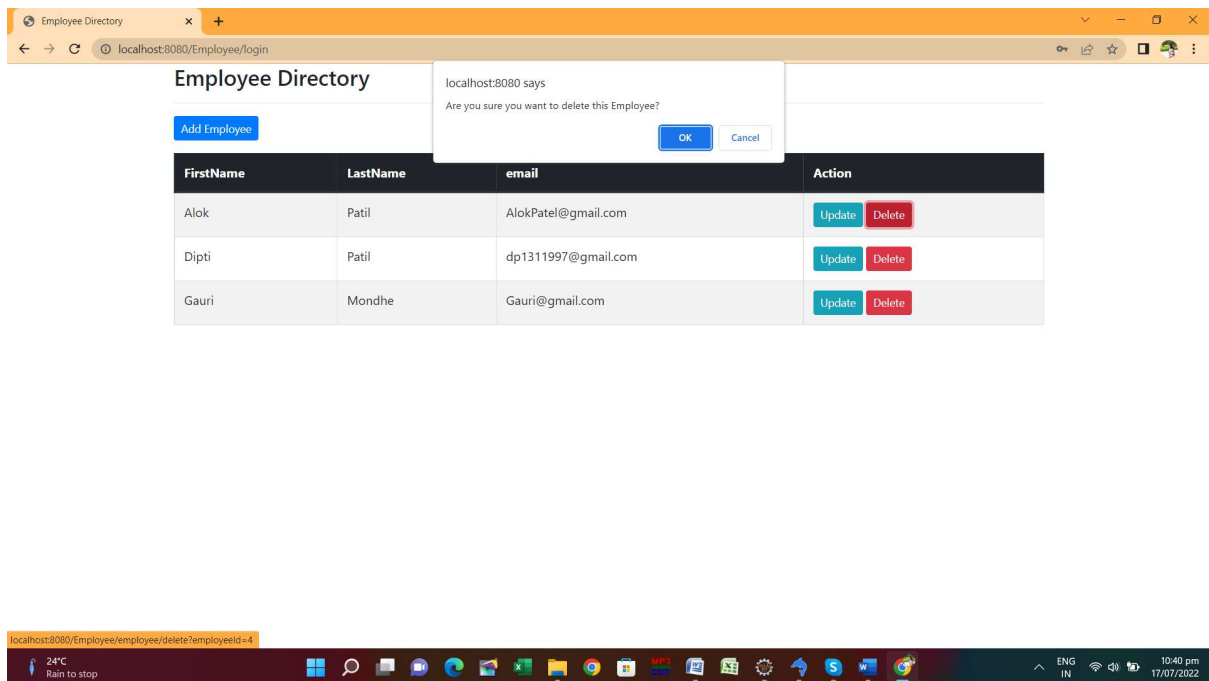
The screenshot shows a web browser window with the title "localhost:8080/Employee/emplo:". The address bar shows the URL "localhost:8080/Employee/employee/showFormForUpdate?id=4". The page displays an HTTP 403 error message.

**HTTP Status 403 - Access is denied**

Hey ANANT You dont have permission to access this page

The Windows taskbar at the bottom shows the date and time as 10:39 pm on 17/07/2022.

## Try to Delete



### HTTP Status 403 - Access is denied

Hey ANANT You dont have permission to access this page

