

CryptoTree
Parallel Optimization

Dashboard

Merkle Trees

GPU Management

Mining Pools

Analytics


AI Optimizations

Configuration

Security

JD

John Doe
Admin




Parallel Tree Optimization

Real-time parallel Merkle tree construction with GPU acceleration

All Systems Operational

23:07:06 UTC

Connected




Cache Hit Rate

96.2%

Memory Utilization


72.3%

Algorithm Status

PhaseNU Algorithm


Performance: 94.2%

Active


Adaptive Restructuring

Performance: 91.8%

Optimizing

Throughput

10.2k tx/s


Latency

45ms

● Optimization algorithms running

GPU Performance Monitor

GPU Status



Auto-Optimize

https://964a6cd4-6b7e-433c-91bd-f2ce0a6c5b15-00-xilmrq4n3f4r.janeway.replit.dev

1/1