



Sales Dashboard | 2023




2023 Vs 2,022 ● Highest Month ● Lowest Month

Total Sales

733K

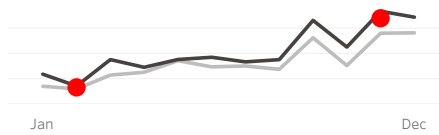
▲ 73321425.5% vs PY



Total Quantity

363 to 1,840

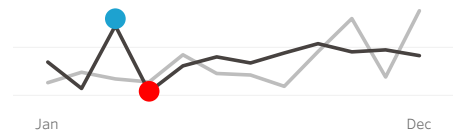
36200.0% to 183900.0% vs PY



Total Profit

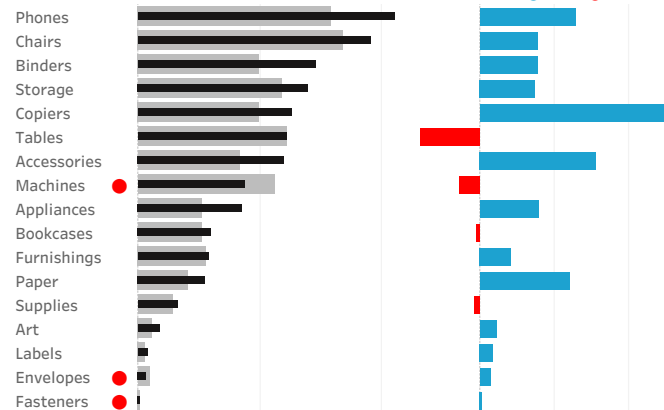
933 to 14,752

932 to 14,751 vs PY



Sales & Profit by Sub-Category

2023 Sales Vs 2,022 Sales



Sales & Profit Trends over Time

2023 ● Above ● Below

