

Credit card Transaction Report

Revenue

55M

Amount

45M

Interest

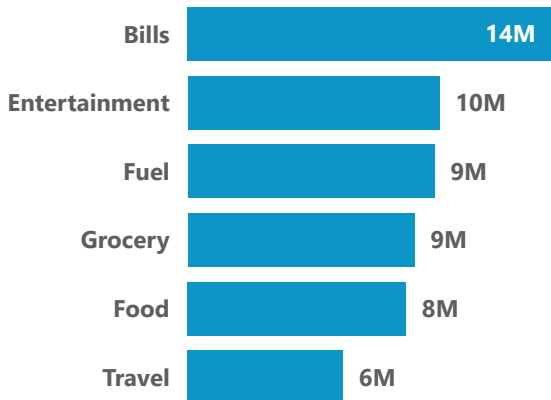
7.8M

Count

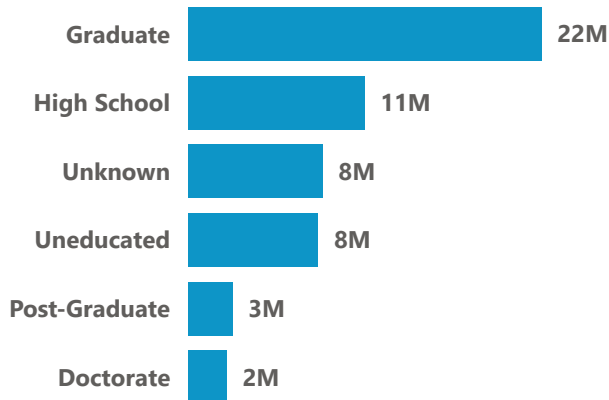
656K

card_category	Sum of Revenue	Sum of total_trans_amt	Sum of interest_earned
Blue	46139398	36957875	6495888
Silver	5586332	4586746	812081
Gold	2454072	2024078	373784
Platinum	1135608	953314	161629
Total	55315410	44522013	7843382

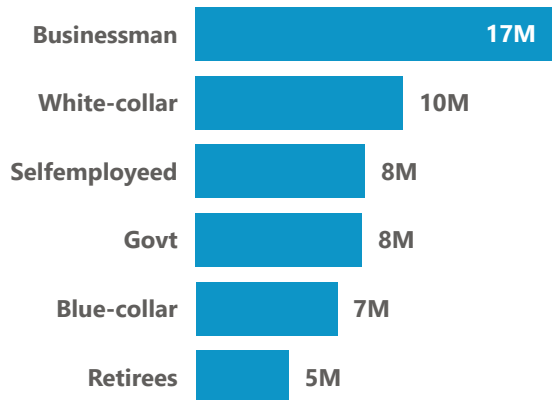
Revenue by Expenditure type



Revenue by Education Level

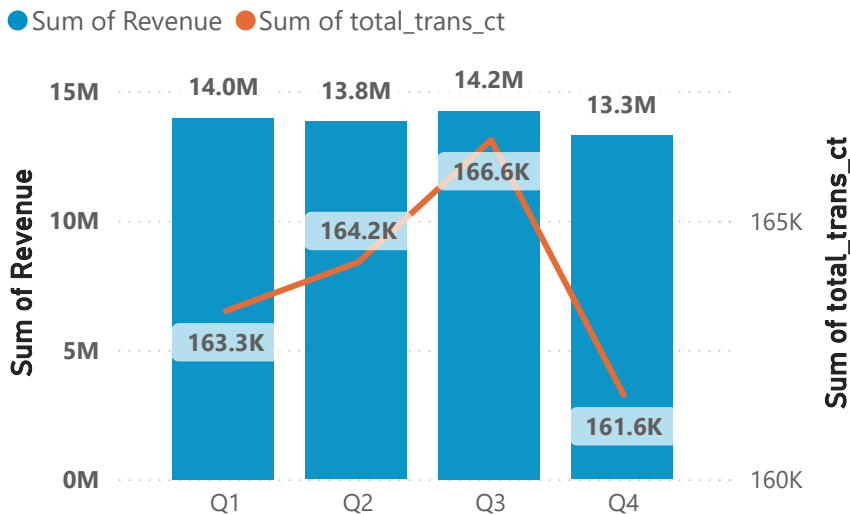


Revenue by Customer Job



Q4	Q3	Q2	Q1
796.68M	734.04M	715.38M	710.63M

QTR Revenue and Total Transaction Count



week_start_date

All

F

M

Silver

Blue

Gold

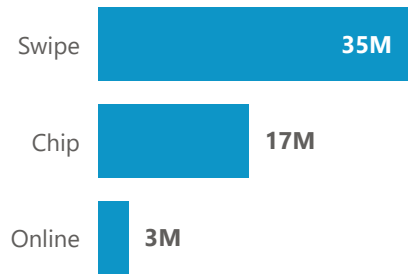
Platinum

Med

Low

High

Revenue by Use chip



Revenue by Card category

