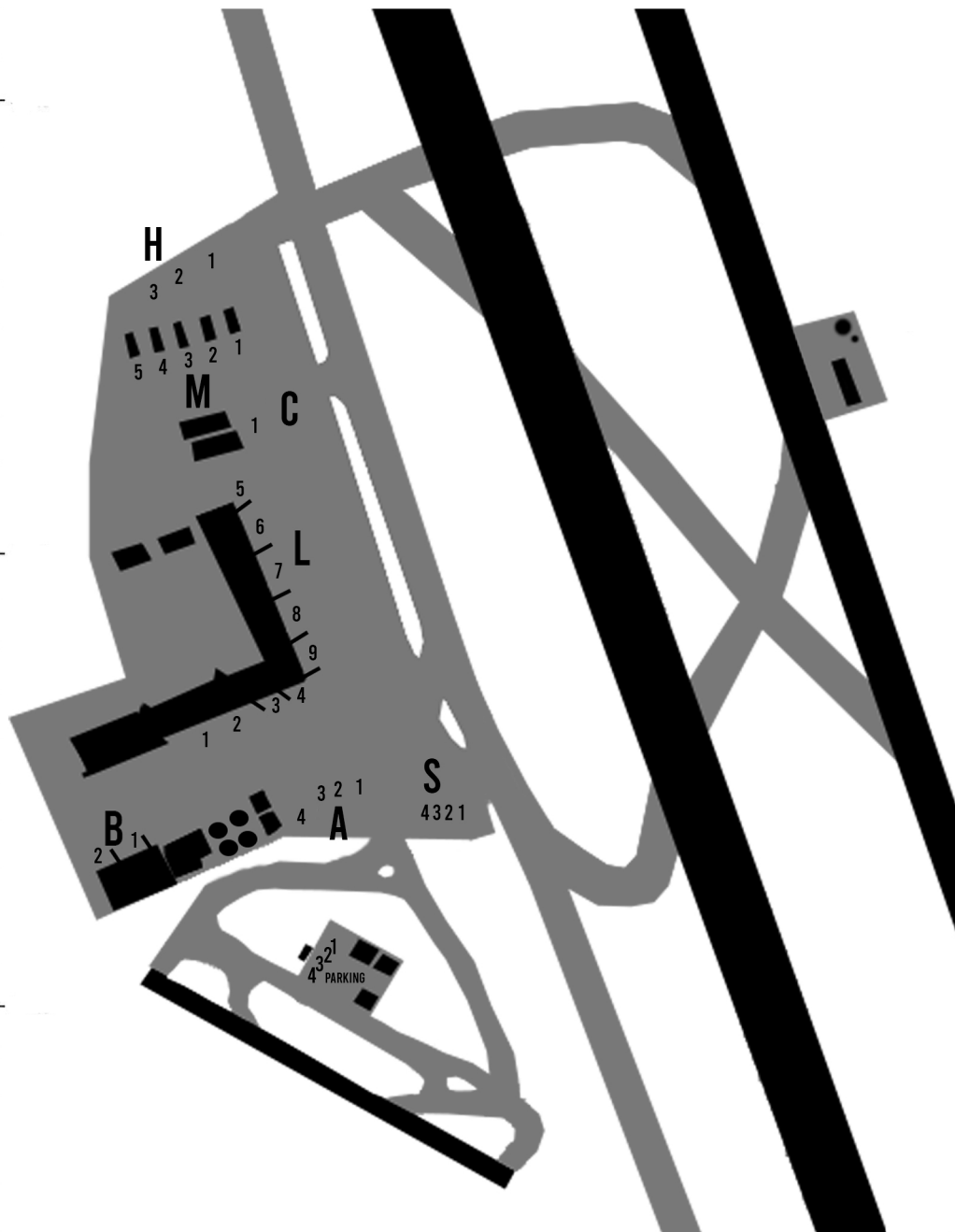
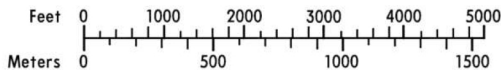


Apt Elev **452'**
N45 50.1 E005 03.5

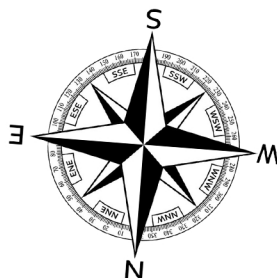
8 OCT 21 (10-1)

SUPREME LEADER AIRPORT

ATIS	AZGHARIE APPROACH	AZGHARIE CLEARANCE	AZGHARIE GROUND	AZGHARIE TOWER
119.33	133.55	133.45	118.33	133.00



REFUELING FOR SMALL GENERAL AVIATION AT GATE A
GATES L FOR LINERS (1-4 WINGSPAN 144' MAX / 5-9 WINGSPAN 209' MAX)
GATES B FOR LINERS (1-2 WINGSPAN 144' MAX)
RAMPES S GENERAL AVIATION (1-4 WINGSPAN 32' MAX)
RAMPES A GENERAL AVIATION (1-3 WINGSPAN 90' MAX)
RAMPES M FOR MILITARY PLANES ONLY
RAMPES H FOR HELICOPTERES ONLY (1-2 FOR GENERAL / 3 FOR MEDIC)
PARKINGS : AZGHARIE FLYING SCHOOL (1-4) PRIORITY



© JEPPESEN, 1998, 2021. ALL RIGHTS RESERVED.

NAVIGRAPH CHARTS INTENDED FOR FLIGHT SIMULATION ONLY - NOT FOR NAVIGATIONAL USE