

Cucumber Report

19 Apr, 2022 12:08:26 AM

Start : Apr 19, 12:07:09.555 AM

End : Apr 19, 12:08:20.374 AM

Duration : 1 m 10.819 s

Features

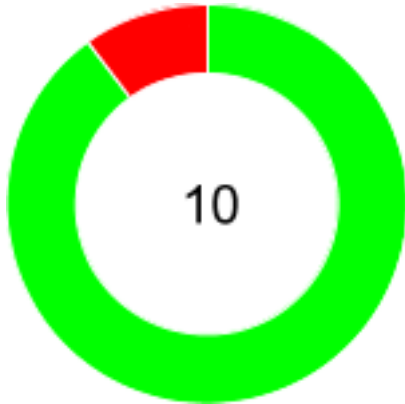
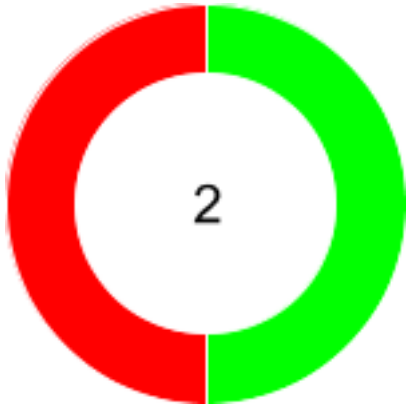
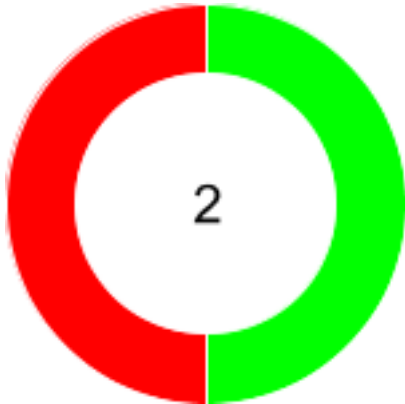
Scenarios

Steps

PASSED - 1
FAILED - 1
SKIPPED - 0

PASSED - 1
FAILED - 1
SKIPPED - 0

PASSED - 9
FAILED - 1
SKIPPED - 0







#	Feature Name	T	P	F	S	Duration
1	<u>This feature is to get the CEO name from the orangeHRM app</u>	1	1	0	0	1 m 7.541 s
2	<u>This feature is to get pending timesheet</u>	1	0	1	0	3.222 s

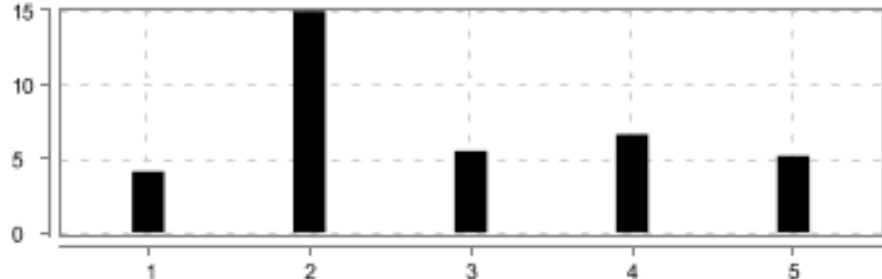



#	Feature Name	Scenario Name	T	P	F	S	Duration
1	<u>This feature is to get the CEO name from the orangeHRM app</u>	<u>This test is to verify the CEO name</u>	5	5	0	0	1 m 7.514 s
2	<u>This feature is to get pending timesheet</u>	<u>This test is to verify the pending timesheet</u>	5	4	1	0	3.222 s

(F)- This feature is to get the CEO name from the orangeHRM app



PASSED	DURATION - 1 m 7.541 s	Scenarios		Steps	
/ 12:07:09.555 AM // 12:08:17.096 AM /		Total - 1		Total - 5	
		Pass - 1		Pass - 5	
		Fail - 0		Fail - 0	
		Skip - 0		Skip - 0	

(S)- This test is to verify the CEO name

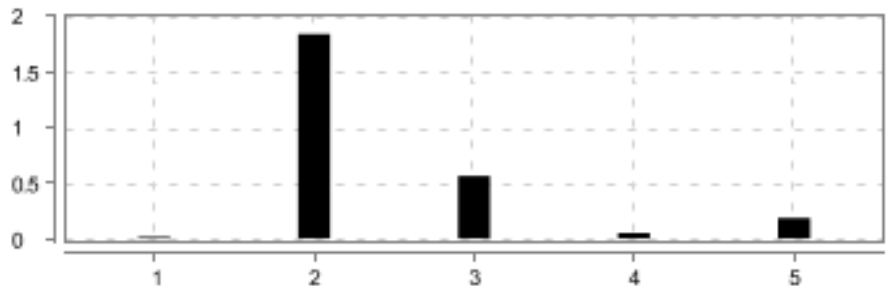

<div>PASSED</div> <div>DURATION - 1 m 7.514 s</div>		Steps	
/ 12:07:09.582 AM // 12:08:17.096 AM /		Total - 5	
This feature is to get the CEO name from the orangeHRM app		Pass - 5	
@GetCEOName		Fail - 0	
		Skip - 0	

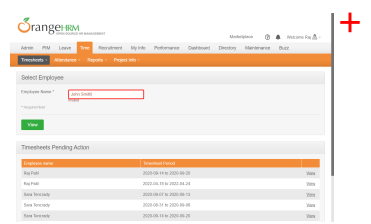
#	Step / Hook Details	Status	Duration
1	Given the user is logged in successfully and is on home PAge	PASSED	4.109 s
2	When the user clicks on the directory option from the menu bar	PASSED	14.932 s
3	And the user selects the job title as "Chief Executive Officer" from the drop down using "text"	PASSED	5.508 s
4	And click the search button	PASSED	6.627 s
5	Then the user should see the CEO name as "John Smith"	PASSED	5.162 s

(F)- This feature is to get pending timesheet

FAILED	DURATION - 3.222 s	Scenarios		Steps	
/ 12:08:17.152 AM // 12:08:20.374 AM /		Total - 1		Total - 5	
		Pass - 0		Pass - 4	
		Fail - 1		Fail - 1	
		Skip - 0		Skip - 0	

(S)- This test is to verify the pending timesheet

FAILED	DURATION - 3.222 s		Steps Total - 5 Pass - 4 Fail - 1 Skip - 0	
/ 12:08:17.152 AM // 12:08:20.374 AM /				
This feature is to get pending timesheet				
@timesheets				

#	Step / Hook Details	Status	Duration
1	Given the user is on the homepage	PASSED	0.016 s
2	And the user clicks on the time option from the menu	PASSED	1.838 s
3	And the user enters the name as "John Smith"	PASSED	0.564 s
4	And clicks on the view button	PASSED	0.050 s
5	Then the user should see the message as "No Timesheets Found"	FAILED	0.186 s
	<p>java.lang.AssertionError: no such element: Unable to locate element: {"method":"css selector","selector":".message\\ warning"} (Session info: chrome=100.0.4896.88) For documentation on this error, please visit: https://www.seleniumhq.org/exceptions/no_such_element.html Build info: version: '3.141.59', revision: 'e82be7d358', time: '2018-11-14T08:17:03' System info: host: 'MSI', ip: '192.168.0.115', os.name: 'Windows 10', os.arch: 'amd64', os.version: '10.0', java.version: '1.8.0_241' Driver info: org.openqa.selenium.chrome.ChromeDriver Capabilities {acceptInsecureCerts: false, browserName: chrome, browserVersion: 100.0.4896.88, chrome: {chromedriverVersion: 100.0.4896.60 (6a5d10861ce8..., userDataDir: C:\Users\Divakar\AppData\Lo...}, goog:chromeOptions: {debuggerAddress: localhost:52470}, javascriptEnabled: true, networkConnectionEnabled: false, pageLoadStrategy: normal, platform: WINDOWS, platformName: WINDOWS, proxy: Proxy(), setWindowRect: true, strictFileInteractability: false, timeouts: {implicit: 0, pageLoad: 300000, script: 30000}, unhandledPromptBehavior: dismiss and notify, webauthn:extension:credBlob: true, webauthn:extension:largeBlob: true, webauthn:virtualAuthenticators: true} Session ID: 3d00b942439cd90f853eca64d5b294cc *** Element info: {Using=class name, value=message warning}</p> <p>at org.junit.Assert.fail(Assert.java:89) at StepDefinition.Verify_Pending_Time_Sheet.the_user_should_see_the_message_as(Verify_Pending_Time_Sheet.java:97) at ?.the user should see the message as "No Timesheets Found"(file:///C:/Users/Divakar/eclipse-workspace/Cucumber_UI_Automation/src/test/resources/Features/Verify_Pending_Time_Sheet.feature:8) * Not displayable characters are replaced by '?'. </p>		
	AFTER_STEP - StepDefinition.Common_Step_Definition.attachScreenshot(io.cucumber.java.Scenario)	PASSED	0.546 s
	errorScreen		
			

(Step) AFTER_STEP - StepDefinition.
Common_Step_Definition.
attachScreenshot(io.cucumber.java.
Scenario)

(S) This test is to verify the pending
timesheet

(F) This feature is to get pending
timesheet

The screenshot displays the OrangeHRM web application interface. The top navigation bar includes the OrangeHRM logo, the tagline 'OPEN SOURCE HR MANAGEMENT', and user information: 'Marketplace', a help icon, a notification bell, and 'Welcome Raj' with a dropdown arrow. Below this is a secondary navigation bar with links: Admin, PIM, Leave, Time (highlighted), Recruitment, My Info, Performance, Dashboard, Directory, Maintenance, and Buzz. A third navigation bar contains 'Timesheets' (active), Attendance, Reports, and Project Info. The main content area is divided into two sections. The first section, 'Select Employee', features a text input field for 'Employee Name *' containing 'John Smith', which is highlighted with a red border and has an 'Invalid' error message below it. A green 'View' button is positioned below the input field. The second section, 'Timesheets Pending Action', contains a table with the following data:

Employee name	Timesheet Period	
Raj Patil	2020-09-14 to 2020-09-20	View
Raj Patil	2022-04-18 to 2022-04-24	View
Sara Tencrady	2020-09-07 to 2020-09-13	View
Sara Tencrady	2020-08-31 to 2020-09-06	View
Sara Tencrady	2020-09-14 to 2020-09-20	View