



Dashboard

Layout

Default

Phone

Device Preview

Size

Automatic

Sheets

- Sheet 1
- Sheet 2
- Sheet 3
- Sheet 4
- Sheet 5

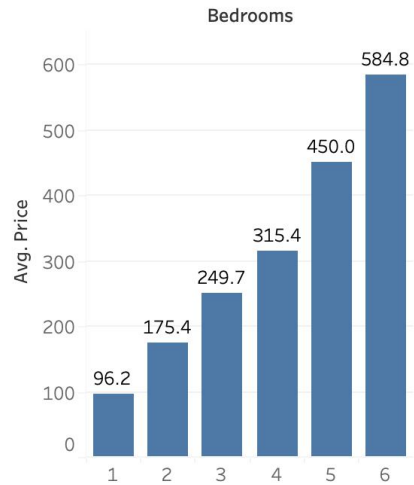
Objects

- Horizontal Container
- Vertical Container
- Text
- Extension
- Pulse Metric
- Image
- Blank
- Workflow
- Web Page

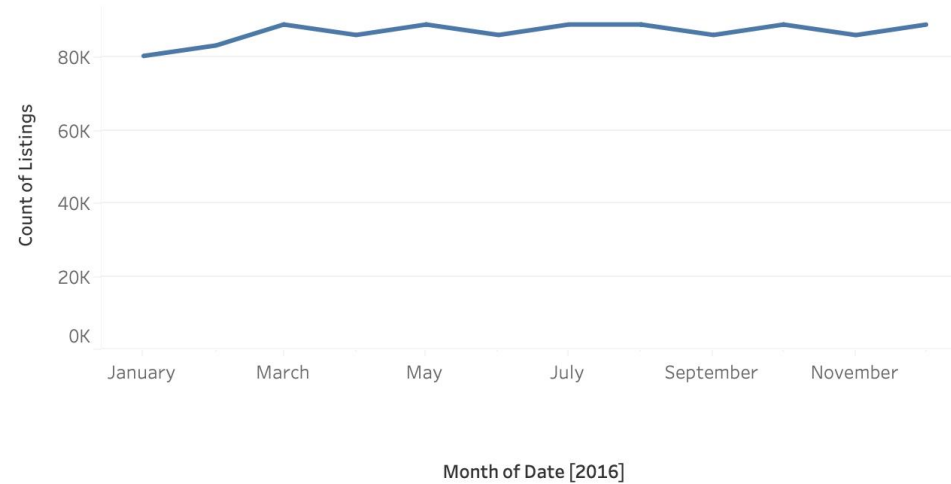
Tiled Floating

☐ Show dashboard title

Avg Price per Bedrooms



Listings per Month



Number of listings on basis of Bedrooms

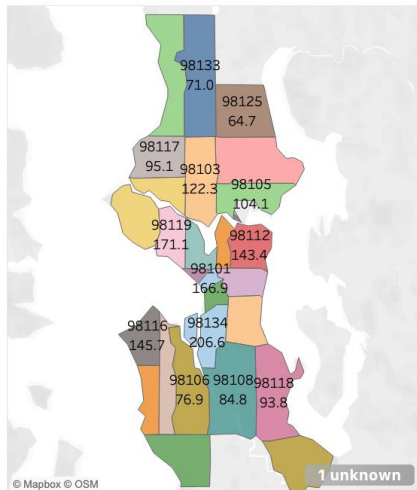
Bedrooms	
1	6,60,945
2	1,76,295
3	75,190
4	20,075
5	7,300
6	1,825

Count of Listings broken down by Bedrooms. Color shows count of Listings. The marks are labeled by count of Listings. The view is filtered on Bedrooms, which excludes Null and 0.

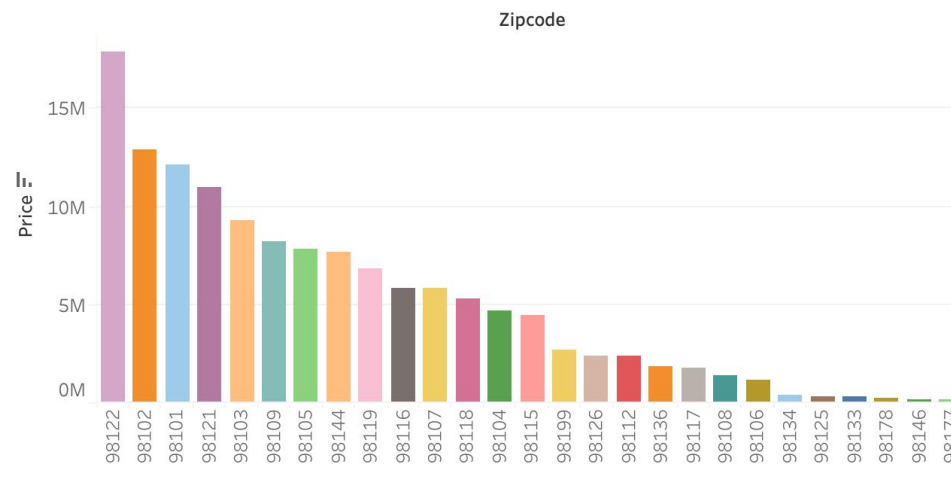
Count of Listings

1,825 6,60,945

Sheet 2



Avg Price by Zipcode



Zipcode

- 98101
- 98102
- 98103
- 98104
- 98105
- 98106
- 98107
- 98108
- 98109
- 98110
- 98111
- 98112
- 98113
- 98114
- 98115
- 98116
- 98117
- 98118
- 98119
- 98120
- 98121
- 98122
- 98123
- 98124
- 98125
- 98126
- 98127
- 98128
- 98129
- 98130
- 98131
- 98132
- 98133
- 98134
- 98135
- 98136
- 98137
- 98138
- 98139
- 98140
- 98141
- 98142
- 98143
- 98144
- 98145
- 98146
- 98147
- 98148
- 98149
- 98150
- 98151
- 98152
- 98153
- 98154
- 98155
- 98156
- 98157
- 98158
- 98159
- 98160
- 98161
- 98162
- 98163
- 98164
- 98165
- 98166
- 98167
- 98168
- 98169
- 98170
- 98171
- 98172
- 98173
- 98174
- 98175
- 98176
- 98177
- 98178
- 98179
- 98180
- 98181
- 98182
- 98183
- 98184
- 98185
- 98186
- 98187
- 98188
- 98189
- 98190
- 98191
- 98192
- 98193
- 98194
- 98195
- 98196
- 98197
- 98198
- 98199