

- Growth Rate Analysis
- Content Efficiency
- Category Distribution
- Publication Strategy
- Audience Loyalty
- Data Table

Filters

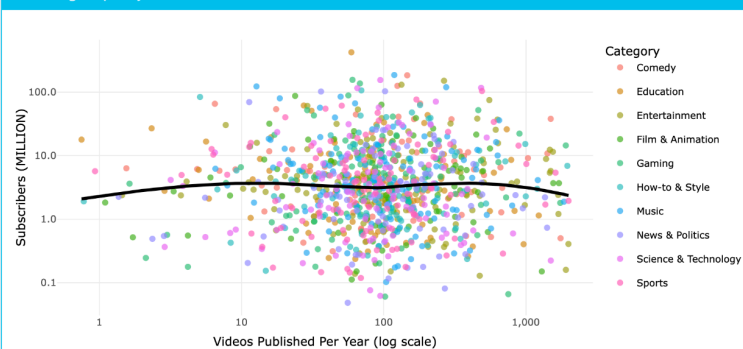
Select Category:

All

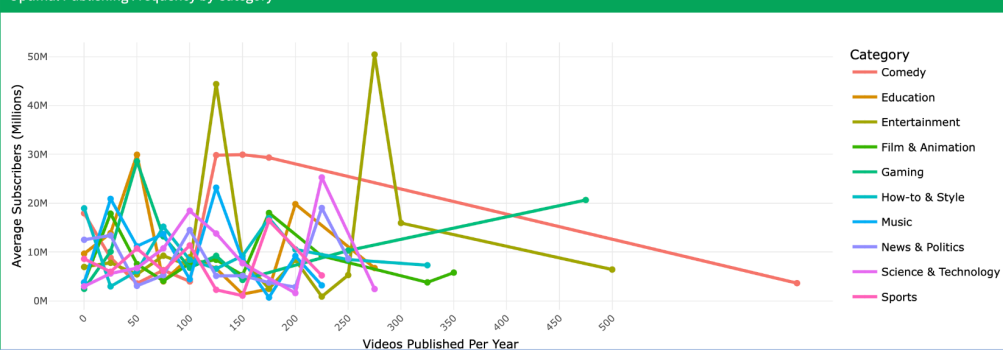
Channel Age Range:

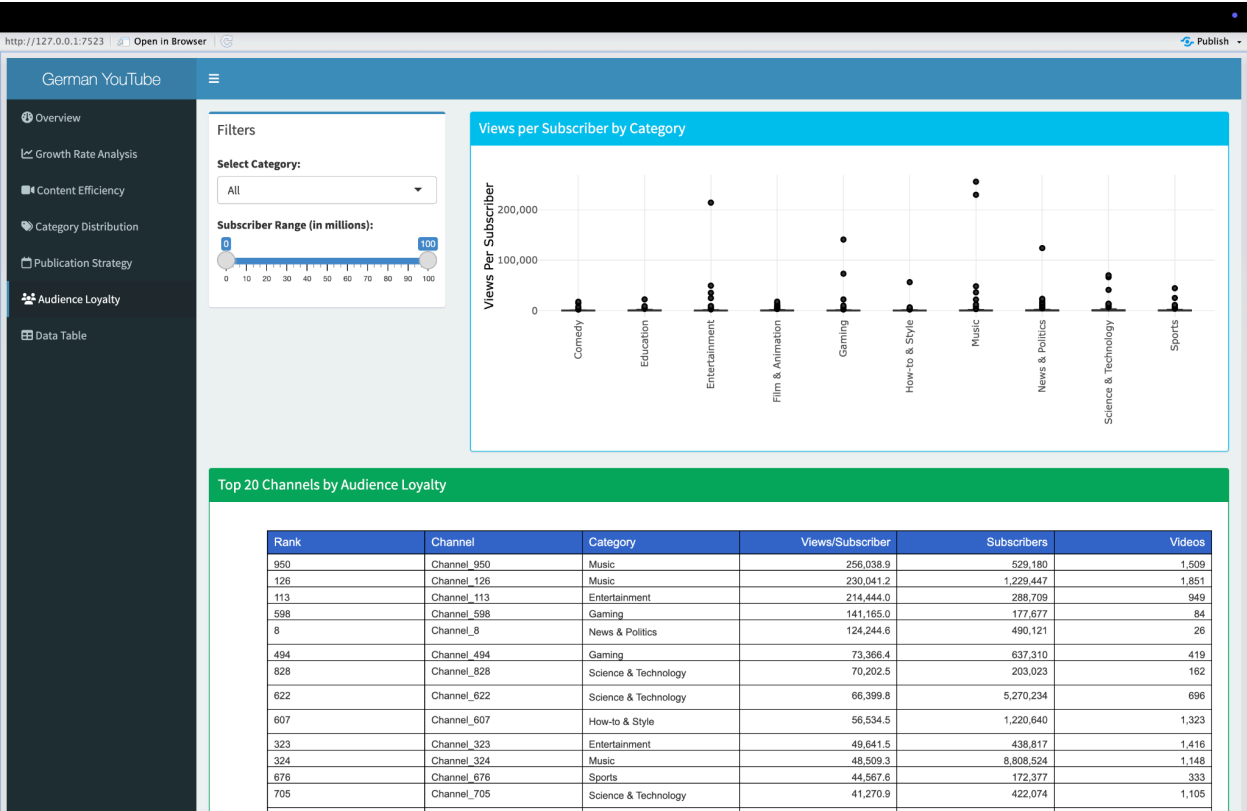
1 20

Publishing Frequency vs Subscribers



Optimal Publishing Frequency by Category





German YouTube

Overview

Growth Rate Analysis

Content Efficiency

Category Distribution

Publication Strategy

Audience Loyalty

Data Table

Raw Data

Show

10

 entries

Search:

Rank	Youtuber	Subscribers	Video_Views	Video_Count	Category	Started
1	Channel_1	1410263	66214005	616	Science & Technology	2005
2	Channel_2	2314568	60617241	1667	How-to & Style	2012
3	Channel_3	33870753	468028392	1191	Sports	2023
4	Channel_4	3633702	372463548	1616	How-to & Style	2018
5	Channel_5	3968630	2961820	595	News & Politics	2014
6	Channel_6	42823496	3887946299	291	Gaming	2016
7	Channel_7	6526454	799463529	1778	How-to & Style	2009
8	Channel_8	490121	60894868455	26	News & Politics	2014
9	Channel_9	1166736	1910052329	1143	Sports	2018
10	Channel_10	1675307	198456677	1935	Gaming	2021

Showing 1 to 10 of 1,000 entries

Previous

1

2345...100Next