

Credit Card Transaction Report

Revenue

57M

Total Interest

8M

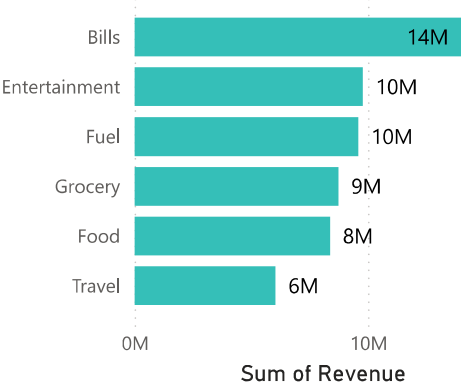
Transaction Amt

46M

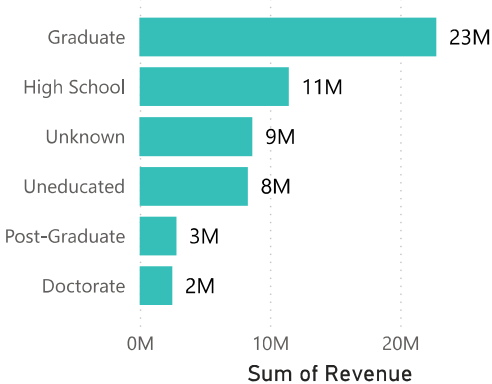
Transaction Count

667K

Revenue by Expenditure Type



Revenue by Education level



Q4

Q3

Q2

Q1

Gold

Silver

Blue

Platinum

Low

Med

High

F

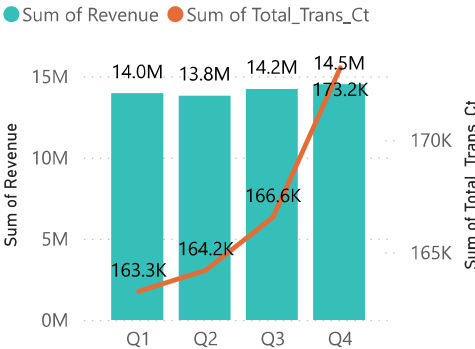
M

Week_Start_Date

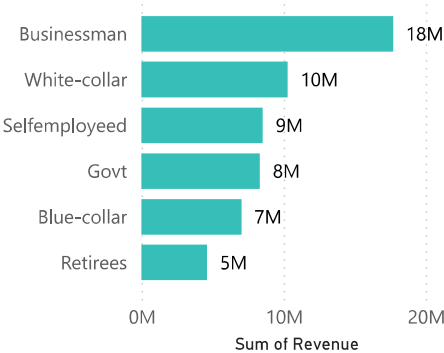
All

Card_Category	Sum of Revenue	Sum of Total_Trans_Amt	Sum of Interest_Earned
Blue	4,71,88,611.62	37840749	6614173
Silver	56,59,108.98	4647596	821923
Gold	25,33,682.16	2091362	384755
Platinum	11,35,608.05	953314	161629
Total	5,65,17,010.81	45533021	7982480

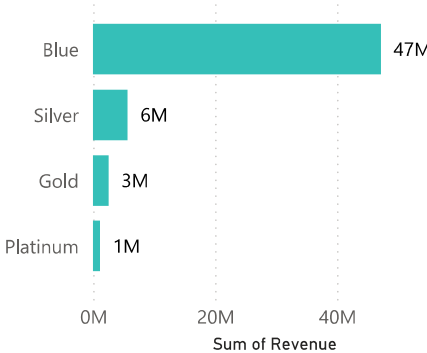
QTR Revenue and Total Trans Ct



Revenue by Customer Job



Revenue by Card Category



Revenue by Used Chip

