



## Credit Card Transaction Report

Q4

Q3

Q2

Q1

### Average of Client by Gender

F

M

### Average of Card Category

Silver

Blue

Gold

Platinum

Card_Category	Sum of Revenue	Sum of Total_Trans_Amt	Sum of Interest_Earned
Blue	46139398	36957875	6,495,887.74
Gold	2454072	2024078	373,784.16
Platinum	1135608	953314	161,629.05
Silver	5586332	4586746	812,081.28
Total	55315410	44522013	7,843,382.23

Revenue

55M

Total Transaction

45M

Interest Earned

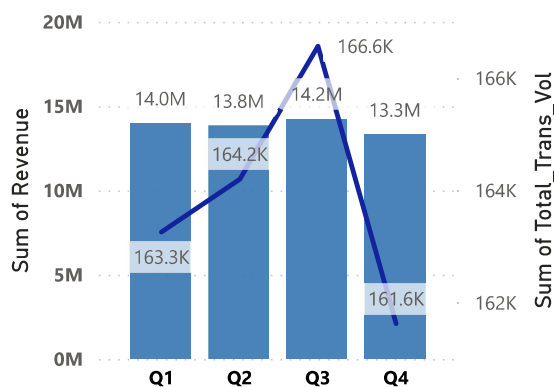
7.84M

Count

656K

### Quarter Revenue and Total Transaction Count

Sum of Revenue Sum of Total\_Trans\_Vol



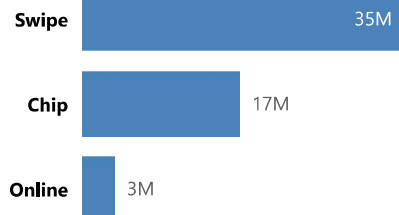
### Count of Income Group

Low

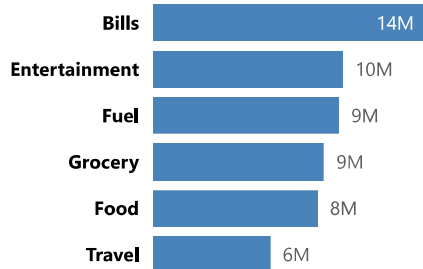
Medium

High

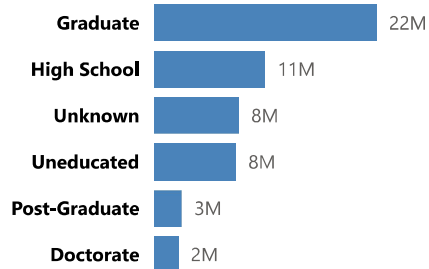
### Revenue by Card Used



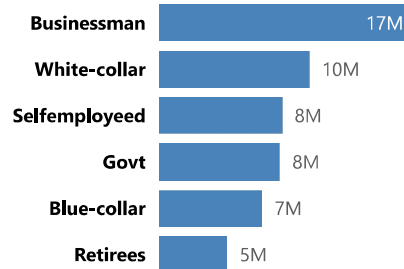
### Revenue by Expenditure Type



### Revenue by Education Type



### Revenue by Job Type



### Revenue by Card Category

