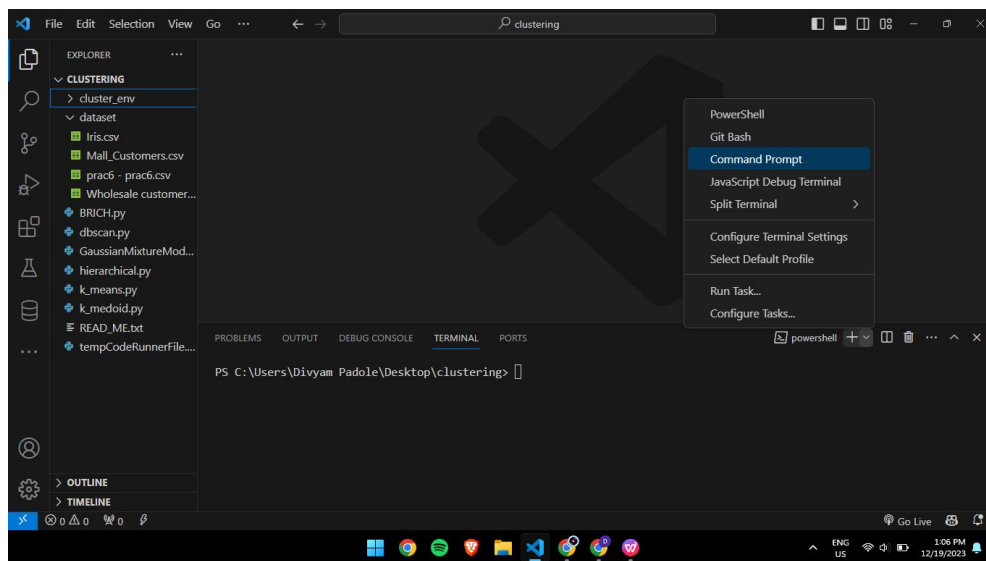
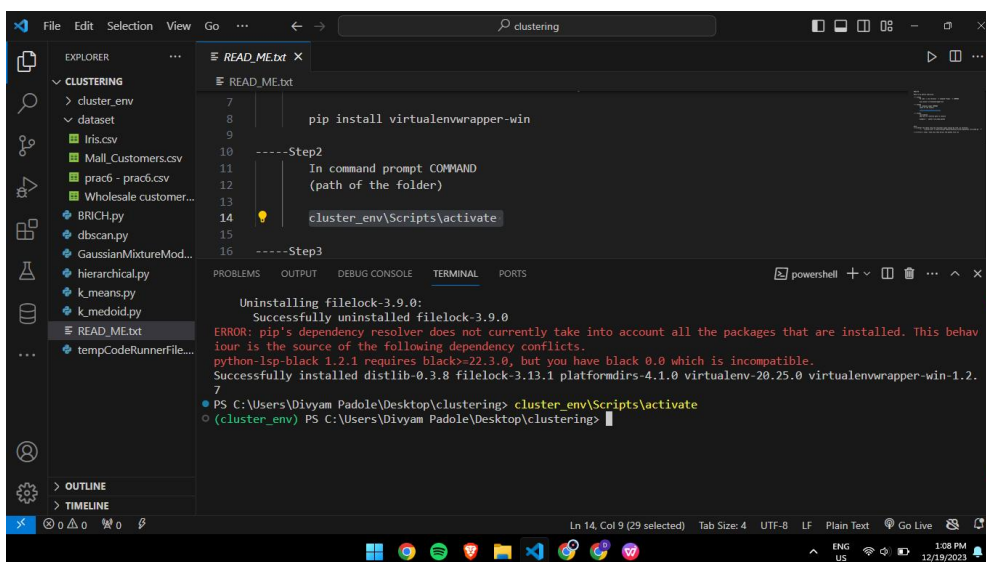


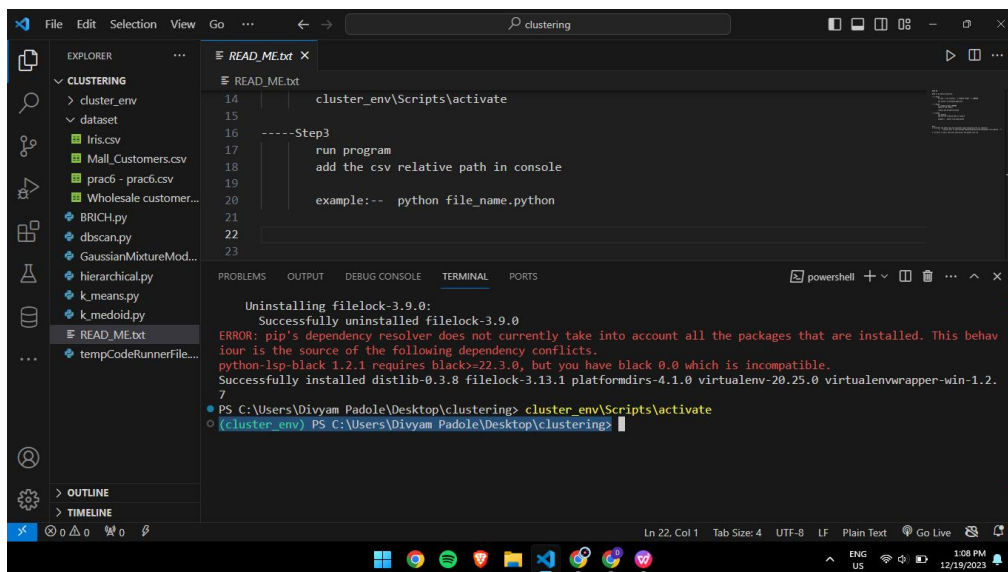
1)



2)



3)

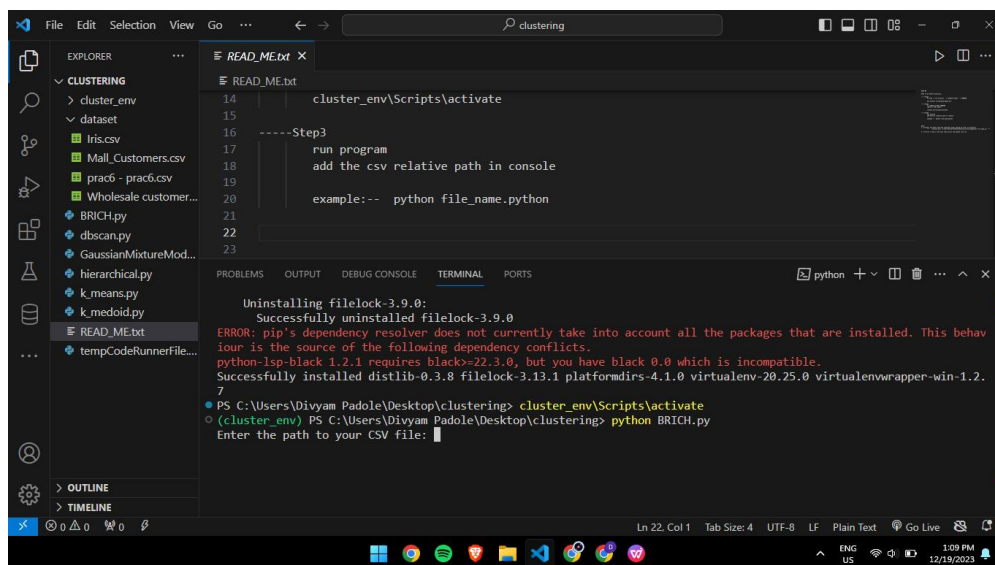


```
cluster_env\Scripts\activate

-----Step3
run program
add the csv relative path in console
example:-- python file_name.python

Uninstalling filelock-3.9.0:
Successfully uninstalled filelock-3.9.0
ERROR: pip's dependency resolver does not currently take into account all the packages that are installed. This behaviour is the source of the following dependency conflicts.
python-lsp-black 1.2.1 requires black>=22.3.0, but you have black 0.0 which is incompatible.
Successfully installed distlib-0.3.8 filelock-3.13.1 platformdirs-4.1.0 virtualenv-20.25.0 virtualenvwrapper-win-1.2.7
PS C:\Users\Divyam Padole\Desktop\clustering> cluster_env\Scripts\activate
(cluster_env) PS C:\Users\Divyam Padole\Desktop\clustering>
```

4)



```
Uninstalling filelock-3.9.0:
Successfully uninstalled filelock-3.9.0
ERROR: pip's dependency resolver does not currently take into account all the packages that are installed. This behaviour is the source of the following dependency conflicts.
python-lsp-black 1.2.1 requires black>=22.3.0, but you have black 0.0 which is incompatible.
Successfully installed distlib-0.3.8 filelock-3.13.1 platformdirs-4.1.0 virtualenv-20.25.0 virtualenvwrapper-win-1.2.7
PS C:\Users\Divyam Padole\Desktop\clustering> cluster_env\Scripts\activate
(cluster_env) PS C:\Users\Divyam Padole\Desktop\clustering> python BRICH.py
Enter the path to your CSV file:
```