

Super Store Sales Dashboard

Central

East

South

West

Sales

1.6M

Avg Delivery

4

Profit


175K

Quantity

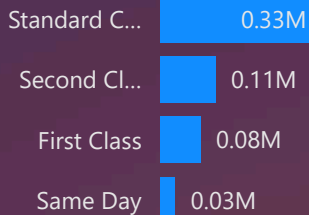
22K

Monthly Sales by YOY

Year ● 2019 ● 2020

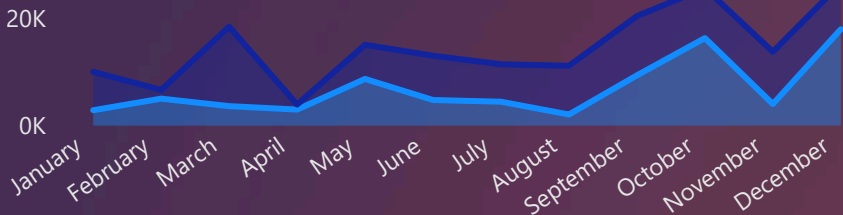


Sales by Ship Mode




Monthly Profit by YOY

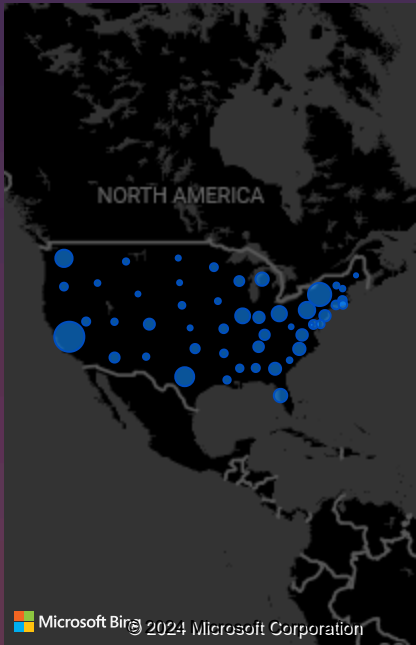
Year ● 2019 ● 2020



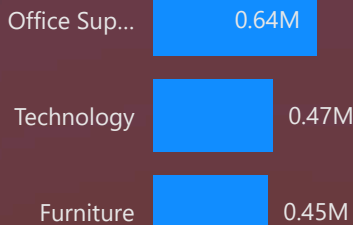
Sales by Sub Category



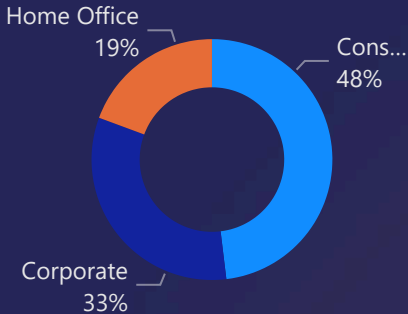
Profit and Sales by State



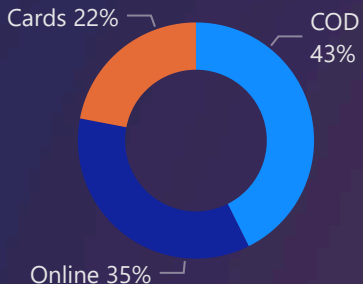
Sales by Category



Sum of Sales by Segment



Sum of Sales by Payment Mode



Super Sales Forecast- 15 Days Forecast

