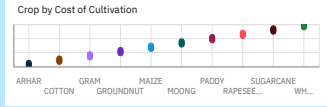
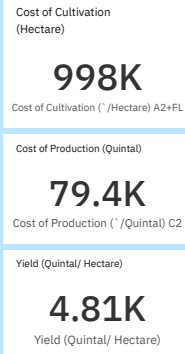
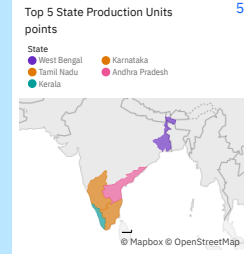
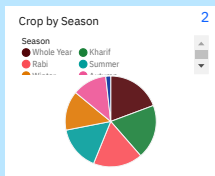
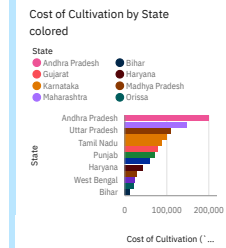
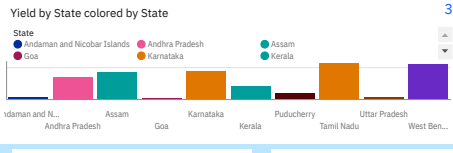
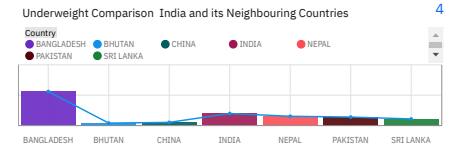


Dashboard 1



Filter(s) applied to the visualization(s) on the previous page:

Widget 1

Crop Includes: Banana, Coconut, Garlic, Maize, Onion, Potato, Rice, Sweet potato, Tobacco, Turmeric, Wheat

Widget 2

Crop Includes: Banana, Coconut, Garlic, Maize, Onion, Potato, Rice, Sweet potato, Tobacco, Turmeric, Wheat

Widget 3

Yield Top 10

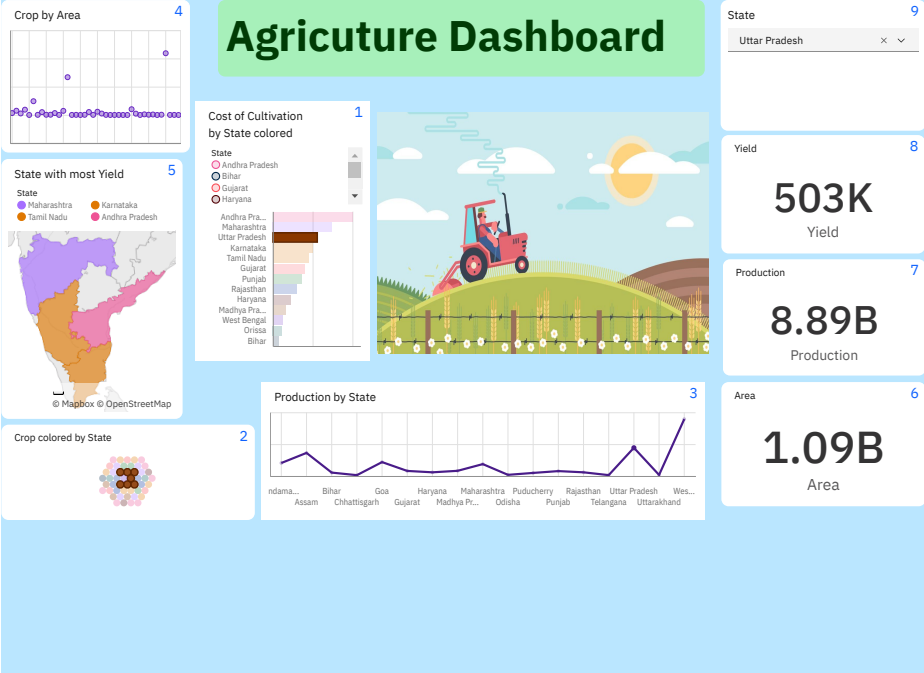
Widget 4

Country Includes: INDIA, BANGLADESH, PAKISTAN, NEPAL, BHUTAN, CHINA, SRI LANKA

Widget 5

Crop Includes: Banana, Coconut, Garlic, Maize, Onion, Potato, Rice, Sweet potato, Tobacco, Turmeric, Wheat
Production Between 14,001,774,907.4 and 259,401,299,711.428

Dashboard 2



Filter(s) applied to the visualization(s) on the previous page:

Widget 1

State Includes: Uttar Pradesh

Widget 2

State Includes: Uttar Pradesh

Widget 3

Production Between 230,497,578 and 19,398,368,195.974

State Includes: Uttar Pradesh

Widget 4

State Includes: Uttar Pradesh

Widget 5

Yield (Quintal/ Hectare) Between 453.32 and 1,015.45

State Includes: Uttar Pradesh

Widget 6

State Includes: Uttar Pradesh

Widget 7

State Includes: Uttar Pradesh

Widget 8

State Includes: Uttar Pradesh

Widget 9

State Includes: Uttar Pradesh