




Your Boarding Pass

Please carry a printed copy of your Bag Tag & boarding pass before reaching the airport.

IndiGo Boarding Pass (Web Check-in)					Your Departure Terminal is T1	
SHAH/SHETAL MR			Ahmedabad (T1) To MUMBAI (T2)			
Flight 6E 649	Gate -	Boarding Time 1845 Hrs	Boarding Zone 1	Seat 30B		
		Departure Date 08 Oct 2024	Departure Time 1930 Hrs	Flight 6E 649		
		Seq 0060	Services NIL	Departure 08 Oct 2024		
		Gate is subject to change and will close 25 minutes prior to departure.		re		
			AMD (T1) → BOM (T2)			
			Flight 6E 649			
			Departure 08 Oct 2024			
			re			
			PNR K89E3B			
			Services NIL			
						
			Seat 30B			
			Seq 0060			




Look. Scan. IndiGo.


Download DigiYatra, click a selfie and enjoy seamless, paperless access from airport entry to boarding.

[Know more](#)


Available on all flights from Delhi, Bengaluru, Hyderabad, Kolkata, Pune, Varanasi, Vijayawada. TDC apply.




Direct booking. Instant perks.




Up to 10% off with Exclusive Fare



Low convenience fee



Web check-in on the go




Access e-boarding pass anytime

Dangerous Goods & Restricted Articles


If you have any dangerous goods or restricted articles please declare them, carrying these objects may be an offense & may result in prosecution.

Not allowed !


These items are Dangerous Goods and are not permitted to be carried as hand baggage or check in baggage.




Lighters, Matches




Flammable Liquids




Toxic




Corrosives




Pepper Spray




Flammable Gas




E-Cigarette



Infectious Substances




Radioactive Materials




Explosives

Items allowed only in the hand baggage



Power Banks



Lithium Batteries

Airport Guide

STEP 1



First things first

PRINT AND CARRY YOUR BOARDING PASS ON THE DAY OF THE DEPARTURE.

STEP 2



ID Check

GET YOUR PHOTO ID CHECKED BY THE AIRPORT SECURITY.

STEP 3



No baggage?

IF YOU'RE CARRYING ONLY HAND BAGGAGE (AS PER STIPULATED NORMS), DIRECTLY PROCEED FOR THE SECURITY CHECK.

STEP 4



Deposit your baggage

IF YOU HAVE CHECK-IN BAGGAGE, PLEASE DEPOSIT YOUR BAGGAGE TO THE BAGGAGE DROP COUNTER*

STEP 5



Gate closing time

THE BOARDING GATE CLOSES 25 MINUTES PRIOR TO DEPARTURE.