

Overview

Click through rate and Impressions
by click CTR,impressions

Clicks
393.2K
0.0%

CTR
1.1%
0.0%

Impressions
35.8M
0.0%

Conversion rate and cost
by conversion rate andcost/conv

Conversions
239.4K
0.0%

Conv. rate
38.4%
0.0%

Cost / conv.
\$1.02
0.0%

Cost per Click
by CPC and CPM

Cost
\$245.31K
0.0%

Avg. CPC
\$0.6
0.0%

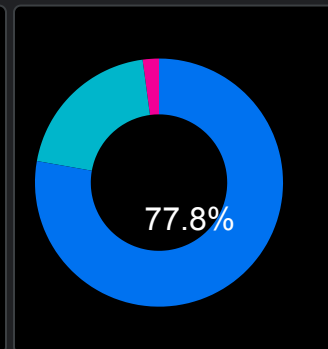
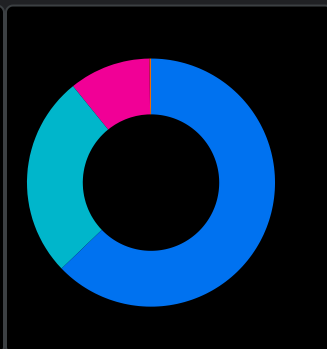
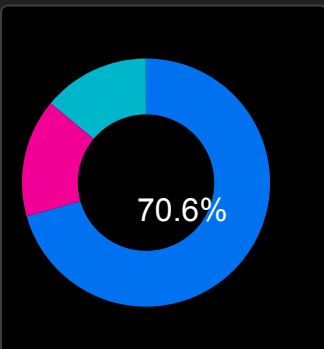
Avg. CPM
\$6.86
0.0%

Device Breakdown

BY CLICKS

BY COST

BY CONVERSION



TOP CAMPAIGNS

	Campaign	CTR ▾	Avg. C...	Cost / co...
1.	1009693 Google Analytics Demo D...	44.18%	\$0.27	\$12.03
2.	1009693 Google Analytics Demo D...	36.51%	\$2.41	\$83.84
3.	1009693 Google Analytics Demo D...	36.36%	\$2.85	\$54.95
4.	1009693 Google Analytics Demo D...	31.96%	\$1.42	\$0
5.	1009693 Google Analytics Demo D...	29.27%	\$1.93	\$89.99
1 - 100 / 130				

