



# BANK LOAN REPORT | SUMMARY

SUMMARY

OVERVIEW

DETAILS

STATE

All

GRADE

All

PURPOSE

All

Total Application

38.6K

MTD  
4.3K

MOM  
6.9%

Total Funded Amount

\$435.8M

MTD  
54M

MOM  
13.0%

Total Received Amount

473.1M

MTD  
58.1M

MOM  
15.8%

Average Interest Rate

12.05%

MTD  
12.4%

MOM  
3.5%

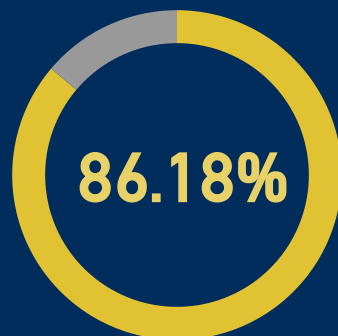
Average DTI

13.3%

MTD  
13.7%

MOM  
2.7%

GOOD LOAN ISSUED



Good Loan Applications

33K

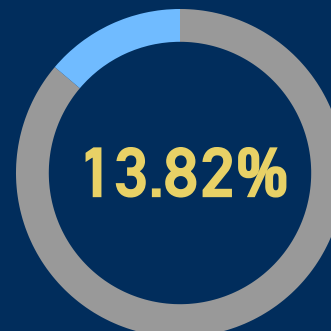
Good Loan Funded Amount

\$370.2M

Good Loan Received Amount

\$435.8M

BAD LOAN ISSUED



Bad Loan Applications

5K

Bad Loan Funded Amount

\$65.5M

Bad Loan Received Amount

\$37.3M

LOAN STATUS

loan_status	Total Funded Amount	Total Amount Received	Total Loan Applications	MTD Funded Amount	MTD Received Amount	Avg Interest	Avg DTI
Fully Paid	\$35,13,58,350	411586256	32145	41302025	47815851	11.64%	13.17%
Charged Off	\$6,55,32,225	37284763	5333	8732775	5324211	13.88%	14.00%
Current	\$1,88,66,500	24199914	1098	3946625	4934318	15.10%	14.72%
Grand Total	\$43,57,57,075	473070933	38576	53981425	58074380	12.05%	13.33%

BANK LOAN REPORTOVERVIEW



SUMMARY

OVERVIEW

DETAILS

SELECT MEASURE

Total Amount Recei... ▾

STATE

All ▾

GRADE

All ▾

GOOD VS BAD LOAN

All ▾

Total Application

38.6K

MTD

4.3K

MOM

6.9%

Total Funded Amount

\$435.8M

MTD

54M

MOM

13.0%

Total Received Amount

473.1M

MTD

58.1M

MOM

15.8%

Average Interest Rate

12.05%

MTD

12.4%

MOM

3.5%

Average DTI

13.3%

MTD

13.7%

MOM

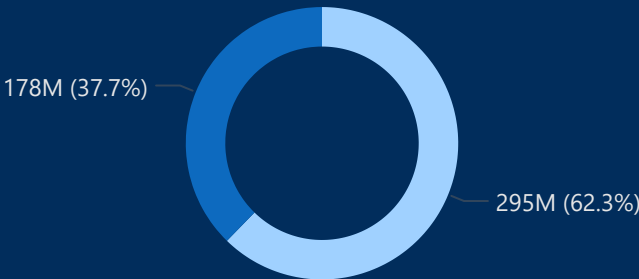
2.7%

Total Amount Received by Month

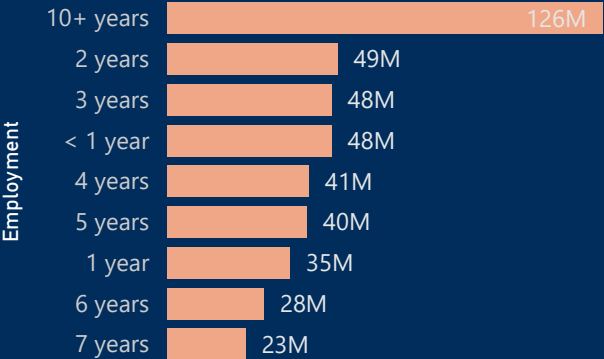


Total Amount Received by Term

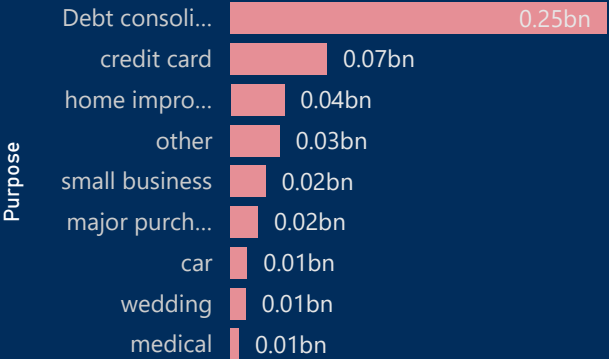
Term ● 36 months ● 60 months




Total Amount Received by Employment



Total Amount Received by Purpose



Total Amount Received by Home Ownership





# BANK LOAN REPORT | DETAILS

SUMMARY

OVERVIEW

DETAILS

SELECT MEASURE

Total Amount Recei... ▾

STATE

All ▾

GRADE

All ▾

GOOD VS BAD LOAN

All ▾

Total Application

38.6K

MTD  
4.3K

MOM  
6.9%

Total Funded Amount

\$435.8M

MTD  
54M

MOM  
13.0%

Total Received Amount

473.1M

MTD  
58.1M

MOM  
15.8%

Average Interest Rate

12.05%

MTD  
12.4%

MOM  
3.5%

Average DTI

13.3%

MTD  
13.7%

MOM  
2.7%

id	purpose	home_ownership	grade	sub_grade	issue_date	Total Funded Amount	int_rate	Sum of installment	Total Amount Received
54734	Debt consolidation	RENT	B	B4	09 August 2021	\$25,000	0.12	829.10	29330
55742	credit card	RENT	B	B5	08 May 2021	\$7,000	0.11	228.22	8216
57245	Debt consolidation	OWN	C	C2	10 March 2021	\$1,200	0.13	40.50	1458
57416	Debt consolidation	RENT	C	C3	09 November 2021	\$10,800	0.14	366.86	13208
58915	Debt consolidation	RENT	B	B3	08 April 2021	\$7,500	0.10	162.34	5844
59006	credit card	MORTGAGE	C	C5	09 September 2021	\$3,000	0.14	102.92	3705
61390	credit card	MORTGAGE	A	A5	10 February 2021	\$4,000	0.08	125.13	4452
61419	Debt consolidation	RENT	D	D2	10 February 2021	\$5,600	0.15	194.02	6475
62102	Debt consolidation	RENT	B	B1	10 April 2021	\$3,200	0.10	103.08	3414
65426	car	MORTGAGE	B	B1	09 August 2021	\$4,000	0.11	131.22	2755
65640	home improvement	MORTGAGE	C	C2	08 May 2021	\$5,000	0.11	87.19	3154
66431	Debt consolidation	RENT	B	B5	09 February 2021	\$2,525	0.12	84.12	3028
66749	Debt consolidation	MORTGAGE	C	C4	08 December 2021	\$10,625	0.13	360.43	12975
66943	Debt consolidation	RENT	B	B4	10 August 2021	\$2,800	0.11	61.57	3144
66964	Debt consolidation	MORTGAGE	D	D3	08 June 2021	\$7,500	0.13	253.58	9129
67503	Debt consolidation	MORTGAGE	A	A4	09 October 2021	\$10,000	0.09	316.11	11280
68163	small business	MORTGAGE	A	A3	10 February 2021	\$3,000	0.07	92.82	3342