

YEAR

All

Location Type

- ☐ Tier 1
- ☐ Tier 2
- ☐ Tier 3

OUTLET TYPE

- ☐ Grocery Store
- ☐ Supermarket...
- ☐ Supermarket...
- ☐ Supermarket...

Total Sales

₹ 1.2M

Average Sales

141



Total Items

9K

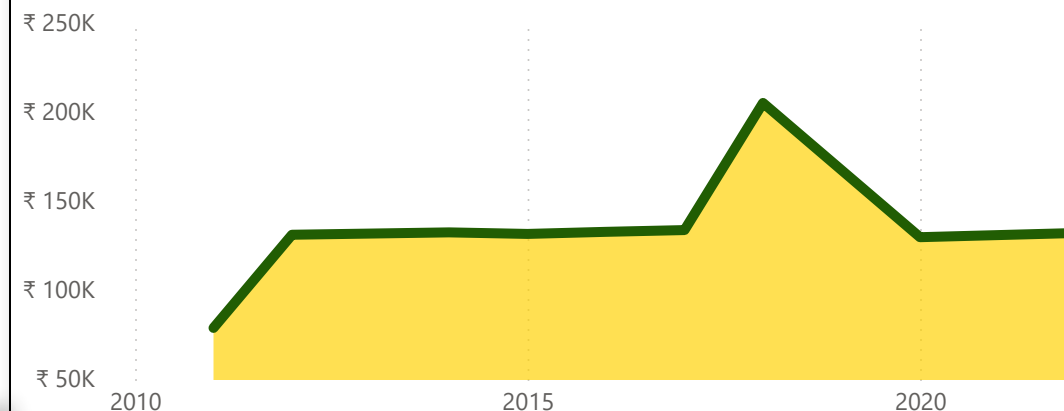


Average Rating

3.9

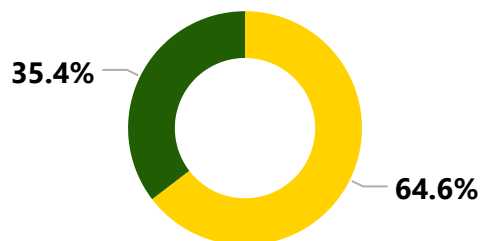


Sales by Outlet Establishment

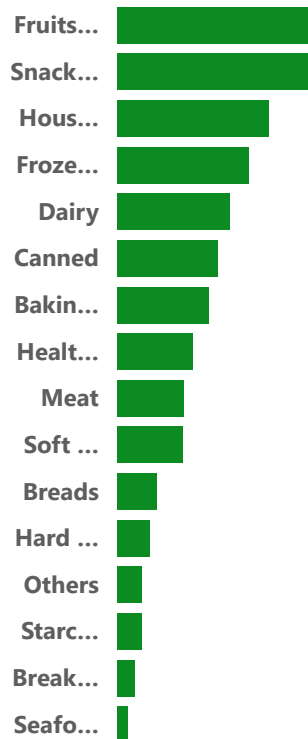


Sales by Fat Content

Low Fat Regular

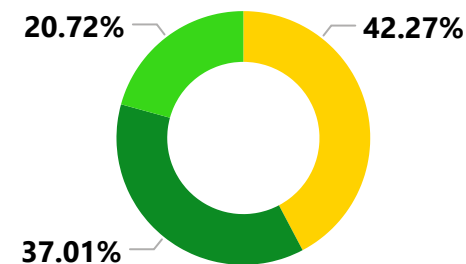


Sales by Items



Sales By Outlet Size

Medium Small High



Sales By Location Type

Tier 3

Tier 2

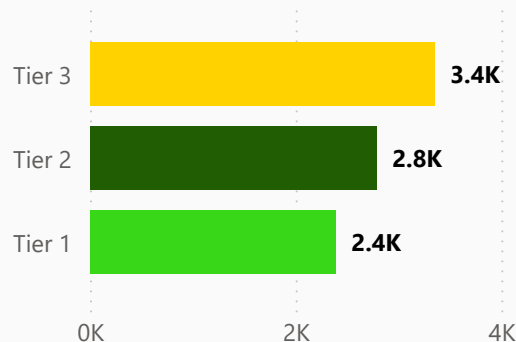
Tier 1

₹ 472.1K

₹ 393.2K

₹ 336.4K

Fat Content By Location



Sales Summary

Outlet Type	Sum of Sales	Number of items	Sum of AVG Sales
Supermarket Type1	₹ 7,87,550.0	5577	786317
Grocery Store	₹ 1,51,939.1	1083	152695
Supermarket Type3	₹ 1,30,714.7	935	131828
Supermarket Type2	₹ 1,31,477.8	928	130841
Total	₹ 12,01,681.6	8523	1201682