



Overall



Vehicle Type



Revenue



Cancellation




Ratings

Date

01-07-2024



31-07-2024



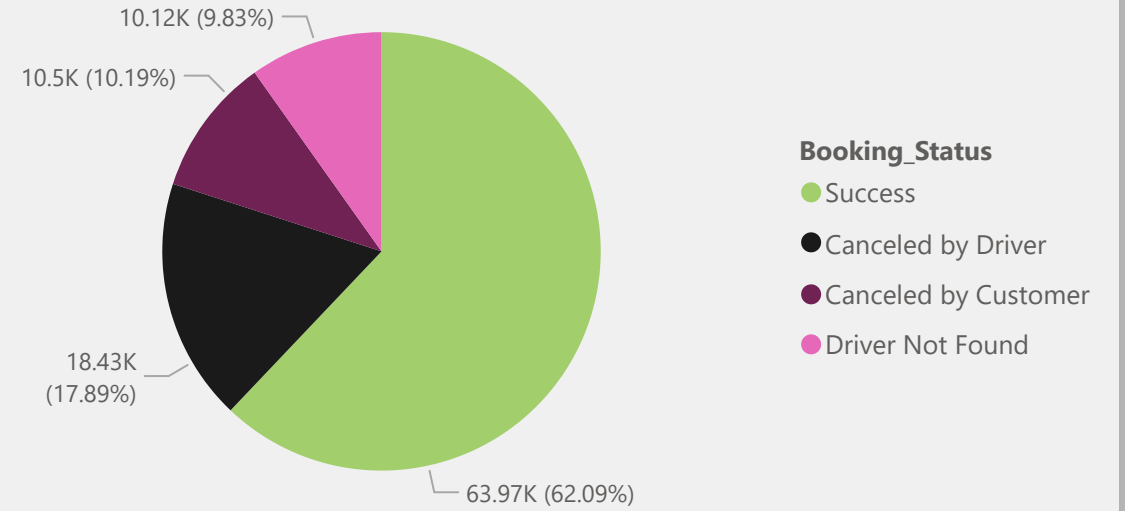
Total Booking

103024

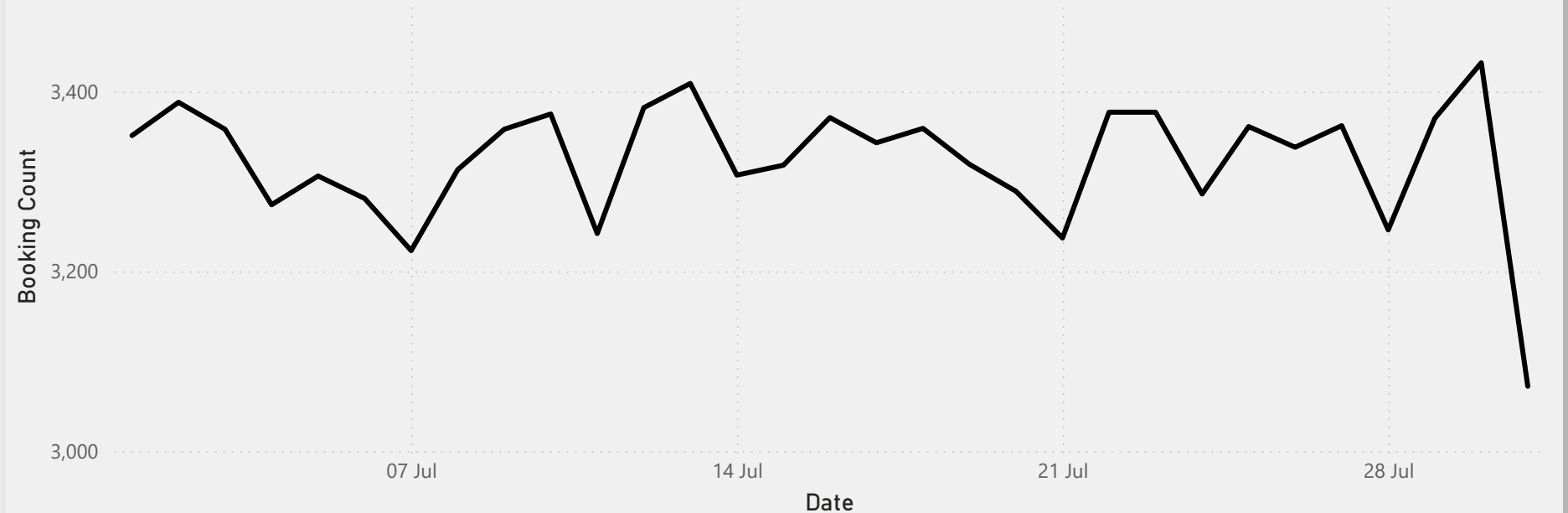
Total Booking Value

₹ 56.53M

Booking Status Breakdown



Ride Volume Over Time





Overall



Vehicle Type










Revenue



Cancellation



Ratings

Vehicle Type	Total Booking Value	Success Booking Value	Avg. Distance Travelled	Total Distance Travelled
 Prime Sedan	₹ 8.30M	₹ 5.22M	25.01	234.54K
 Prime SUV	₹ 7.93M	₹ 4.88M	24.88	223.8K
 Prime Plus	₹ 8.05M	₹ 5.02M	25.03	227.2K
 Mini	₹ 7.99M	₹ 4.89M	24.98	225.7K
 Auto	₹ 8.09M	₹ 5.05M	10.04	92.0K
 Bike	₹ 7.99M	₹ 4.97M	24.93	227.7K
 E-Bike	₹ 8.18M	₹ 5.05M	25.15	230.8K



Overall



Vehicle Type



Revenue

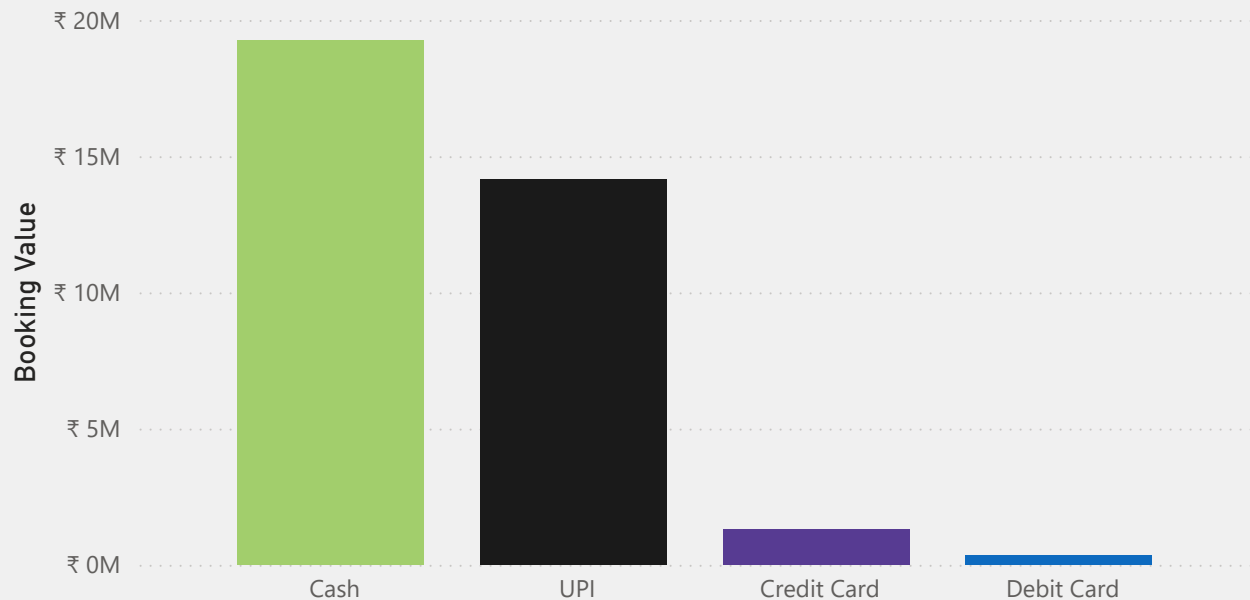


Cancellation



Ratings

Revenue by Payment Method



Date

01-07-2024



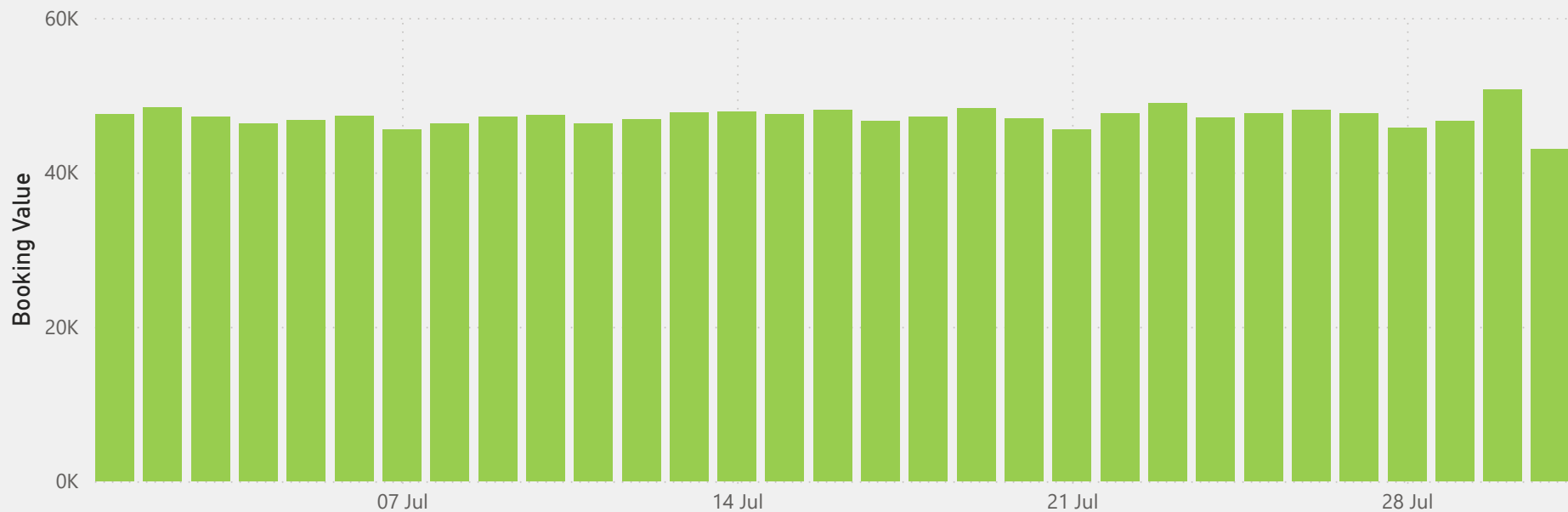
31-07-2024



Top 5 Customer

Customer_ID	Sum of Booking_Value
CID785112	₹ 8,025.00
CID308763	₹ 6,281.00
CID734557	₹ 6,177.00
CID353074	₹ 6,110.00
CID836942	₹ 6,019.00
Total	₹ 32,612.00

Revenue by Payment Method





Overall



Vehicle Type



Revenue



Cancellation



Ratings

Date

01-07-2024

31-07-2024

Total Bookings

1,03,024

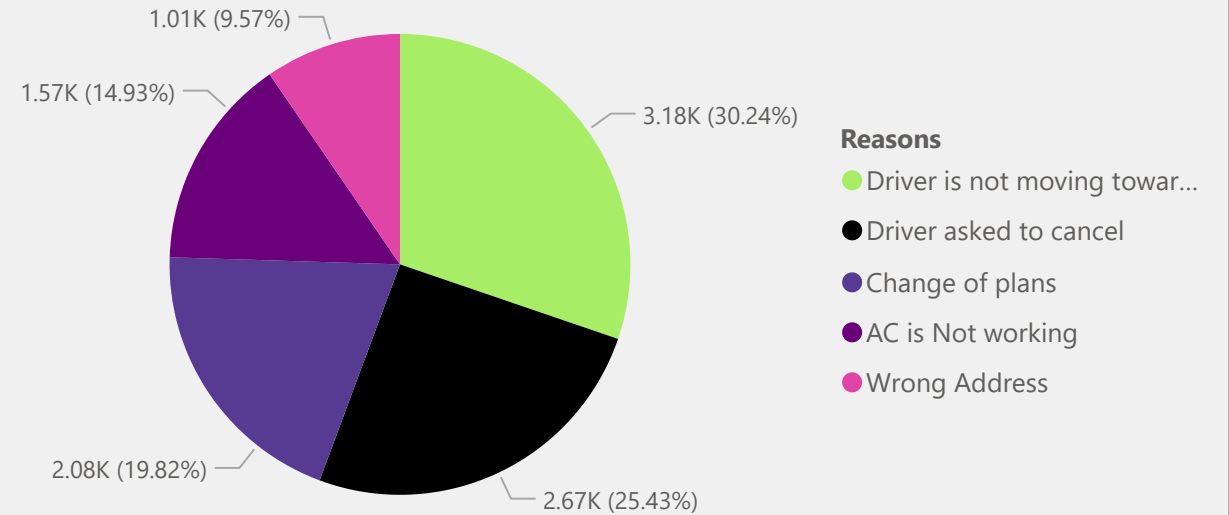
Succeeded Bookings

63,967

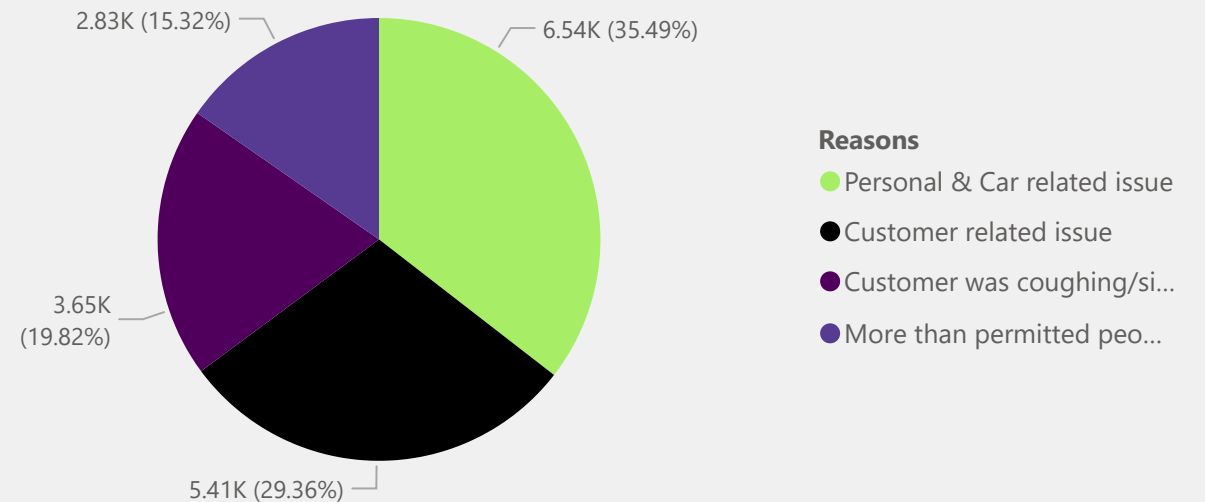
Cancelled Bookings

39,057

Cancelled Rides BY Customer



Booking Status Breakdown





Overall



Vehicle Type



Revenue



Cancellation



Ratings

Prime Sedan	Prime SUV	Prime Plus	Mini	Auto	Bike	E-Bike
3.99	4.01	4.00	3.99	4.00	3.98	4.01

Prime Sedan	Prime SUV	Prime Plus	Mini	Auto	Bike	E-Bike
4.00	4.00	4.01	4.00	4.00	3.99	3.99