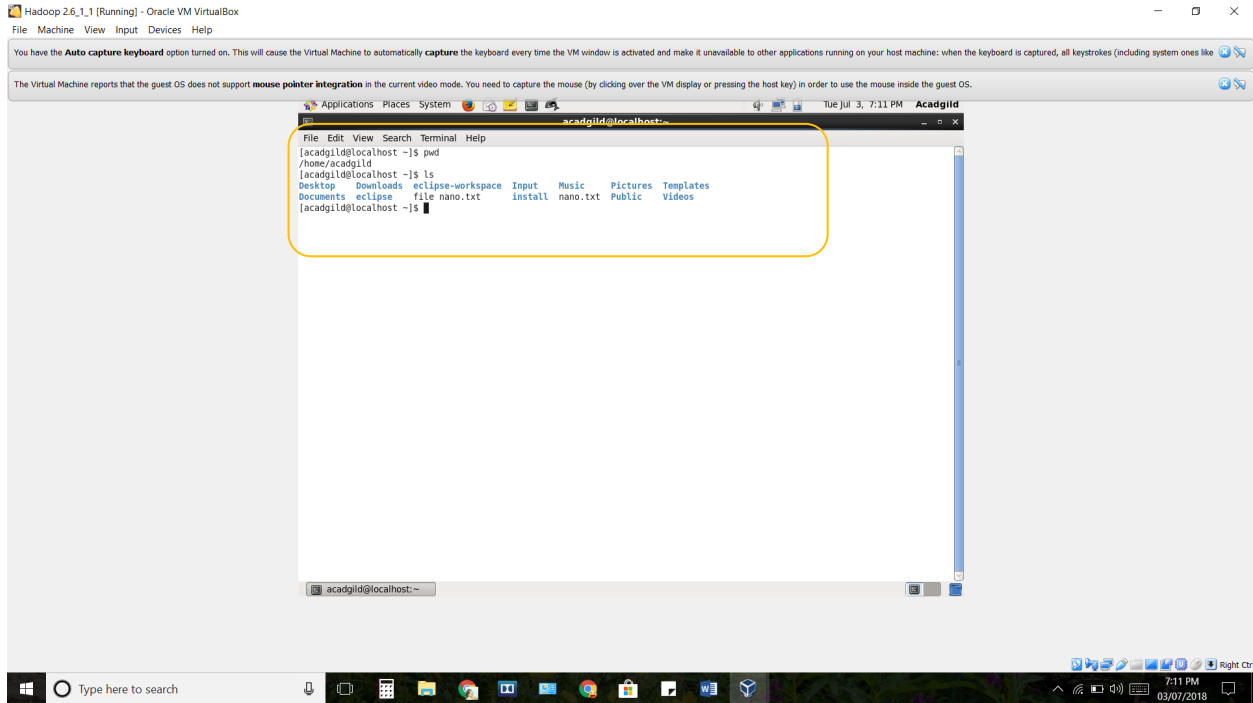


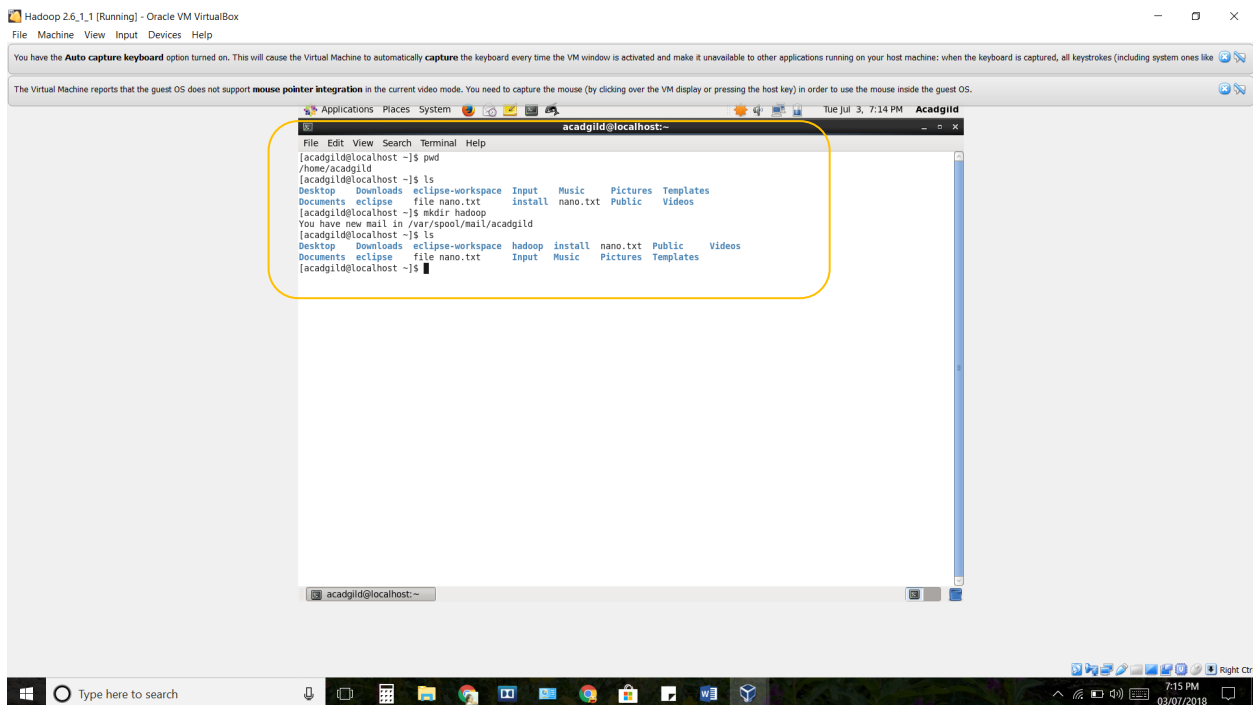
Assignment 2

Tasks of Big DATA Hadoop Development

1. Check whether directory exists in /home/acadgild, if not create one as /home/acadgild/hadoop

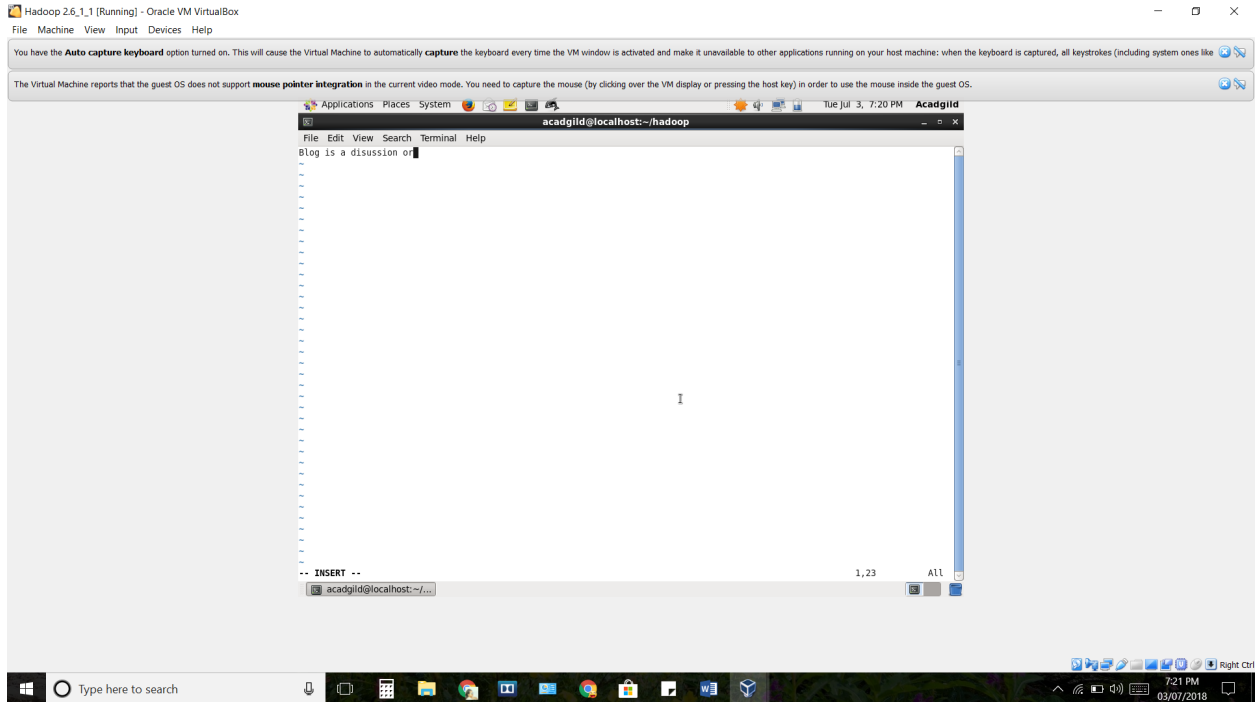


- Created Directory with name 'hadoop'

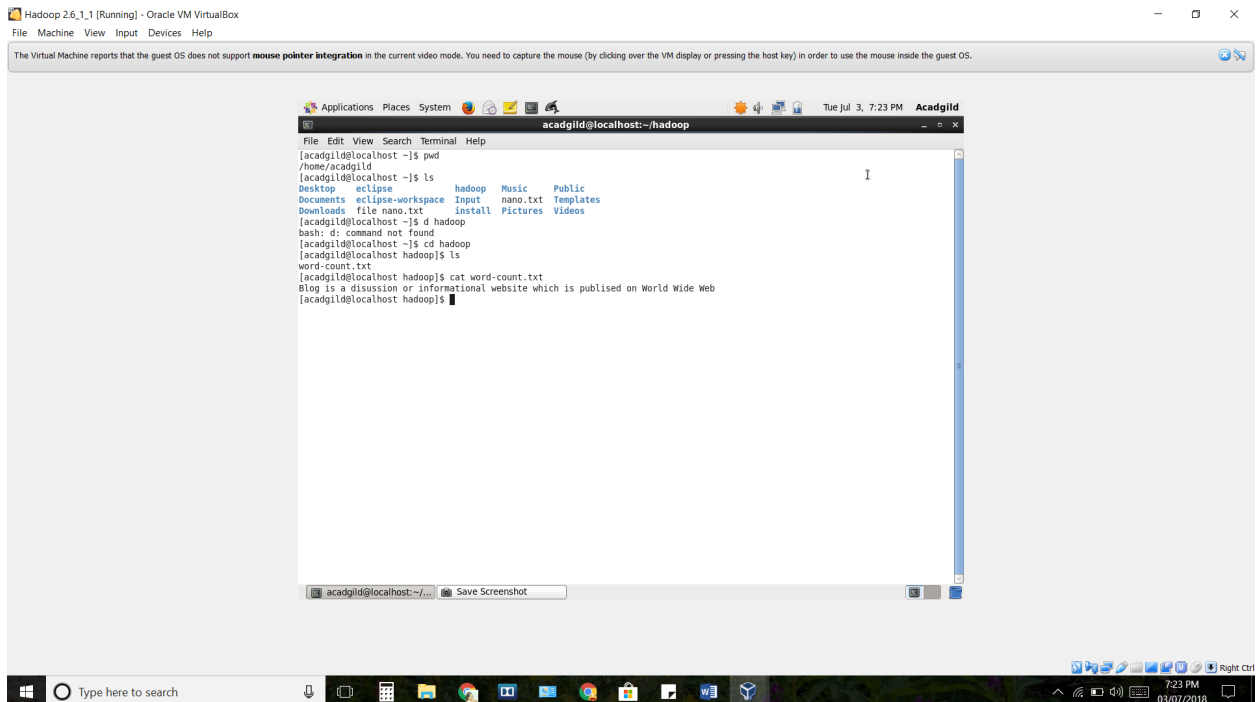


2. Make File in /home/acadgild/Hadoop with name word-count.txt and add some content in file

- Adding context in word-count.txt

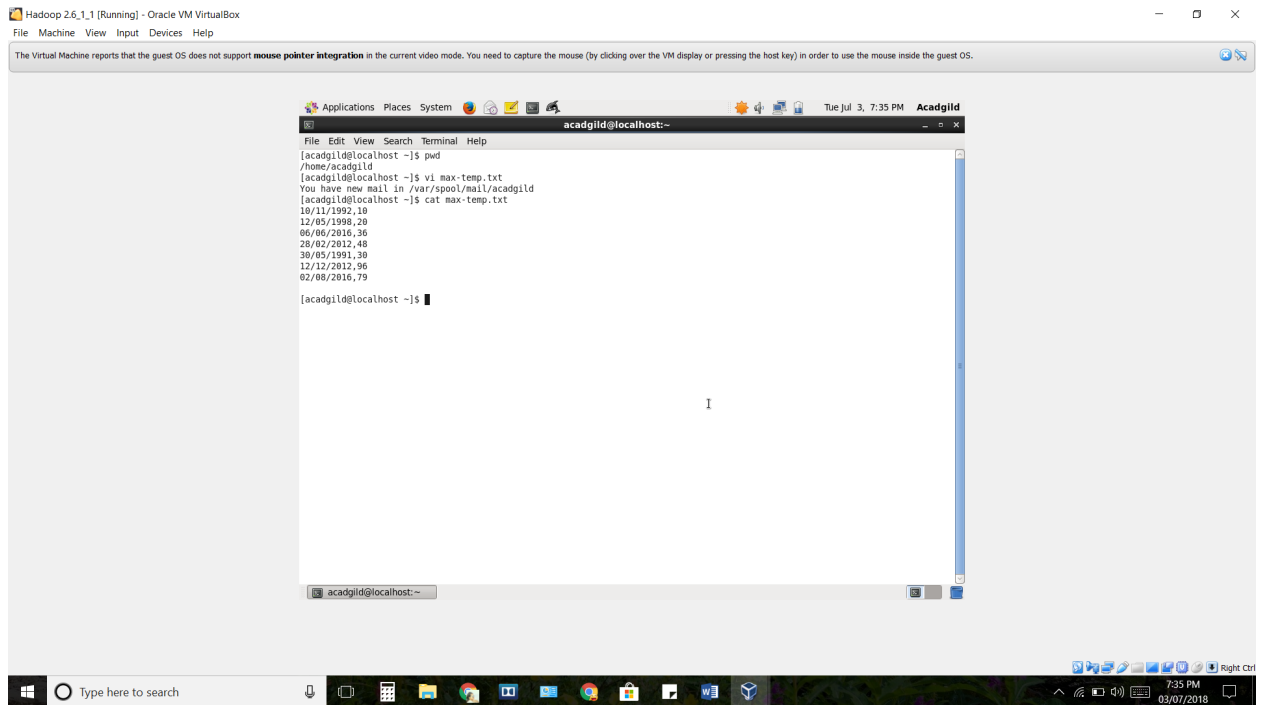


- Content added in word-count.txt file 'cat' command is used to display the content



3. Create a file max-temp.txt in local FS.

- Created file in Local Fs with name max-temp.txt



- Move file in HDFS home/acadgild/Hadoop using mv cmd

4. Change the permission of the file /user/acadgild/hadoop/max-temp.txt, such that only the owner and the group members have full control over the file.

Others do not have any control over it.

- Checked permission on file using ls -l /file-name/

```
acacgild@localhost:~/hadoop
File Edit View Search Terminal Help
[acacgild@localhost ~]$ pwd
/home/acacgild
[acacgild@localhost ~]$ vi max-temp.txt
You have new mail in /var/spool/mail/acacgild
[acacgild@localhost ~]$ cat max-temp.txt
19/11/1992,18
12/05/1998,20
06/06/2016,36
26/02/2012,48
30/05/1991,30
12/12/2012,96
02/08/2016,79
[acacgild@localhost ~]$ mv max-temp.txt /home/acacgild/hadoop
You have new mail in /var/spool/mail/acacgild
[acacgild@localhost ~]$ pwd
/home/acacgild
[acacgild@localhost ~]$ cd hadoop
[acacgild@localhost hadoop]$ ls
max-temp.txt word-count.txt
[acacgild@localhost hadoop]$ ls -l max-temp.txt
-rw-rw-r--. 1 acacgild acacgild 99 Jul 3 19:34 max-temp.txt
You have new mail in /var/spool/mail/acacgild
[acacgild@localhost hadoop]$
```

- Change permission on file max-tem.txt using chmod 770
- Chmod 770 –Will have full control with Owner(0) and Group(7) and No control to others(0)
- Used ls -l command to check permission on file
- In second block below we can see only Owner and Group have rwx and others have no access

The Virtual Machine reports that the guest OS does not support **mouse pointer integration** in the current video mode. You need to capture the mouse (by clicking over the VM display or pressing the host key) in order to use the mouse inside the guest OS.

```
Applications Places System acadgild@localhost:~/hadoop
File Edit View Search Terminal Help
[acadgild@localhost ~]$ pwd
/home/acadgild
[acadgild@localhost ~]$ vi max-temp.txt
You have new mail in /var/spool/mail/acadgild
[acadgild@localhost ~]$ cat max-temp.txt
10/11/1992,10
12/05/1998,20
06/06/2016,36
26/02/2012,48
30/05/1991,30
12/12/2012,96
02/08/2016,79

[acadgild@localhost ~]$ mv max-temp.txt /home/acadgild/hadoop
You have new mail in /var/spool/mail/acadgild
[acadgild@localhost ~]$ pwd
/home/acadgild
[acadgild@localhost ~]$ cd hadoop
[acadgild@localhost hadoop]$ ls
-rw-rw-r-- 1 acadgild acadgild 99 Jul  3 19:34 max-temp.txt
-rw-rw-r-- 1 acadgild acadgild 81 Jul  3 19:21 word-count.txt
[acadgild@localhost hadoop]$ ls -l max-temp.txt
-rw-rw-r-- 1 acadgild acadgild 99 Jul  3 19:34 max-temp.txt
[acadgild@localhost hadoop]$ chmod 770 max-temp.txt
You have new mail in /var/spool/mail/acadgild
[acadgild@localhost hadoop]$ ls -l
ls: cannot access '-': No such file or directory
[acadgild@localhost hadoop]$ ls -l max-temp.txt
ls: cannot access '-': No such file or directory
[acadgild@localhost hadoop]$ ls -l
total 8
-rwxr-xr-x 1 acadgild acadgild 99 Jul  3 19:34 max-temp.txt
-rw-rw-r-- 1 acadgild acadgild 81 Jul  3 19:21 word-count.txt
[acadgild@localhost hadoop]$
```