

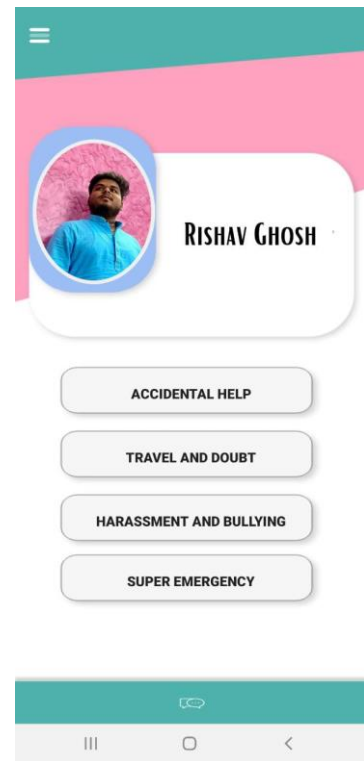


- **HAMBURGER OPTION:**

-At the upper left corner of the page you'll get the Hamburger option  and by tapping on the hamburger option you'll be redirected to the page of hamburger option



After opening the page you'll get a page like this. Which contains the options like Emergency Numbers ,Emergency Contacts ,Select Range, User Manual , Consultation and About Us .Along with these options you can find Settings , T&C and NEWSFEED options at the upper side page , at the bottom of the page there is the chat support option as well.



EMERGENCY NUMBERS contains the list of emergency numbers like ambulance , fire etc



EMERGENCY CONTACTS contains the contacts you've selected for emergency



You can change your range of sending SOS to the people who are nearby from default(500 mtr) to any range you want.



Here you can get the user manual like how to use this app etc



Here you can access the chat support.



It contains our group portfolio.