

# Vehicle Insurance Claim Fraud Detection-EDA



No. of claims

15K

Fradulent  
claims

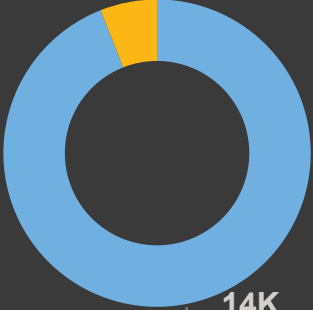
923

Fraud Rate  
%

5.99

Fraudulent vs by Non-Fraudulent Claims

1K (5.99%)

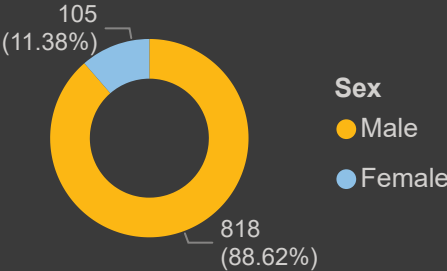


Non-Fraudulent Claims

● 0

● 1

FraudFound by Sex



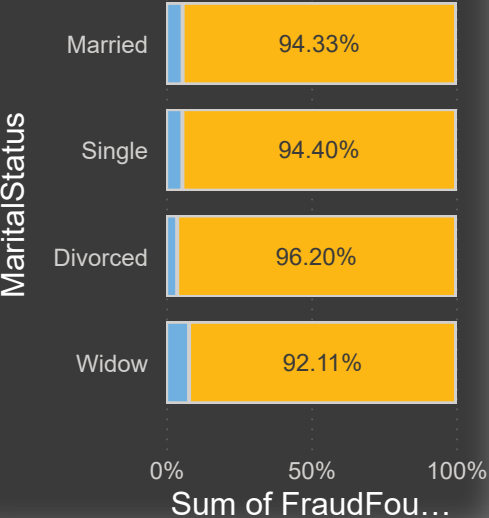
Sex

● Male

● Female

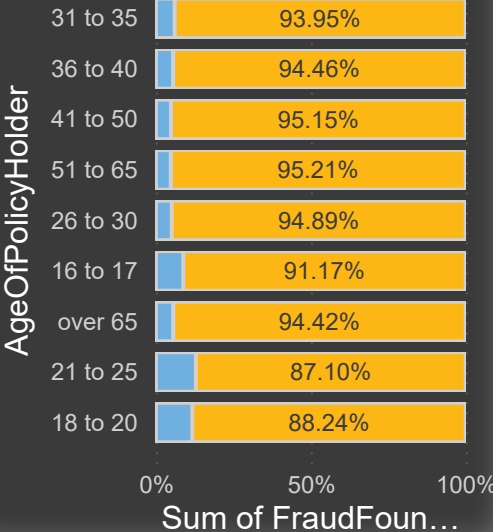
Fraudulent Claims by  
Marital Status

● Sum of FraudFoun... ● No. of claims



Fraudulent Claims by Age  
of Policy Holder

● Sum of FraudFoun... ● No. of claims



FraudFound\_P

All

Sex

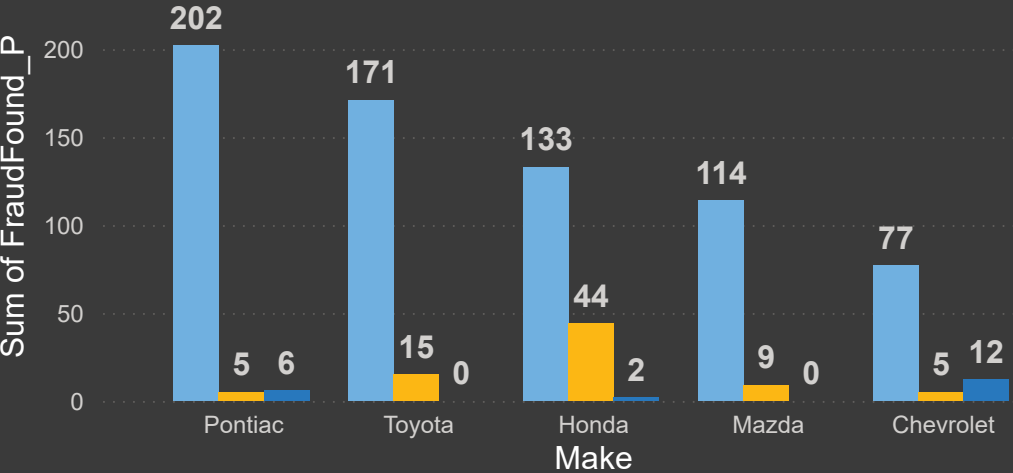
All

MaritalStatus

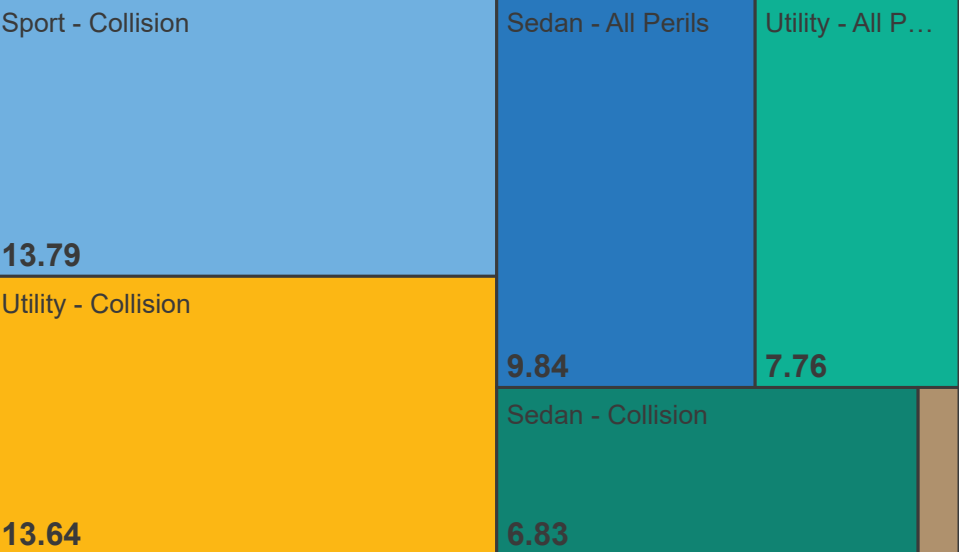
All

Top 5 Fraudulent claim by Make

Non-Fraudulent Clai... ● Sedan ● Sport ● Utility



Fraud Rate % by Policy Type



FraudFound\_P by AgeOfVehicle and  
VehiclePrice

VehiclePrice ● 20000 to ... ● 30000 to ... ● 40000 t... ● 60000 t...

