

D

C

B

A

6

5

4

3

2


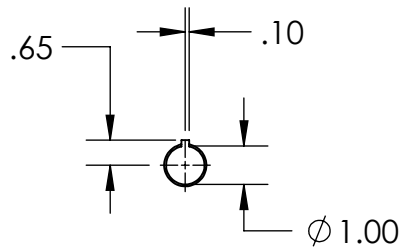
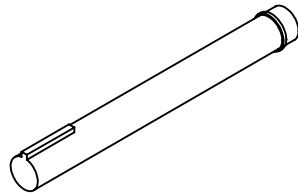
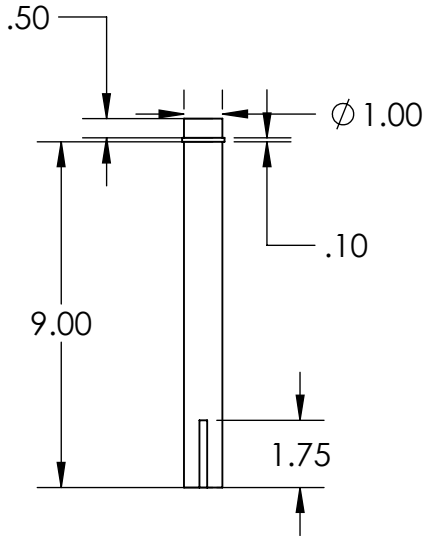
1

D

C

B

A



UNLESS OTHERWISE SPECIFIED: DIMENSIONS ARE IN MILLIMETERS SURFACE FINISH: TOLERANCES: LINEAR: ANGULAR:				FINISH:			DEBURR AND BREAK SHARP EDGES		DO NOT SCALE DRAWING		REVISION		
NAME		SIGNATURE		DATE				TITLE:		DWG NO.		A4	
DRAWN													
CHK'D													
APPV'D													
MFG													
Q.A						MATERIAL:				Large Shaft			
						WEIGHT:				SCALE:1:5		SHEET 1 OF 1	

6

5

4

3

2

1