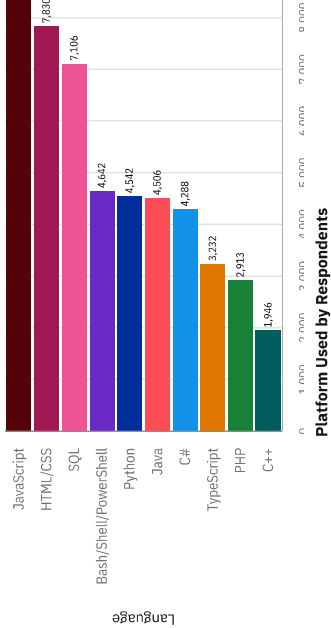
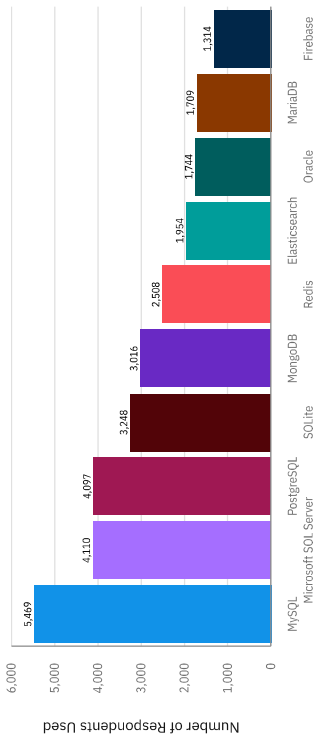


Current Technology Usage

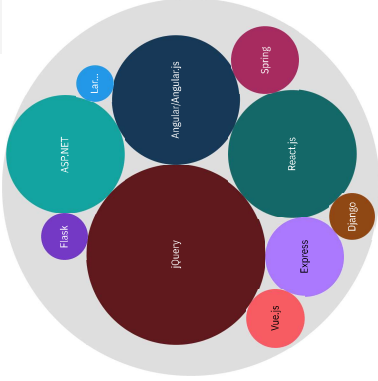
Top 10 Language Worked With



Top 10 Database Worked With



Top 10 Web Frame Worked With



Filter(s) applied to the visualization(s) on the previous page:

Widget 1

LanguageWorkedWith Top 10

Widget 2

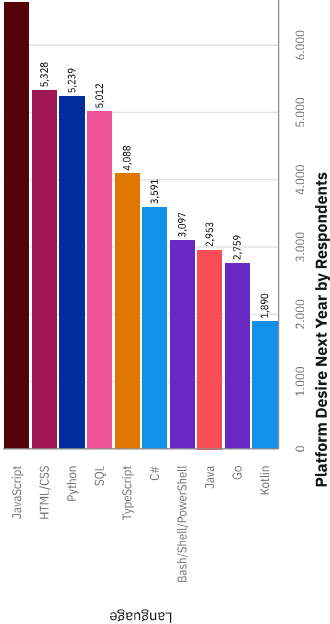
DatabaseWorkedWith Top 10

Widget 3

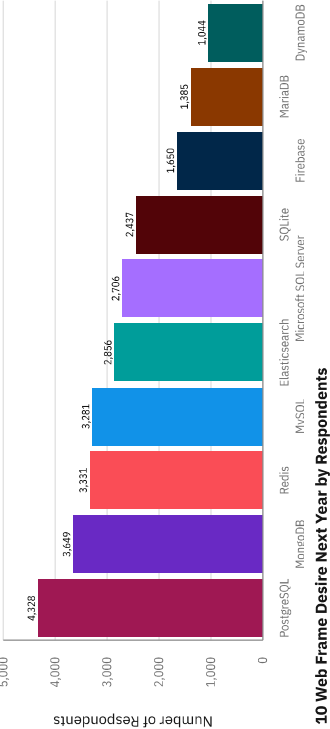
WebFrameWorkedWith Top 10

Future Technology Trend

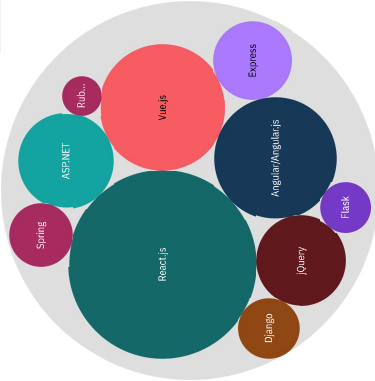

Top 10 Language Desire Next Year



Top 10 Database Desire Next Year



Top 10 Web Frame Desire Next Year by Respondents

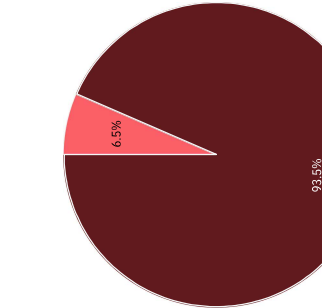


Filter(s) applied to the visualization(s) on the previous page:

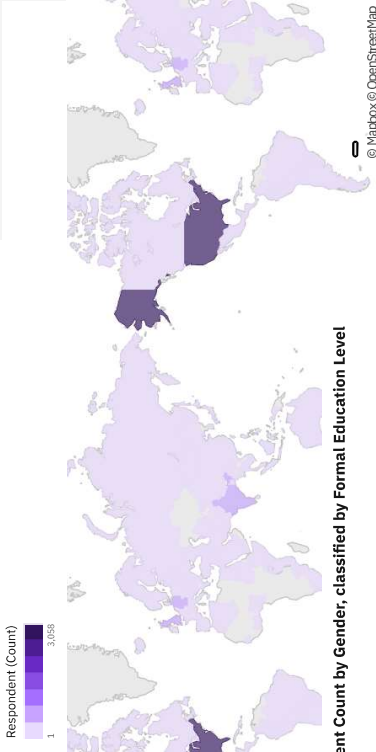
- Widget 1**
LanguageDesireNextYear Top 10
- Widget 2**
DatabaseDesireNextYear Top 10
- Widget 3**
WebFrameDesireNextYear Top 10

Demographics

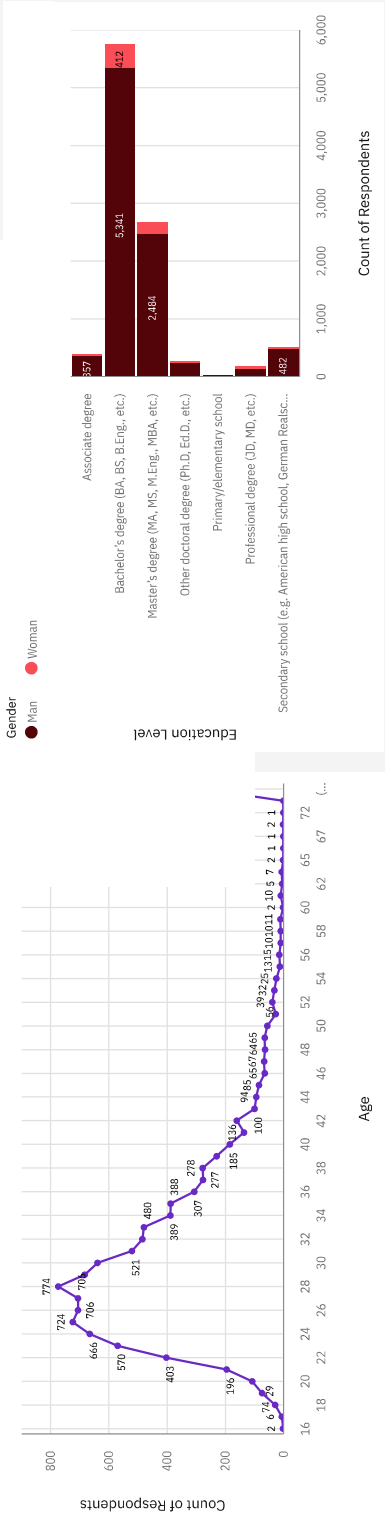
Respondents Classified by Gender



Respondents Count for Countries



Respondent Count by Gender, classified by Formal Education Level



Filter(s) applied to the visualization(s) on the previous page:	
Widget 1	
Gender Includes: Man, Woman	
Widget 2	
Gender Includes: Man, Woman	
Widget 3	
Gender Includes: Man, Woman	
Widget 4	
EdLevel Includes: Associate degree, Bachelor's degree (BA, BS, B.Eng., etc.), Master's degree (MA, MS, M.Eng., MBA, etc.), Other doctoral degree (Ph.D, Ed.D., etc.), Primary/elementary school, Secondary school (e.g. American high school, German Realschule or Gymnasium, etc.), Professional degree (JD, MD, etc.)	
Gender Includes: Man, Woman	